

# Journal of the International Society for the History of Islamic Medicine (ISHIM)

April / October 2011-2012

All b. Sahl Rabban al-Tabart and His Works Holistic Approach of Riyazat (Exercise) in the prevention of Non Communicable Diseases with special reference to Al-Qanoon Fil Tib A Review Mobil USMAN AL ZAID

Ibn Miskaweih's Innovations in Medicine

Ayogul DEMIRHAN ERDEMIR. Abdul Nasser KAADAN

Al-Jaldaki 'S Views About What the Doctor Needs, in the Lights of the Science of the Balance Buthanna JALKHI, Osama DHABBEET, George ILIAS SHAQRA

Hammann an Excellent Way of Disease Prevention and Cure with Special Reference to Kulliate Nafeesi Mobil, USMAN, Shumim IRSHAD, A. HAKEEM, QZ AHMAD

Extra-Nuclear Genetics, Sex Chromosomes, Ser Determination and their Applications in Holy Qur'an and the Honorable Hadith (Sayings of Prophet Mohammad (PBUH))Bild AHMAD GHAREEB

Contribution of Unani Physicians in Child Health Care with Special Reference to Al Qannon Fil Tib Mohd, USMAN, Shamim IRSHAD, Wasi AKHTAR

Subconjunctival Hemorrhage in the Most Famous Eye Islamic Medical Books Abdul Nasser KAADAN, Mohammad Al HEREK

Oral Hygiene and Miswak: in the Light of Graeco-Islamic Medicine Ahsan ILAH, M. Sand A. KHAN, Q. Hasan LARI

A Review of Some Drugs Mentioned in the Texts of Islamic Scriptures (Holy Quran and Ahadith) Ashfaq AHMAD, Ala NARAYANA

Editing and Study Adviyat Harf al-Thal from Taqutim al-adwiyah al-mufrada Manuscript (Table of Simple Drugs) Written by Ibrāhim b. Abi Sa 'id b. Ibrāhim al-Magribi al-Alā'i (Lived in

Abdul Nasser KAADAN, Hesham ALAHMAD

A Study of a Persian Manuscript 'Ilajul Atfal' written by a Deccan Physician 'Syed Fazl Ali Shifai Khan' and its Translation into

Ashfaque AHMAD

Diagnosis of Miraje Jg - a Unique Tool for Treatment in Unani

Md. Nafis IQRAL, Anis A ANSARI, Khahd Z. KHAN

Graeco-Arabic Concept of Narfarsi (Eczema) Amijad ALJ, M. A. SIDDIQUE, Tanzeri AHMAD, Ahian ILAHI

The Tangiers School of Medicine and its Physicians: A Forgotten Initiative of Medical Education Reform in Morocco (1886-1904) Francisco lavier MARTINEZ-ANTONIO

Islamic Medicine and Future Western biomedicine: Potential Areas of Integration Arthur SANIOTIS

Procedure of Manuscript Study in Post Graduate Education of Unani Medicine: A Reappraisal Ashfaq AHMAD, Ala NARAYANA

The Developments on the Use of Misvaque in the Turkish History of Dentistry Aysogni DEMIRHAN ERDEMIR

Views of Ibn Sina (Avicenna) on Ifrant Haiz (Menorrhagia) Arshiya SULTANA, Khaleeq ur RAHMAN, Mazherunnisa BEGUM, Shafeeq ur RAHMAN

Genetic Recessiveness and Genetic Counseling and their Application in Islam

A Study of an Arabic Manuscript "Ain-Al-Hayat" Written on Geriatrics by Mohammad Ibn Yousuf Harvi and its Translation into English

The Curing Power of the Old Thermal Spring Mentioned in Murad Emri Efendi's "Bursa's Natural Thermal Springs Ibrahim Imran ÖZTAHTALL Galay DURMAZ

Hijamat (Cupping therapy) and Gynaecological Diseases: a Review Arshiya SULTANA, Khaleeq ur RAHMAN

The American Hospital in Gaziantep, The History of the Connected Medical School and Nursing School and Their Effects on Their Gillkinica YURUR

#### REVIEW

Hijamah (Cupping): A Graeco-Islamic Perspective Therapy M. Mantar ALAM, A. MANNAN, Misbahishdin SIDDIQUE, Absan ILAHI

The Relation between Times Progression to Human Health in the Arabic Islamic Heritage CHALHOUB Sami , OMRAN Taleb, ALI Rula

History of Hijamat Mohd NAYAB, Mohd ANWAR, A.M.K.SHERWANI

Meeting of the Executive Board of directors of ISHIM Tuesday 26/10/10 Istanbul / TURKEY

Scientific Events

# JOURNAL OF THE INTERNATIONAL SOCIETY FOR THE HISTORY OF ISLAMIC MEDICINE (JISHIM)

## **CHAIRMAN OF EDITORIAL BOARD**

Dr. Hajar A. HAJAR AL BINALI (Qatar)

#### **EDITORS IN CHIEF**

Dr. Ayşegiil DEMIRHAN ERDEMIR (Turkey)

Dr. Abdul Nasser KAADAN (Syria)

#### ASSOCIATE EDITORS

Dr. Oztan USMANBAŞ(Turkey)

Dr. Sharif KafAL-GHAZAL (England)

#### **EDITORIAL BOARD**

Dr. Mahdi MUHAQAK (Iran)

Dr. Husain NAGAMIA (USA)

Dr. Nil SARI (Turkey)

Dr. Faisal ALNASIR (Bahrain)

Dr. Mostafa SHEHATA (Egypt)

Dr. Rachel HAJAR (Qatar)

### INTERNATIONAL ADVISORY BOARD

Dr. Alain TOUWAIDE (Belgium) Dr. Taha AL-JASSER (Syria)

Dr. Ahmad KANAAN (KSA) Dr. Rolando NERI-VELA (Mexico)

Dr. David W. TSCHANZ (KSA) Dr. Zafar Afaq ANSARI (Malaysia)

Dr. Abed Ameen YAGAN (Syria) Dr. Husaini HAFIZ (Singapore)

Dr. Salim AYDÜZ (Turkey) Dr. Talat Masud YELBUZ (USA)

Dr. Keishi HASEBE (Japan) Dr. Mohamed RASH ED (Libya)

Dr. Mustafa Abdul RAHMAN (France) Dr. Nabil El TABBAKH (Egypt)

Dr. Bacheer AL-KATEB (Syria) Dr. Hakim Naimuddin ZUBAIRY (Pakistan)

Dr. Plinio PRIORESCHI (USA) Dr. Ahmad CHAUDHRY (England)

Hakim Syed Z. RAHMAN (India) Dr. Fraid HADDAD (USA)

Dr. Abdul Mohammed KAJBFZADEH (Iran) Dr. Ibrahim SYED (USA)

Dr. Nancy GALLAGHER (USA) Dr. Henry Amin AZAR (USA)

Dr. Riem HAWI (Germany) Dr. Gary FERNGREN (USA)

Dr. Esin KAHYA (Turkey) Dr. Ann NAM AL (Turkey)

Dr. Mamoun MO BAYED (England) Dr. Hanzade DOGAN (Turkey)

# JOURNAL OF THE INTERNATIONAL SOCIETY FOR THE HISTORY OF ISLAMIC MEDICINE (JISHIM)

Periods: Journal of ISHIM is published twice a year in April and October.

Address Changes: The publisher must be informed at least 15 days before the publication date.

All articles, figures, photos and tables in this journal can not be reproduced, stored or transmitted in any form or by any means without the prior written permission of the publisher. For scientific purposes (by expressing the reference), summarizing and quotations can be done.

The authors are responsible for their articles, figures and photos and the companies are responsible for their advertisements.

Printed at: Nobel Yayin Dagitim Tic. Ltd. §ti., ANKARA, TURKEY

e-mail: info@nobeltip.com

ISSN: 1303-667x

Printing Date: October 2013

This Journal is distributed for free.

JISHIM is indexed to History. Journal. De and IMEMR

JISHIM is a peered reviewed journal.

# JOURNAL OF ISHIM INSTRUCTIONS TO AUTHORS

- 1. Journal of the International Society for the History of Islamic Medicine (Journal of ISHIM), published twice-a-year, accepts material for publication as follows:
  - Original Articles: Papers reporting a research in the History of Islamic Medicine and Islamic Medical Ethics.
  - Letters to the Editor: Views on papers published in Journal of ISHIM, and other current topics and short reports of reader's own original findings. Letters should not exceed 400 words, 3 authors and 10 references.
- 2. Papers submitted to the journal are only accepted with the understanding that they are subjected to editorial revision and that they have not been or will not be submitted to any other journal. All authors are responsible for the scientific and ethical contents of their papers.
- 3. The journal's language is English.
- 4. The manuscript should be typewritten in an IBM compatible computer under Microsoft Word program, In addition to the form of the manuscript recorded into a disk/diskette, four copies of double spaced print-outs and figures and tables should be sent. The printed form should not be more than 12 pages.
- 5. The manuscript of a full paper should be arranged in the following order: Title page, abstract and key words, main text, acknowledgements, references, tables, figure legends and figures. All pages should be numbered consecutively.
- 6. TITLE PAGE: The title page should include a brief and descriptive title of the authors' names and academic degrees, hospital or academic affiliations, acknowledgements of grants and other support, and the name, address telephone/fax numbers and the e-mail address of the individual responsible for editorial correspondence.
- 7. ABSTRACTS and KEY WORDS: Each article should include brief English abstracts (not exceeding 200 words) stating the purpose(s) of the study, basic procedures, main findings, and the principle conclusions. Below the abstracts provide not more than 5 key words or short phrases.
- 8. MAIN TEXT: The main headings of the sections should be written in bold capital letters, and subheadings in bold italic lower case letters, except for initial letters.
- 9. REFERENCES should be numbered consecutively in the order in which they are first mentioned in the text and typed doublespaced. References used in the text should include the name of the first author followed by the other authors, title of the article, the year, the volume, the first and last page numbers. The names of the journals should be abbrevated according to the style used in the Index Medicus.
  - ARTICLES IN JOURNALS: Meutler B, Cerami C. Cachectin: More than a tumor necrosis factor. N Engl J Med 1987; 316:379-85. CHAPTERS IN BOOKS: Arieff Al. Neurological manifestations of uremia. In: Brenner BM, Rector FC, eds. The Kidney: Philadelphia: WB Saunders, 1986; 1731-56.
- 10. FIGURES and TABLES should be indentified by arabic numerals (in parenthesis). The dravings should be submitted in original drawings by ink. The photographs should be printed in good contrast and be submitted unmounted. The letters and signs on all figures should be large enough to be legible after reduction.
- 11. Authors whose papers accepted for publication in the journal are encouraged to become subscribers.
- 12. Manuscripts should be sent to the editors in chief:

Dr. Aysegul DEMIRHAN ERDEMIR President of the Turkish Society for Medical Ethics and Law P.K.166 Kadikoy-Istanbul-TURKEY Fax: 00-90-216-3523437 e-mail: aysegul.erdemir@yahoo.com

Dr. Abdul Nasser KAADAN
Head of History of Medicine Department, Institute for the History of Arabic Science,
Aleppo University, President of ISHIM
P.O.Box.7581
Aleppo-SYRIA
Fax:00-963-21-2248035
e-mail: ankaadan@gmail.com

# JOURNAL OF THE INTERNATIONAL SOCIETY FOR THE HISTORY OF ISLAMIC MEDICINE (JISHIM)

Vol.10-11 No.19-20-21-22 April / October 2011-2012

#### **CONTENTS**

1

#### **Editorial**

Aysegul DEMIRHAN ERDEMIR, Abdul Nasser KAADAN

#### RESEARCH

2

**'Alī b. Sahl Rabbān al-Tabarī and His Works** Salim AYDUZ

11

Holistic Approach of Riyazat (Exercise) in the prevention of Non Communicable Diseases with special reference to Al-Qanoon Fil Tib A Review Mohd. USMAN, M. ZAID

14

Ibn Miskaweih's Innovations in Medicine Amira AUMARI

21

Al-Jaldakī 'S Views About What the Doctor Needs, in the Lights of the Science of the Balance Buthaina JALKHI, Osama DHABBEET, George ILIAS SHAQRA

26

Hammam an Excellent Way of Disease Prevention and Cure with Special Reference to Kulliate Nafeesi Mohd. USMAN, Shamim IRSHAD, A. HAKEEM, QZ AHMAD

29

Extra-Nuclear Genetics, Sex Chromosomes, Sex Determination and their Applications in Holy Qur'an and the Honorable Hadith (Sayings of Prophet Mohammad (PBUH))

Bilal AHMAD GHAREEB

39

Contribution of Unani Physicians in Child Health Care with Special Reference to Al Qanoon Fil Tib Mohd. USMAN, Shamim IRSHAD, Wasi AKHTAR

42

Subconjunctival Hemorrhage in the Most Famous Eye Islamic Medical Books Abdul Nasser KAADAN, Mohammad Al HEREK

46

Oral Hygiene and Miswak: in the Light of Graeco-Islamic Medicine Ahsan ILAH, M. Saad A. KHAN, Q. Hasan LARI

50

A Review of Some Drugs Mentioned in the Texts of Islamic Scriptures (Holy Quran and Ahadith)
Ashfaq AHMAD, Ala NARAYANA

62

Editing and Study Adwiyat Harf al-Thal from Taqwīm al-adwiyah al-mufrada Manuscript (Table of Simple Drugs) Written by Ibrāhīm b. Abī Saʾīd b. Ibrāhīm al-Maġribī al-Alāʾī (Lived in 547H/1152 A.D)
Abdul Nasser KAADAN, Hesham ALAHMAD

68

A Study of a Persian Manuscript 'Ilajul Atfal' written by a Deccan Physician 'Syed Fazl Ali Shifai Khan' and its Translation into English Ashfaque AHMAD

72

Diagnosis of Mizaj تازم - a Unique Tool for Treatment in Unani Medicine

Md. Nafis IQBAL, Anis A ANSARI, Khalid Z. KHAN

76

Graeco-Arabic Concept of Narfarsi (Eczema)

Amjad ALI, M. A. SIDDIQUE, Tanzeel AHMAD, Ahsan ILAHI

80

The Tangiers School of Medicine and its Physicians: A Forgotten Initiative of Medical Education Reform in Morocco (1886-1904)

Francisco Javier MARTÍNEZ-ANTONIO

87

Islamic Medicine and Future Western biomedicine: Potential Areas of Integration

Arthur SANIOTIS

95

Procedure of Manuscript Study in Post Graduate Education of Unani Medicine: A Reappraisal Ashfaq AHMAD, Ala NARAYANA

102

The Developments on the Use of Misvaque in the Turkish History of Dentistry Aysegül DEMIRHAN ERDEMIR

105

Views of Ibn Sina (Avicenna) on Ifraat Haiz (Menorrhagia)

Arshiya SULTANA, Khaleeq ur RAHMAN, Mazherunnisa BEGUM, Shafeeq ur RAHMAN

110

Genetic Recessiveness and Genetic Counseling and their Application in Islam Bilal AHMAD GHAREEB

Dilai MINIMO GIMALLE

117

A Study of an Arabic Manuscript 'Ain-Al-Hayat' Written on Geriatrics by Mohammad Ibn Yousuf Harvi and its Translation into English

Ashfaque AHMAD

122

The Curing Power of the Old Thermal Spring Mentioned in Murad Emrî Efendi's "Bursa's Natural Thermal Springs"

İbrahim İmran ÖZTAHTALI, Gülay DURMAZ

127

Hijamat (Cupping therapy) and Gynaecological Diseases- a Review

Arshiya SULTANA, Khaleeq ur RAHMAN

136

The American Hospital in Gaziantep, The History of the Connected Medical School and Nursing School and Their Effects on Their Environment Gülkızılca YÜRÜR

#### **REVIEW**

142

Hijamah (Cupping): A Graeco-Islamic Perspective Therapy

M. Manzar ALAM, A. MANNAN, Misbahuddin SIDDIQUE, Ahsan ILAHI

149

The Relation between Times Progression to Human Health in the Arabic Islamic Heritage CHALHOUB Sami, OMRAN Taleb, ALI Rula

153

**History of Hijamat** Mohd NAYAB, Mohd ANWAR, A.M.K.SHERWANI

## **AGENDA**

158

159

**Scientific Events** 

#### **EDITORIAL**

It is our pleasure to publish April/October 2011-2012 Issues of the Journal of International Society for the History of Islamic Medicine (Journal of ISHIM). We know that the Journal of ISHIM is a scientific journal devoted to the History of Islamic Medicine and Ethics research and scholarship. Also, this issue like the earlier ones represents important studies in the History of Islamic Medicine and Medical Ethics which activate thinking and raise certain questions. So, it also tries to provide solutions to thorny and sensitive problems and the ensuing understanding helps in enlarging one's perception and intellectual horizon. The views of papers are always those of the authors, and it is important in a field like bioethics which encourages interaction and dialogue over scientific topics.

Journal of ISHIM is a leading international journal that reflects the whole field of history of Islamic Medicine. The journal seeks to promote historical reflection and conduct in scientific research. It features original, full length articles on the history of medicine, as well as brief reports, responses, editorials, and other relevant material. To ensure international relevance JISHIM has an Editorial Advisory Board from all around the world.

This issue contains some important scientific articles, in which, we can see valuable original studies on History of Islamic Medicine and Medical Ethics. These articles are from famous scientists of many countries of the world. So, this journal helps to the development of researches on the History of Islamic Medicine and Medical Ethics. Papers of this issue are seen as two types: Research and Review. After 27 papers, ISHIM news of some scientific meetings are present.

Wishing April/October 2011-2012 Issues of the Journal of ISHIM, to be beneficial to all readers and colleagues.

**Editors in Chief** 

Dr. Aysegul Demirhan Erdemir Dr. Abdul Nasser Kaadan

# 'Alī b. Sahl Rabbān al-Tabarī and His Works

# Salim AYDUZ\*

\* Associate Professor at Fatih University, Istanbul and Senior Researcher at the Foundation for Science, Technology and Civilisation (FSTC), UK.

# -Summary

As a physician, scientist and philosopher, 'Alī b. Sahl Rabbān al-\Babarī was the son of Sahl Sahl Rabbān al-\Babarī. 'Ali was born in the educated and intellectual Christian family. He wrote many books on philosophy, medicine and religious matters. Particularly, his Firdaws al-\Bikma is the first ever written medical encyclopaedia which incorporates all the branches of the medical sciences. This article demonstrates how important 'Alī b. Sahl al-\Babarī's contribution was significant in Muslim heritage in terms of philosophical, religious and medicinal works. A rich bibliography backs the arguments of the articles and provides a solid basis for further reading.

Key Words: 'Alī b. Sahl Rabbān al-Tabarī Author of Firdaws al-Hikma (Paradise of Wisdom), Indian Medicine, Greco Roman Medicine, Sahl ibn Bishr, Ptolemy, Almagest, Hippocrates, Galen, Dioscorides, Democritus, Aristotle, Yuhanna b. Masawayh, Hunayn b. Ishaq.

#### Illustrations

- Fig. 1: The cover page of al-Tabari's book Firdausu'l-Hikmat with Arabic letters, published in Berlin in 1928 by M. Z. Siddqi.
- Fig 2: The cover page of al-Tabari's book Firdausu'l-Hikmat with Latin letters, published in Berlin in 1928 by M. Z. Siddqi.
- Fig. 3: The cover page of *Religion and Empire* (printed in 1922) of al-Tabari, ed. By. A. Mingana.
- Fig. 4: The cover page of the book *Al-Rad 'ala al-Nasara* by al-Tabari edited by Khalifa and Kutsch.

# Table of contents

- 1. Introduction
- 2. Biography
- 3. Al-Tabari's Works
- 4. Firdaws al-hikma, the first encyclopaedia of medicine
- 5. Bibliography

#### 1. Introduction

Abū'l-□asan 'Ali ibn Sahl Rabbān (or Raban) al-□abarī, son of Sahl Rabbān al-□abarī is a notable 9th-century Muslim physician, psychologist and one of the first scholars

who studied the comparative history of religions. He also produced one of the first encyclopaedic works on medicine. He lived more than seventy years and met with important figures such as Muslim Caliphs, governors and eminent scholars. He is one of the most controversial scholars due to his family's religious background and the books he composed on the religious matters. In this study, the works of al-\(\sigma\) about his life and works.

## 2. Biography

'Alī b. Sahl Rabbān al-□abarī was born in an intellectual Syriac Christian family in Marw in the region of Khurāsān (near present-day Tehran). We ignore the dates of his birth and death. His father, Sahl Rabbān al-□abarī (d. c. 845-850), was a highly placed state official; he was an educated and respected member of the Christian Syriac community. His Uncle Abū Zakkār Yahyā b. al-Nu'man was also a distinguished scholar and the leader of the society of the time.

Professionally, Ali's father Sahl was a successful scholar. He had command over the art of calligraphy too. Besides, he had a deep insight into the disciplines of astronomy, philosophy, mathematics and literature. He was also the first translator of Ptolemy's *Almagest* into Arabic (c. 800)<sup>1</sup>. Some

1 Sarton, George, *Introduction to the History of Science*, vol. 1, Baltimore, 1927, pp. 565.

complicated parts of the book came to be resolved by way his intellectual expertise, translators preceding him had failed to solve. He wrote a scholarly commentary on the book, expounding some of the finer points that were not understood by previous translators.

Sahl received the title of Rabbān because of his vast learning and knowledge of medicine and philosophy. Since the title "Rabbān (rabbi)" was given to the Jewish religious leaders, most of the historians thought that this family was a Jewish origin. Additionally, given the different writings of the title, most of the people discommended about him. For instance, one of the oldest books of Islamic history, The History of □abarī of al- □abarī² (d. 922), while giving his name and family names as Ali b. Rabbān al-Nasrānī, Mas'ūdī mentions him as "Ali b. Zayd". For in Ibn al-Nadīm, he is called "Ali b. Sahl b. Rabbal"3, whilst Yāqūt writes about him as "Ali b. Zayn"<sup>4</sup>, and Ibn al-Qiftī as "Ali b. Rabbān"<sup>5</sup>. The erroneous knowledge about his Jewish origin most probably goes back to what Ibn al-Qiftī said about him. He wrote that "Rabbān, as a Jewish physician from Tabaristān, was very good on mathematics, astronomy, and Jewish religious law and he translated the philosophical texts from one language to the other. His son Ali was a famous physician, who went to Iraq and settled down in Samarra. The words al-Rabbān, al-Rabin and al-Rāab are names given to those who are the eminent Jewish theologians"6.

On the other hand, Ali b. Rabbān very clearly described himself as a Christian in his book *Kitāb al-Dīn wa al-Dawla*. In *Firdaws al-*□*ikma*, he also explains why his father got the title *Rabbān* and the meaning of it: "My father was one of scribes of Marw, noble, intelligent, kind, very good on the books of medicine and the philosophy. The medicine, as his family field has the priority. The aim of this was the satisfaction spiritually and religiously, not the boasting and to get benefit from it. This is why he got the title *Rabbān*. The word Rabbān that implies "our leader, our senior person and our teacher". In his other book *Al-Radd 'alā al-Nā* 

 $\Box$   $\bar{a}r\bar{a}$  he says that he used to live as a Christian until his age was seventy when converted to Islam. In spite of the fact that some scholars mentions him as a Jewish physician who wrote in Arabic, and some of them just a Jewish scholar, when his known treatises were published, all these claims became academically invalid.

One has to say that the dates given about his birthday and death in some modern studies are also erroneous. According to Brockelmann, for example, he was born in 192 H (808 CE), and according to Meyerhof in 193 H (809 CE). In a statement given in his *Firdaws al*-□*ikma*, it was understood that he was born earlier. In this statement, he says that "when I was praying maghrib with my dad, I saw a huge fire in the sky as a column shape. Just after this event, the ruler got into trouble and lost some of his territories". Sources such as Ibn Al-Athīr and Ibn Kathīr say that this event occurred during the reign of Caliph Mahdī and that the relevant event occurred in 167 H (783-84 CE) to the ruler of Tabaristān Wandad Khurmuz. Evidently, Ali b. Rabbān was of a certain age so that he can remember the event. Therefore, most probably he was born around 778-9 CE.

'Alī b. Sahl Rabbān received his preliminary education from his father Sahl in medical and natural sciences, calligraphy, mathematics, philosophy and literature. Besides giving him a good education, his father taught him religion and philosophy. As one can understand through his works, apart from Arabic, Persian and Syriac, he had also mastered Hebrew and Greek languages to a high degree of proficiency. For example, he translated his own book written in Arabic Firdaws al-□ikma into Syriac language.

When he was ten years old, he was taken to Tabaristān (henceforth al-□abarī) by his father and he spent his early youth in Tabaristān. The intellectual and pleasant atmosphere which enabled him to devote his time to the study of a range of subjects including philosophy, medicine and religious, as well as various aspects of natural sciences

After he completed his education in Tabaristān, he moved to Iraq in 813 when he was thirty years old. Since his residence in Tabaristān, he became known as al-□ abarī. When Māzyār b. Qārin appointed as a governor of Tabaristān in 825, he back to Tabaristān and went Māzyār's service as a scriber. During this time, he started to compose his *Firdaws al-□ikma* there but he finalised in Samarra in 850.

His patron Māzyār revolted against the ruler in 839, but he was captured and executed. Upon the Māzyār's unsuccessful revolt against the caliph and execution, he went to Rayy and back to his own job as a physician. But after a while, he went again Iraq and settled down in Samarra.

<sup>2</sup> Ibn Jarīr al-Tabāri, *Tārih al-umam wa al-muluk*, ed. M. Abu al-Fadl Ibrahim, Dar al-Savaydan, Beirut, IX, 352.

<sup>3</sup> Ibn al-Nadīm, *Kitāb al-Fihrist* (completed 376/987), ed. Rizā Tajaddud, Tahran 1971, pp. 296, 354.

<sup>4</sup> Yāqût al-Hamawī, *Mu'jam al-'Udabā*, ed. Ahmad Farid Rifai, Cairo, 1936-38, VI, 429.

<sup>5</sup> Jamāl al-Dīn al-Qiftī (d. 1248), *Tārīkh al-hukamā*, ed. Julius Lippert, Leipzig, Dietrich, 1903, pp. 31, 167, 187.

<sup>6</sup> Zahīr al- Dīn 'Alī Baythaqī, *Tārīkh hukamā al-Islām*, Muhammad Kurd 'Alī edition (Damascus, 1946), 22–23; D. Thomas, "al-□abarī," in *The Encyclopaedia of Islam, New Edition*, Leiden: E. J. Brill, 2000, X, 17-18.

<sup>7</sup> Sami. K. Hamarneh, *Health Sciences in Early Islam*, ed. Munawar A. Anees, Texas: Zahra Publications, 1983, II, 353-358.

Having been highly recommended to the caliph as a man of wisdom and intellectual and administrative ability, he was summoned by the 'Abbasid Caliph al-Mu'tasim (833–842) to Baghdad to serve at the court. Ali became in short time one of the close friend of Caliph, and became his *diwān* scribe. He continued this job until Caliph's death in 842 and upon his death, he moved again to Samarra during the reign of Caliph al-Wathiq (842-847).

He back to Baghdad and continued to the court service again as a private physician and courtier under the new Caliph al-Mutawakkil (847-861). It was under his reign; however, that al-□abarī's position was promoted to that of companion to the caliph and gained his true fame during his reign. Caliph al-Mutawakkil urged and encouraged him to embrace Islam and confess his faith openly. Hence he converted to Islam around 849-850, and was given a title as "Mawlā amīr al-mu'minīn" by caliph. He praises the Caliph due to his conduce to convert at the end of his book Kitāb al-Dīn wa al-Dawla. When he converted to Islam, his cultured and highly respected uncle, Abū Zakkār Yahya b. al-Nu'man who tried repeatedly, but in vain, to persuade at-□abarī to renounce his new faith and return to Christianity.

The date of al-□abarī's death is not cited by the sources. However, as he converted to Islam when he was seventy years old, during the reign of Caliph al-Mutawakkil, and that he composed few books after that time, it can be said that he passed away after 864 in Baghdad or Samarra.

### 3. Al-Tabari's Works

Although few of them arrived today, Al-Tabari left twelve books. Most of them were on medicine. Besides medical science, he was also a master of philosophy, mathematics and astronomy.

- **3.1.** Firdaws al-□ikma (Paradise of Wisdom) (Arabic). (British Library Or. Arund. 41). It is also known as al-Kunnash al-hadrā was a system of medicine. It was completed around 850, the third year of the reign of Al-Mutawakkil, most probably before the author converted to Islam. We will analyze the book below in section 4.
- **3.2.** *Al-Radd 'alā al-Nā* $\square$ *ārā* (Refutation of Christians), known also as *al-Radd 'alā a* $\square$ *nāf al-Nā* $\square$ *ārā* and as *al-Na* $\square$ *āyikh*). (Arabic) (Suleymaniye Library, Sehid Ali Pasa, MS 1628). In the prologue of the book, the author says that he was born and used to live as a Christian and converted to Islam when he was seventy. It was written between 850 and 855. After that, he explains why he composed this book saying that his only aim to gain the Allah's consent and to warn the Christians. Due to his Christian roots, and as a

theologian on the Christianity, who can compare al-Qur'an and other divine books, hence his book has been accepted as a most successful book from the other refusal books on the Christianity. This book was divided into five chapters.

Sāfī b. Assāl, a Copt wrote two refutations, titled *al-Sahā'ih fī javābi al-Nasāikh* and *Nahj al-sabīl fī tahjīli mu-harrif al-Injīl* (published in Cairo in 1926-1927 as a one volume.). Although there is no citation, the first one was the refutation written on the book of al-Tabārī when we compare it with al-□abarī's work. *Al-Radd 'alā al-Nā□ārā* was edited and published by I. A. Caliph and W. Kutsch. Khalil Samir, however, compared this book with Ibn Assal's Refutation in an article and found that the half of the book is missing. Khalil Samir wrote an article comparing the first book with al-□abarī's book and realized that the most part of al-□abarī's book is missing. He offers that using the Ibn Assāl's treatise, one can complete the missing parts of the book.

3.3. Kitāb al-Dīn wa al-Dawla (The Religion and the State/ Empire) (Arabic) (John Ryland Library, MS 6131). Another book of at-□abarī, which deserves as much attention, and consideration, which is Al-Tabari's best-known treatise. Al-□abarī composed this treatise after converted to Islam around 855, to authenticate and testify that Islam is the right religion, Qur'an is the book of Allah and Prophet Muhammad is the last messenger. Since al-Mutawakkil encouraged him to compose this book, At-□abarī dedicated this book, as he did with the Firdaws, to caliph. In this book, at-□abarī praised the Prophet of Islam and the true message he brought from Allah. Muhammad, he affirmed, was mentioned very clearly by the ancient prophets divine book (the Old Testament and the New Testament (the Bible), 'However, their statements were concealed and wrongly interpreted.

In terms of the content and the subjects, this book is superior to his *al-Radd ʻalā al-Nā*□*ārā*. Ādil Nuwayhiz edited and published the book with explanations. This book divided into a prologue, ten chapters and an epilogue. Since this book sheds considerable light on the life, religious beliefs, and philosophy of at-□abarī, it seems of interest to the history of the ninth-century religious and philosophical thought in Islam, particularly in Iraq. This book of al-□abarī was not widely circulated and its contents seem to have been overlooked by the Muslim scholars and intellectuals. Tabarī's polemics in this treatise shed considerable light on his life, beliefs, and philosophy, and reflect on religio-philosophical thought in ninth-century Islam

**3.4.** *Htfz al-sihhah* (On the Preservation of Health). It is a manuscript attributed to Tabarī, on the preservation of

health. This treatise is available in manuscript-form in the Library of Oxford University (Bodleian Library, Oxford, catalogue 1:578).

3. 5. Kitāb al-Lu'lu'a. It is a treatise on medicine. (Suleymaniye Library, Ayasofya MS 3724, ff. 238b-248a).

In addition to the above books, there some more books composed by Ali b. Rabbān, but none of them are extant today. Here is the list of these books:

- **3. 6.** *Kitāb Manāfi' al-at'ima wa al-ashriba wa al-'aqākīr*, (a work on the proper use of food, drink, and medicines.)
- 3. 7. Kitāb al-ādāb wa al-Amsāl wa al-Ādāb 'alā mazāhib al-Fars wa al-Rūm wa al-Arab,
- 3. 8. Nawādiru ahlu al-sharqiya wa nawādiru awsat alnās wa nawādir al-sufla wa al-du'a (Translation of previous book).
- 3. 9. Kitābu Irfāq aI-hayāt,
- 3. 10. Kitāb fī al-rukā, (Book of Magic or Amulets)
- 3. 11. Kitāb al-hajāma, (Treatise on Cupping)
- **3. 12.** Kitāb fī tartīb al-'Agdhiyah ("Treatise on the Preparation of Food")
- 3. 13. Tuhfat al-Mulūk ("The Kings' Present").
- 3. 14. The Translation of Firdaws al-Hiqma in Syriac.
- 3. 15. Kitāb al-īzāh min al-saman wa al-huzal wa tahayyuj al-bāh wa ibtāluhu.

# 4. Firdaws al-hikma, the first encyclopaedia of medicine

Al-Tabari started this book almost two decades earlier after reading the available medical texts, which he found, confined to one subject each. The main cause behind his exaltation lies in this world-renowned treatise. This is the first ever-Medical encyclopaedia, which incorporates all the then available branches of medical science in its folds. The virtue of at-□abarī's book was the abstraction of essential information from these Syriac texts, as well as from Greek and Indian compendiums, and compiling all the information and abstracts into a manageable volume, which concisely embraced the whole field of medical knowledge. It is particularly known for its extensive treatment of anatomy. His work contains not only chapters on general cosmological principles and all the branches of medicine, but also a special section devoted to Indian medicine (In his quotations and discussions of Indian medicine, he refers to Indian physicians such as Susruta, Charaka, Nidana and Ashtangahradaya etc.). He relied on the Hippocratic corpus and the writings of Hippocrates, Galen, Dioscorides, Pythagoras, Democritus, Aristotle, Theophrastus and Ptolemy. He also made reference to the outstanding contributions of two of his contemporary colleagues Yuhanna b. Masawayh (d. 857), the caliph's own physician, and Hunayn b. Ishaq (d. 873). At-□abarī, moreover, emphasized the strong ties between psychology and medicine and also emphasized psychotherapy and urged the physician to be smart, witty, and able to inspire and encourage his patient to feel better.

As a medical text for students of medicine and practitioners, *Firdaws* is one of the most important sources for the early Islamic medicine towards the end of the translation period. Al-Tabarī spent very long time on this work which he started to compose when he was in Marw, and completed in Samarra. However, he wrote it in Arabic but he simultaneously translated it into Syriac language.

There are seven main chapters (Naw'  $\mathfrak{L}$ ), 30 sections (makala) and 365 parts ( $b\bar{a}b$ ). It contains much information belonging to Indian, Persian, Greek and Arabic medicine. It deals with paediatrics and child development in depth, as well as psychology and psychotherapy. Unlike earlier physicians, however, al- $\Box$ abar $\bar{1}$  emphasized strong ties between psychology and medicine, and the need of psychotherapy and counselling in the therapeutic treatment of patients.

At-□abarī also devoted several chapters in *Firdaws* to discussions on embryology, gynaecology, and obstetrics – being all branches of the healing art. Some sections were also devoted to plants and their medical benefits, which is the very new in the Arabic medicine. The *Firdaws al-□ikma* is noteworthy from this point of view as are several treaties of Hunayn ibn Ishāq and during the following century Ibn Juljul and 'Ali ibn 'Abbās al-Majūsī marking the transition between the translation phase and the phase of originality of Islamic medicine started by Al Rāzī,

As a medical encyclopaedia, it quickly became a model for later physicians including al-Majūsī, then followed by original contributions from Abū Bakr al-Rāzī (H. 250-312/AD 865-925), Ibn Sīnā and al-Bīrūnī that influenced Eastern and Western medical circles for several centuries. From the very writings of ar-Razi's it is obvious that he benefitted from the works of al-□abarī and quoted them repeatedly. Although some scholars claimed that al-Rāzī was educated by al-Tabarī, the fact that the physician al-Rāzī did not study under at-□abarī, since the latter had already been dead by the time of al-Rāzī.

Although some scholars including Ibn al-Nadīm and Ibn Al-Qiftī claimed that he has another work named al-*Kunnāsh al-Khudrā*, it is the other title of the *Firdaws al- ikma*. Thus, in the beginning of the work he says that "the name of the *al-Kunnāsh* is *Firdaws al- ikma*, and its nick-

name is *Bahr al-manafī wa shams al-ʿādāb*". It is clear that he has no other work named *al-Kunnāsh*.

Following are the details of its all seven naw' (part):

- 1. **Naw' one**: *Kulliyat-i Tibb*. This volume discusses contemporary knowledge of medical science. In that era, these principles formed the basis of medical science. It is the introduction to the encyclopaedia and contains some philosophical descriptions as well.
- 2. Naw' two: Elucidation of the organs of the human body, rules for keeping good health and comprehensive account of certain muscular diseases. Contains five *maqalas* and information about the care of the health (preservation of health).
- 3. **Naw' three**: Contains one *maqala*. Discussion and description of diet for good health and prevention of diseases.
- 4. Naw' four: Consultation (discussion) of all human diseases. In addition to information derived from ancient medicine, in this chapter he also added his own observations and interpretations. It is the largest and most significant volume, nearly half the size of the whole book, and comprises twelve sections (maqalas):
  - a. General causes relating to eruption of diseases.
  - b. Diseases of the head and the brain.
  - c. Diseases relating to the eye, nose, ear, mouth and the teeth.
  - d. Muscular diseases (paralysis and spasm).
  - e. Diseases of the regions of the chest, throat and the lungs.
  - f. Diseases of the abdomen.
  - g. Diseases of the liver.
  - h. Diseases of gallbladder and spleen
  - i. Intestinal diseases.
  - j. Different kinds of fever.
  - k. Miscellaneous diseases-Brief explanation of organs of the body.
  - l. Examination of pulse and urine.
- 5. **Naw' five**: Description of flavour, taste and colour and also relations between foods and the body.
- 6. **Naw' six**: descriptions on herbal medicines, drugs and poisons. Comprises six *maqalas*.
- Naw' seven: Deals with miscellaneous topics. Discusses climate and astronomy. Also contains a brief mention of Indian medicine. Comprises four sections

Ethical advices of Al-□abarī in this book take very significant place. He insisted that the conduct of practitioners should be as high as their calling. Those aspiring to practising health professions, he contended, should acquire four virtues essential in their everyday activity: gentleness, contentment, pity, and up righteousness. In serving his patient, the physician's primary objective should be helping the sick rather than seeking monetary gain.

Muhammad Zubair al-Siddiqī compared and edited the original manuscripts and published it in 1928, in Berlin under the *Firdaws al-□ikma fī al-tibb*. Prior to this publication, only five of his manuscripts were to be found scattered in libraries all over the world. In his prologue, he has provided extremely useful information regarding the book and the author. Wherever necessary, explanatory notes have been added to facilitate publication of this work on modern publishing standards. Fuat Sezgin republished this book with and introduction (Frankfurt am Main: Institut für Geschichte der Arabisch-Islamischen Wissenschaften, 1996, Islamic Medicine; 29).

# 5. Bibliography

Adang, Camilla, Muslim Writers on Judaism and the Hebrew Bible: From Ibn Rabbān to Ibn Hazm, Leiden: 1996, pp. 23-30.

Ali b. Husayin al-Mas'ūdī, *Murūj al-zahab wa ma'ādīn al-Jawhar*. Ed. M. Muhyiddin Abdulhamīd, Kahire 1948, Beirut 1964-5, IV. 239.

Ali b. Muhammad b. al-Athīr, *al-Kāmil fi al-Tārīkh*, ed.C. J. Tornberg, Leiden 1851, 76, VI, pp. 75- 76, 191-192.

Ali b. Rabbān al-Tabarī, *al-Dīn wa al-dawla*, ed. Ādil Nuwayhiz, Beyrut 1973, pp. 35, 36, 98, 210.

\_\_\_\_\_, *Ar-Radd ʿalā-n-Nā□ārā de ʿAli at-□abarī*, ed. I. A. Khalifa - W. Kutsch, Beyrouth: Imprimerie Catholique, 1959.

\_\_\_\_\_, *Firdaws al-*□*ikma fī al-tibb*, ed. by M. Z. Al-Siddiqī, Gibb Memorial, Berlin: Matba' Āftāb, 1928, pp. 1-2, 8, 518, 519.

\_\_\_\_\_Kitāb al-Dīn wa al-Dawlah: fī ithbāt nubūwat Muhammad, The book of Religion and empire; a semi-official defence and exposition of Islam written by order at the courte and with the assistance of the Caliph Mutawakkil (A. D. 847-61) by Ali □abarī: Arabic text. Ed. From an apparently unique ms. In the John Rylands Library, Manchester. Ed. by A. Mingana, with English translation and commentary, Cairo, al-Muqtataf, and Manchester: University Press; New York: Longmans, Green, Longman, 1922-1923, pp. 5-8, 20-21, and 143-144.

Arnaldez, R., Le Paradis de la sagesse du medecin 'Ali b. Rabbān al-□abarī," *Documenti e studi sulla tradizione filosofica medievale*, 8 (1997), pp. 389-402.

Aydin, Fuat, "Ali b. Rabbān et-Taberī Hayatı ve Eserleri", *Sakarya Üniversitesi, İlahiyat Fakültesi Dergisi*, I (1996), pp. 303-331.

""Ali b. Rabbān et-Taberî'nin Kitābu'd-Dîn ve'd-Devle Adlı Eseri ve İsbāt-ı Nübüvve Geleneğindeki Yeri," *Usul*, 6 (2006), 27-56.

Aydin, Fuat, *Ali b. Rabbān et-Taberî ve Eseri er-Red ale'n-Nasārā*, master dissertation, Marmara University, İstanbul, 1994.

Bagdatli İsmail Pasha, *Hadiyyat al-ʾārifīn*, *Asma al-muallifīn wa asār al-musannifīn*, trans. Kilisli Rifat Bilge; ed. İbnülemin Mahmūd Kemal İnal, Avni Aktuç, Ankara: Milli Eğitim Bakanlığı, 1955, I, 669.

Belguedj, Moh. Salah., "L'embryologie chez le medecin Ali Rabbān al-□abarī et dans le commentaire coranique de Fahr al-Din al-Razi," *Actas V. Cong. Int. Filos. Med.* I, 1979, pp. 551-561.

Bouyges, S. J. Von Maurice, "Nos informations sur 'Aliy ibn Rabbān at-Tabary," *Mélanqes de la Faculté Orientale*, 28 (1949-50), pp. 67-114.

\_\_\_\_\_"Aliy Ibn Rabbān at-Tabariy", *Der Islam*, XXII (1935). pp. 120-121.

Brockelmann, Carl, Geschichte der Arabischen litterature, Leiden: E. J. Brill, 1943, I, 231, 265, 1898; supp. I (1937), pp. 414–415.

Browne, Edward G., *Arabian Medicine*, Cambridge: 1921, pp. 37-44.

Christian-Muslim Relations: A Bibliographical History Volume 1 (600-900), ed. David Thomas and Barbara Roggema, Leiden: E. J. Brill, 2009.

Elgood, Cyril, A Medical History of Persia and the Eastern Caliphate: From the Earliest Times until the Year A.D. 1932, Cambridge: Cambridge University Press; Reissue edition, 2010, p. 372.

Faddegon, J. M., "Notice critique sur le Firdausu'l-□ ikmat or Paradise of wisdom de 'Ali b. Rabbān al-□abarī", edited by M. Z. Siddiqi," *Journal Asiatique*, 218 (1931), pp. 327-352.

Flügel, G. L., Zeitschrift der Deutschen Morgenländischen Gesellschaft, Leipzig/Wiesbaden, 1846, XIII, 559.

Friedman, R, "The story of scabies. IV. At-□abarī: discoverer of the acarus scabiei," *Medical Life*, 45 (1938), pp. 163-76

Gilliot, Claude, "Textes Arabes Anciens Édites en Égypte au Cours des Années 2004-2006," Mélanges Institut

Dominicain des Études Orientales, XXVIII (2010), Cairo, pp. 295-300.

Hamarneh, Sami Khalaf; *Index of Manuscripts on Medicine and Pharmacy in the Zahiriyyah Library*, Damascus: 1969, pp. 77–82.

——"Al-□abarī", in *Encyclopedia of the History of Science, Technology and Medicine in Non-Western Cultures,* Ed. Helaine Selin, London; Dordrecht: Kluwer Academic, 1997, p. 930.

\_\_\_\_\_Health Sciences in Early Islam, ed. Munawar A. Anees, Texas: Zahra Publications, 1983, II, 353-358.

\_\_\_\_\_"Al-T□abarī, Abu'L-H□asan 'Alī Ibn Sahl Rabbān," in *Complete Dictionary of Scientific Biography*, 2008. *Encyclopedia.com. captured on* 25 Sep. 2011

\_\_\_\_\_"Contributions of 'Ali at-□abarī to ninth-Century Arabic Culture," *Folia Orientalla*, 12 (1970), 91-101.

Haque, Amber, "Psychology from Islamic Perspective: Contributions of Early Muslim Scholars and Challenges to Contemporary Muslim Psychologists", *Journal of Religion and Health*, 43 (4), 2004, pp. 357–377.

Ibn 'Abū Usaybi'a, *'Uyūn al-Anbā fī tabaqāt al-atibbā*, ed. Nizār Riza, Beyrut 1965, p, , 414.

Ibn Jarīr al-Tabāri, *Tārih al-umam wa al-muluk*, ed. M. Abu al-Fadl Ibrahim, Dar al-Savaydan, Beirut, IX, 352.

Ibn al-Nadīm, *Kitāb al-Fihrist* (completed 376/987), ed. Rizā Tajaddud, Tahran 1971, pp. 296, 354.

Ibn Isfandiyār, *Tārīkh-i Tabaristān*, ed. and translation by E. G. Browne, Leiden 1905, pp. 130-131.

Ibn Kathīr, al-Bidāya wa al-Nihāya, Cairo 1932, I, 149.

Ibn Khallikan, *Vafayāt al-'a'yān wa anbā u abnā al*zamān, ed. Ihsan Abbas, Beirut 1968, IV, 245.

Jamāl al-Dīn al-Qiftī (d. 1248), *Tārīkh al-hukamā*, ed. Julius Lippert, Leipzig, Dietrich, 1903, pp. 31, 167, 187.

Kahhala, O. R. Mujam al-mu'allifin, Tarajim al-musannifin fi al-kutub al-Arabiyya. Beirut: Maktabak al-muthanna, VII, 106.

Kaya, Mahmut, "Firdevsü'l-Hikme", İslam Ansiklopedisi, İstanbul: Türkiye Diyanet Vakfı, 1996, XIII, 131-132.

Kemal Samerrai, *Muhtasaru Tārīkh al-tıbb al-Arabi*, Bağdad: Dārü'l-Hürriyye, 1984, I, pp. 467-475.

Khalifa, I. A., - W. Kutsch, "Ar-Radd , ala-n-Nasārā de 'Ali at-□abarī," *Mélanges de l'Université Saint Joseph*, 36 (1959), pp. 113-148.

Leclerc, Lucien, *Histoire de la Médecine Arabe*, Paris, 1876, I, 292-293.

Margoliouth, D. S., "On the book of Religion and Empire by 'Ali b. Rabbān al-Tābari," *Proceedings of the British Acad*emy, 16 (1930), p. 164-182.

Marra, Ornella, "La flebotomia nel *Firdaws al-□ikma* di 'Ali ibn Rabbān al-□abarī", in *Studi arabo-islamici in onore di Roberto Rubinacci nel suo settantesimo compleanno* 2 volumi, Napoli, 1985, pp. 398-428.

Matvievskaya G. P., and B. A. Rozenfeld, *Matematiki i astronomy musul'manskogo srednevekov'ya i ikh trudy* (VIII-XVII vv.), Moscow, 1983, II, pp. 60-61.

Meyerhof, Max, "Ali at-□abarī's 'Paradise of Wisdom,' One of the Oldest Arabic Compendiums of Medicine," *Isis*, 16 (1931), pp. 6-54.

\_\_\_\_\_"Alī ibn Rabbān at-Tabarī, ein persischer Arzt des 9. Jahrhunderts n. Chr.," Zeitschrift der Deutschen Morgenländischen Gesellschaft, 85 (1931), pp. 38-68.

——"Ali Ibn Rabbān at-□abarī," *Zeitschr. d. Deutschen Morgenland. Gesellschaft*, 10 (1931), pp. 38-68.

"On the Transmission of Greek and Indian Science to the Arabs," *Islamic Culture*, 11 (1937) pp. 17-27.

Mingana, A., "Remarks on □abarī's Semi-Official Defence of Islam", *Bulletin of the John Rylands Library*, IX/1 (1925), pp. 236-240.

Muhammad ash-Shahrazuri (d. 647/1250), *Tawarikh al-Hukama*, ms. no. 990 in Raghib Pasha Library of Istanbul fol. 214B-215A

Muhammad b. Jarīr al-□abarī, *Tārīkh al-rusul wa al-mulūk*, ed. M. J. de Goeje, Leiden 1879-1901, II, 1276;

Muhammed Ferid b. Abdirrezzak b. Muhammed Muhammed Kürd Ali, *Kunūz al-ajdād*, Damascus: Dār al-Fikr, 1984, pp. 70-71.

\_\_\_\_\_"Kunūz al-ajdad", Macallat Majma' al-'iIm al-Arabi, XXII/7-8 (1947), pp. 304, 306.

Muhammed Kamil Hüseyin, *al-Mujaz fī Tārīkh al-tibb* wa al-saydaliyya 'ind al-Arab, al-Munazzamat al-Arabiyya, pp. 392-394.

Nasr, Seyyed Hossein, *Islamic science an illustrated study*, World Islam Festival Publication, 1976, pp. 56, 69, 176, 187.

"Life Sciences, Alchemy and Medicine", *The Cambridge History of Iran*, ed. Richard Nelson Frye, Cambridge: Cambridge University, 1975, IV, 416.

Newman, N. A., "Ali □abarī's "Book of Religion and Empire", in *The early Christian-Muslim dialogue : a collection of documents from the first three Islamic centuries*, 632-900 A.D., translations with commentary, Hatfield, Pa.: Interdisciplinary Biblical Research Institute, 1993, pp. 547-584.

R., Mo., "Ali ibn Sahl ibn Rabbān al-□abarī", *Encyclopaedia Judaica*, ed. Cecil Ruth, Jerusalem: Keter Publishing House, II, 632.

Reddy, D. V. Subba, "Indian Medicine in Firdausu'l-□ ikmat of Ali Raban-al-□abarī," *Bulletin of the Departmen of History of Medicine*, I (1963), pp. 26-49.

Rihab, Mohammad, "Der Arabische Arzt at-□abarī, Übersetzung einzelner Abschnitte aus seinen Hiporatischen Behandlungen, von Mohamed Rihab," *Archiv für Geschichte der Medizin*, 19 (1927), pp. 123-168.

Rosenfeld, B. A. and E. Ihsanoglu (2003). *Mathematicians, Astronomers, and Other Scholars of Islamic Civilization and Their Works (7th–19<sup>th</sup> c.)*. Istanbul: IRCICA, 2003, no: 49, 72.

Sahl Ibn Bishr, ed. Lambert M. Shurhone, Miriam T. Timpledon, Susan F. Marseken, Publisher: VDM Verlag Dr. Mller AG & Co. Kg, 2010.

Samir, Khalil, "La Réponse d'al-Safi ibn al-'Assāl A la Réfutation des Chrétiens de 'Alī al-□abarī," in *Parole de L'Orient*, 11 (1983), pp. 281-328.

Sarton, George, *Introduction to the History of Science*, vol. 1, Baltimore, 1927, pp. 546-549, 574-575.

Schachter, M., "Un médecin perse du IXe siècle, d'Origine Chrétienne Ali ibn Rabbān at-□abarī," *Bulletin de la Société Française d'Histoire de la Médecine*, 26 (1932), pp. 165-170.

Schmidtke, Sabine, "Abū al-Husayn al-Basrī and his transmission of Biblical Materials from *Kitāb al-Dīn wa-al-Dawla* by Ibn Rabbān al-□abarī: The Evidence from Fakhr al-Dīn al-Rāzī's *Mafātīh al-ghayb*," in *Islam and Christian-Muslim Relations*, XX/2 (April 2009), pp. 105-118.

Schmucker, Werner, *Die pflanzliche und mineralische Materia Medica im Firdaus al-*□*ikma des* □*abarī*," (Bonner Orientalistische Studien, Neue Serie, Bd. 18.) [ii], 551 pp. [Bonn]: Selbstverlag des Orientalischen Seminars der Universität Bonn, 1969 and *Bulletin of the School of Oriental and African Studies*, 33 (1970), pp. 691-691.

Sezgin, Fuat, Geschichte des Arabischen Schrifttums, Leiden: E. J. Brill, 1995, III, 237-244, VI, 145-146.

Siggel, A., "Die indischen Bücker aus dem Paradies der Weisheit über die Medicine des 'Ali ibn Sahl Rabbān at-□ abarī," Übersetzt und erläutert, *Abhandlungen der Geistes-und-Sozialwissenschaftlichen Klasse der Akademie der Wissenschaft, u. d. Literatur*, Nr. 14, Wiesbaden: 1950, pp. 1097-1152.

\_\_\_\_\_"Die Propädeutischen Kapital aus dem Paradies der Weisheit über die Medizin des 'Ali b. Sahl Rabbān at-□ abarī," in, *Akademie der Wissenschaften und der Litteratur*,

Abhand. Geistes-undSozialwissensch. Klasse, Wiesbaden, 1953, p. 109.

"Gynakologie, Embryologie und Frauenhygiene aus dem 'Paradies der Weisheit über die Medizin des Abu Hasan 'Ali b. Sahl Rabbān at-□abarī nach der Ausgabe von Dr. Zubair as-Siddiqi, 1923," Übersetzt und erläutert von A. Siggel, in Quellen Studien Geschichte der Naturwissenschafte Medizin, Berlin, Springer, 8 (1941), parts 1 and 2, pp. 216-272.

Steinschneider, M., Die arabische Literatur der Juden, Frankfurt, 1902, pp. 23-34.

Subba, Reddy, D. V., "Indian medicin in Arabian treatises on Firdausu'l-□ikmat of Ali b, Rabbān al-□abarī," Bulletin of the department of the history, of Medicine, 1 (1963), pp. 26-49.

Suter, Heirich., Die Mathematiker und Astronomen der Araber und ihre Werke, Leipzig: Druck und Verlag von B. T. Teubner, 1900, pp. 14-5.

Taylan, Necip, "Ali b. Rabbān et-Taberi", Diyanet İslam Ansiklopedisi, İstanbul 1989, II, pp. 343-436.

Thomas, David, "Ali ibn Rabbān al-□abarī: A Convert's assessment of his former faith," in Christians and Muslims in dialogue in the Islamic Orient of the Middle Ages, ed. Martin Tamcke, Beirut: Orient-Institut; Würzburg: Ergon Verlag in Kommission, 2007, pp. 137-156. "al-□abarī," in *The Encyclopaedia of Islam, New* 

Edition, Leiden: E. J. Brill, 2000, X, 17-18.

Ullmann, M., Die Medizin im Islam, Leiden 1970, pp. 119-122.

Williams, L. F. Rushbrook, "A ninth-century defence of Islam," Islamic Culture, 8 (1934), PP. 109-110.

Wüstenfeld,F., Geschichte der arabischen Ärzte und Naturforscher, Göttingen: 1840, p. 21.

Yāqūt al-Hamawī (d. 1229), Dictionary of Learned Men, ed.D. S. Margoliouth, (London, Luzac, 1931), VI, 429, 460.

Yāgūt al-Hamawī, *Mu'jam al-'Udabā*, ed. Ahmad Farid Rifai, Cairo, 1936-38, VI, 429.

Zahīr al- Dīn 'Alī Baythaqī (d. 1170), Tārīkh hukamā al-Islām, ed. Muhammad Kurd 'Alī, Damascus: Arab Academy, 1946, pp. 22-23.




Fig. 1: The cover page of al-Tabari's book Firdausu'l-Hikmat with Arabic letters, published in Berlin in 1928 by M. Z. Siddqi.





Fig. 2



**Fig. 3:** The cover page of Religion and Empire (printed in 1922) of al-Tabari, ed. By. A. Mingana.

MÉLANGES DE L'UNIVERSITÉ SAINT JOSEPH
TOME MOOVE, PAGE 4

AR-RADD 'ALA-N-NASĀRĀ
DE 'ALĪ AT-TABARĪ

ÉDITÉ PAR

1.-A. KHALIFÉ, S.J. et W. KUTSCH, S.J.

BEYROUTH
IMPRIMERIE CATHOLIQUE
1899

Fig. 4: The cover page of the book Al-Rad 'ala al-Nasara by al-Tabari edited by Khalifa and Kutsch.

# Holistic Approach of Riyazat (Exercise) in the Prevention of Non Communicable Diseases with Special Reference to Al-Qanoon Fil Tib A Review

Mohd. USMAN\* M. ZAID\*\*

- \*Lecturer D/O Tahaffuzi Wa Samaji Tib Jamia Tibbiya Deoband
- \*\* Lecturer D/O Ilmul Advia Jamia Tibbiya Deoband

email: mousman2010@gmail.com

# Summary

Our lifestyle in recent years is affecting our health. Sedentary lifestyle induces laziness in mood. Alertness or activeness of the body depends upon physical activities. Because, they improve metabolic rates, digestion, evacuation of wastes and give Latafat to Mizaj. Therefore we have to force physical activities upon us. Physical activity is any force exerted by skeletal muscles that results in energy usage above the level used when the body systems are at rest. Many activities that create health benefits such as walking, running, jogging, swimming and cycling requires little or no special skill to be performed and enjoyed. Regular physical activity has been linked to lower incidence of Life style diseases for examples, high blood pressure (hypertension), cancers of the colon and reproductive organs, bone fractures as a result of osteoporosis, Diabetes and psychological disorders such as depression and anxiety. This is the need of time to focus on different types of Riyazat mentioned by Unani Physicians to prevent NCDs. Rest will be discussed in full length paper.

Key Words: Riyazat, Non communicable diseases (NCDs), physical activities

#### **Introduction:**

According to a report recently given by United Nation, more than three of every five people who die today will do so because of a chronic, non-communicable disease ("NCD") such as diabetes, cardiovascular disease, cancer or lung disease. NCDs account for 75 percent of health care spending globally and cause hundreds of billions of dollars in productivity losses in developing countries alone. The human and economic costs are staggering. (1)

Non Communicable diseases are the result of an ill-relationship of people with their environment. Reduction in physical activity and exercise has also added to the scenario. Substance abuse, especially tobacco smoking and alcohol drinking may also increase the risk of certain diseases later in the life. But unlikely other diseases, lifestyle diseases can be barred, as its influence can be weakened by changing our lifestyles, improving diet and making the environment healthier. Various lifestyle diseases, now-a-days, include Alzheimer's disease, atherosclerosis, asthma, cancer, chronic liver disease or cirrhosis, chronic obstructive pulmonary disease, Type 2 diabetes, metabolic syndrome, nephritis or chronic renal failure, osteoporosis, acne, depression, obesity, heart disease and stroke.

The World Health Organization (WHO) has warned that more than 270 million people are susceptible of falling victim to diseases linked to unhealthy lifestyles. Most of these people are thought to come from China, India, Pakistan and Indonesia. China and India are the emerging economic superpowers. With prosperity have come cushy, but sedentary jobs requiring long hours of work with no time left for exercise. Added to this is the fact that the diets are becoming increasingly focused on ready-made junk food.

NCDs have silently emerged as the leading cause of death, disability and disease, the world over, including India. In India, NCDs like heart disease, diabetes, chronic obstructive lung disease, cancer and injuries have already become the dominant cause of disease burden contributing about 2/3rd of the total disease burden. The number of deaths attributed to chronic diseases was 3.78 million in 1990 (40.4% of all deaths) and is projected to reach an expected 7.63 million in 2020 (66.7% of all deaths).

Already considered the diabetes capital of the world, India now appears headed towards gaining another dubious distinction of becoming the lifestyle-related disease capital as well. A study conducted jointly by the All India Institute of Medical Sciences and Max Hospital shows the incidence of hypertension, obesity and heart disease

TO AL-QANOON FIL TIB A REVIEW

is increasing at an alarming rate, especially in the young, urban population.

According to doctors a sedentary lifestyle combined with an increase in the consumption of fatty food and alcohol is to blame cases of obesity, diabetes, hypertension etc.

#### Unani concept in the causation of NCDs

The principal to be followed for exercise and the general benefits of exercise are described in great detail in different Unani Text. Riyazat comes under Ilaj Bit-Tadbeer. Which implies by alterations or modification in Asbab-e-sitta Zarooriyah (six basic requisities of life), with the intention of assisting the defence power Tabiyat-e-Mudabbira-Badan, in eliminating the disease factor or reverting the disease process.

According to Avicena, there are three fundamentals of health preservation: Exercise, diet and sleep. Exercise stands first in these fundaments. It can be defined as a series of voluntary movements which produce deep respirations. According to Unani concept, every living organism needs food to preserve the health. It is the fact that no article of food even if highly nutritious is completely assimilated by the body. (4)

The body system tries to eliminate the waste matter and dietary content but it seldom succeeds in clearing whole of it. Hence some amount of waste matter is always left behind, which on gradual accumulation produces, putrefactive disturbances from its decay, abnormal temperament from its excessive activity, Plethora from its excessive quantity, swelling from its accumulation and vitiation of vital force with its vapour. All of these factors results in the causation of NCDs. That's why emphasis should be done to eliminate the waste either it should be achieved by purgatives or by exercise. Hence there is a risk to eliminate the matter with the help of purgative so the exercise is the only safe guard for its elimination. (7)

In spite of that Riyazat also stimulates the innate heat and makes the body feels lighten by producing the mild heat. (8)

# Prevention of Non Communicable diseases by Riyazat

Riyazat prevents the accumulation of poisonous wastes by:

- a. Dispersing
- b. Assisting the propulsion of waste matter in the channels of excretion
- c. Diverting it towards their out lets

By these three mechanisms, harmful humours can easily eliminated from the body. Hence accumulation of wastes does not occur for any considerable length of time. Thus by increasing innate heat of body, exercises strengthen the muscles and joints and increase their resistance to damage and disease. By eliminating wastes, it accelerates the absorption of food by the tissue, expends and softens the organs liquefies secretions and dilate the pores. (1)

Thus by adopting these principals NCD can be challenged and even highly non communicable diseases such as Diabetes, Arthritis, Hypertension, CAD and Carcinoma can be readily prevented.

Along with the above mention effect, Riyazat can improve quality of life, help maintain healthy body weight assist in coping with the stressors in life, and generate the energy needed to perform the activities of daily living quickly and easily. Some researchers contained that the strongest health benefit of Riyazat for young people is improved psychological health, not only for them but for the adults in their lives as well.

Among adults higher levels of physical activity have been associated with a lower risk of coronary heart disease, diabetes and osteoporosis thus resulting in lower burden of LSD. The recent surgeon general's report on physical activity and health indicated that physical activity need to be strenuous in order to achieve health benefits and the women and men of all ages benefits from a moderate amount of daily physical activity.(6)

The focus in the new millennium is on a well rounded, comprehensive approach to physical fitness, with cardio respiratory fitness, muscular fitness, flexibility and body composition as the major components.

# Types of Riyazat mentioned in Unani system of medicine

Types of exercise in Unani Tib have been classified on the basis of rate, duration and intensity of exercise. The following types are described

- 1. Riyazat Qalila (Short duration exercise)
- 2. Riyazat Kaseera (Long Duration exercise)
- 3. Riyazat Qawiya (Vigorous exercise)
- 4. Riyazat Zaefa (Light exercise)
- 5. Riyazat Sareeaa (Quick exercise);

It is the exercise in which movement are performed rapidly.

- 6. Riyazat Bateeaa (Slow Exercise) is the opposite of Sareeaa.
- 7. Riyazat Hasheesha (Quick and vigorous exercise)
- 8. Riyazat Tarakhiya (Slow and light exercise)

In classical Unani literature is also found various ways to exercise, a few of which are mentioned here; Walking; Running; Swimming; mountaineering; Boat Rowing; Horse riding; Archery; Wrestling etc. Most of these above mentioned ways e.g. Horse riding, swimming, Mountaineering etc. are not possible for everyone to adopt for exercise purpose. However, alternative to this exercise can be used provided the muscles used in these exercise are known, so that almost the same desired benefits can be extracted. Most of the exercise can now be done at a single stop Gymnasium.

#### **Duration and strength of Riyazat**

Duration of exercise should be as per body strength and power. So that body should not become fatigue because, exhaustive exercise seems to increase the severity of some viral diseases. Moderate exercise can cause coincided psychological benefits. (5)

#### Diet and Riyazat

According to Rhazes and Galen, it is beneficial to exercise before the meal and it could be results in disease if done after meal. (2) (3)

# Policy implementation steps for prevention of NCDs by WHO

- Protect people from tobacco smoke, warn and enforce bans on tobacco advertising, promotion and sponsorship
- Raise taxes on tobacco and alcohol
- Restrict access to retailed alcohol and enforcing bans on advertising
- Reduce salt intake and salt content of food
- Replace trans-fat in food with polyunsaturated fat
- Promote public awareness about diet and physical activity

#### **Conclusion and Interpretation**

On the light of above mentioned affect of Regular Harkat Badan (physical activities) it can be said that Riyazat has been linked to lower incidence of high blood pressure (hypertension), cancers of the colon and reproductive organs, bone fractures (as a result of osteoporosis) and psychological disorders (such as depression and anxiety). It can be manipulated from above description that many of the risk factors for coronary artery disease, hypertension and osteoporosis first appear during childhood and adolescence if fortunately identified during childhood, adolescence or younger adulthood can be reduced through exercise and modification in diet.

Thus Riyazat is an important tool of life style disease prevention. If done regularly, it not only improves the level of health but also enhances the life span. It is the need of time to focus on the fundamentals of health given by Razes and to maintain a balance among six essentials of life that are the key factors for life style disease prevention. Emphasis should be done on different forms of Riyazat and Ghiza as mentioned by Unani physicians. In brief, besides balanced diet and clean air, daily exercise is essential to maintain health it is also as per the steps given by WHO.

#### - REFERENCES —

- http://www.foxnews.com/opinion/2011/11/18/how-un-can-undodamage-from-chronic-disease.
- Ibne –Sina, Al-Qanoon fil- Tib (English Translation), Jamia Hamdard, New Delhi, 1993: 300-301
- Tabari AABS. Firdausul Hikmat Fit-Tib. (Urdu translation) Deoband: Faisal Publication; 2002: 114
- Al Razes AMBZ Kitabul Mansori (Urdu translation) CCRUM New Delhi 1991: 151-152
- Baghdadi Ibn Hubal Kitab al- Mukhtarat Fit- Tibb Urdu translation)
   CCRUM New Delhi 2005: 197
- ACSM position stand on the recommended quantity and quality
  of exercise for developing and maintaining Cardiorespiratory and
  muscular fitness and flexibility in adults," by the American college of
  Sports Medicine, 1998, Medicine and science in sports and exercise
  30. pp.975,991
- A report of the Surgeon General; "Physical activity and health" By the surgeon General office, 1996 U.S. department of Health and human services
- Kabiruddin Hakim, Tarjuma wa sharah Kulliyate Nafeesi mukammal, Idara Kitab-us-Shifa New Delhi 1954: 418.
- 9. Majoosi ABA. Kamil-Us-Sana'a. Idara Kitab-us-Shifa New Delhi 2010 : 228- 232

# Ibn Miskaweih's Innovations in Medicine

### Amira AUMARI

Assistant Professor, Department of Animal Biology- Faculty of Science University Damascus e-mail: amirahaum@yahoo.com

# Summary -

What a wonderful masterpiece, and innovation of this Islamic thinker of such a scientific facts about cultivation of the health of soul and body, depending on the strength of human body, his thinking, the self-power, the power of creativity and imagination and the pattern of his life and his relations to others.

Key Words: Ibn Miskaweih, Medicine, Humanity

#### Introduction

Arab history is full of great names, and genius personalities who influence human life by their great creativity, and we are pleased to mention them, and be proud of their sciences, and eagerly compete to narrate their influence on humanity as a whole. Thanks to them we are now owners of an ancient civilization because of their efforts, but some of them did not get a great deal of attention as much as his important production. I have chosen this virtuous researcher, Ibn Miskaweih, Abu 'Ali Ahmad ibn Muhammad ibn Ya'qub.

What helps me to take this option, the whole of what I read about him and what others said: "He did not get his part from historians of science, but there is prejudice against his creativity and clouds hide his production, we need to remove them to tell our Arab youth and Islamic nation about the talent of prominent Ibn Miskaweih

# His views on physical and moral health

Ibn Miskaweih mentioned amazing scientific facts about the physical and moral health. He insisted that causes of any disease related to both brain, and heart, and they are linked to each other.

If cause of a disease was due to primary organ which is the brain, the mind will change and loss part of the memory, it may also distract and his moral strength may depress; thus signs of weakness may appear that could lead to slimness, disorder and change the body and thereby sensual strength. That's what is called Alzheimer's disease.

Whereas if cause of the illness was other organ which is the heart as love, extreme sadness, fear, or faint-hearted,

this moral illness will lead him to change in the body, it may cause also pale, yellow skin and weakness as well as a change in mood, thus a treatment should differ accordingly.

Through our study of the sympathetic system and the parasympathetic system we can conclude that the sympathetic system works as an emergency system, when an intense emotion takes place such as extreme anger, or fear, it aids in the control of most of the body's visceral effectors, as heart, this response known as sympatho-adrenal response of the body, increase rate of heart-beats, force of contraction, and high blood pressure. In the moment of anger or fear, the sympathetic system outflow to prepare the person for actions like struggle, flight or heavy works.

The parasympathetic system controls most of visceral effectors and smooth muscle contraction, to stimulate or inhibit glandular secretion in daily circumstances. For example, it works to slow the rate of heartbeats and inhibit glandular secretion and insulin, practicing Yoga or meditation to decrease the action of sympathetic system or fight and flight syndrome.

The heart is nervated sympathetically and parasympathetically, it works under the supervision of autonomic nervous system through autonomic neurotransmitters which are chemical compounds liberated from the ends of the axons of autonomic neurons acetylcholine, epinephrine and norepinephrine. Then the parasympathetic pulse leads to the release of acetylcholine which causes decreasing in the rate of heartbeats, while the sympathetic pulse causes the release of epinephrine which increases the rate of heartbeats.

# Ibn Miskaweih's Medicine of body and soul

Ibn Miskaweih is creative in his thinking in this regard, where he says: "Since the medicine of body dividing into two parts: one is preserving the health if available, and the other is to recover it, if was absent, we should divide it like that to regain our health or preserve it"

Do we understand that he gave a precise definition to the word "medicine": which is the preservation of health or recovering it."

To cultivate the moral health, Ibn Miskaweih asks person to associate with similar personalities (as himself) those who are friendly with, say good words, avoid bad behaviors and words, because that would harm the moral health, where its treatment is difficult and needs a long time, therefore such a person has to keep himself apart from this mental illness, by controlling his mind habituate his soul to hear good words and funny conversations, which are well-balanced and controlled by mind.

Ibn Miskaweih depends on using beautiful words and phrases on purpose i.e. language controlled by mind (nerve impulses), as well as the language of the senses and organs, to preserve health of soul and body. This explains the following when somebody meets a friend by saying:

...Should be met anybody with magnanimous and good-hearted, by showing your gladness in your eyes, your movements, and your lineaments when looking at you. Such movements increase the love and gratification every day and under any circumstances. One can notice also the pleasure of all your organs.

Is not this Ibn Miskaweih's approach goes in the field of science that called today "neuro-linguistic programming"?

Yes, definitely, because NLP is the ability of the nervous system to organize and programming information our bodies, souls and brains receive throughout our daily lives (pictures, words, sounds, smells, feelings .. etc.) then the output will affect our lives internally and externally in expressions (dialogue) behaviors, thinking and performance, that enable us to reach the desired goal.

This is also called a "modern administration of mind" that has advocated by Ibn Miskaweih.

Serotonin is neurotransmitters, works to organize the various patterns of behavior as motive actions, mood, sleep and appetite, etc., its deficiency leads to depression and mania. It considers a vanguard of the hormone melatonin secreted from the pineal gland, which gives a sense of calm and tranquility.

Also to preserve the health of the body, Ibn Miskaweih finds that the basis of cultivation health is the movement and lack of laziness, i.e. sport. Sport preserve practically the soul, by isolating from apathy, laziness and stupidity.

"If you get used to laziness and opted to rest, then you are abouttodiebecauseyoubackittoanimallevels, outofits reality" As we know that sport release the emotional physical charges, therefore release the internal psychological charges, that comes in the context of one motto "movements generate health and bless"

Ibn Miskaweih found a dialectical relationship between the preservation of the health of body and soul through finding several factors that preserve the health of the soul and body. One of these factors is to preserve health by controlling two powers "power of sensuality and power of anger", person has not to let them controlled and mislead him, he did not know the right from the false, lost between good and evil and became rough like animals, then have to deal with his soul and his body, but calls for these two powers, the time his body needs to any of them, and not let them occur automatically at any time his needs recall them. Because when body needs those two powers, they "agitate in need" because God gave us these two powers to use them when needed not to follow them.

He explains this saying by a piece of advice to a person, he has not to remember what happened to his desires or to his soul when seeking for these two powers as a goal, he will no more distinguish between good and evil, and things mixed in the mind. He has to let those powers to do their natural function as God order them.

# **Duties of health keeper**

Ibn Miskaweih suggests some duties on the one who preserve the health of both soul and body:

1. Has to adopt measures to save his body and soul, not to harm them by customs he used to do them, where he has to use the organs (Ibn Miskaweih says: tools of the body and soul) to maintain his health, otherwise it is as a punishment to the self with harmful things, for instance eating unhealthy food, or unable to prevent himself from eating unhealthy food, what is meant here is the health of body not pleasure of body. "The one who wants to remedy the hunger and thirst, which are two paining diseases, he has not to ask for the pleasure of body rather of the health of body"

The one who seeks for pleasure not for the health, he wouldn't get his health when the pleasure ends, and

tiredness and pains overcome him. Thus, Ibn Miskaweih asks person to take care of his food and takes only the necessary amount for his life and health without indulgence in pleasures of eating. He also has not to be lazy in preparing what is good for his health.

Here Ibn Miskaweih is talking about nutrition, digestion and absorption process that body do it to take the useful materials. Ibn Miskaweih gives an example to humans, how animals seek for food for survival not for pleasure. Some animals eats scarab beetles, which feed on animal manure, they are attracted to smells, and is pleased although it has an ugly smells, while bees escape those bad odors and are attracted to other perfumes and odors, which survive their life. In this way, human beings should take care of his food and drink.

- 2. Has not to surrender the self to anger, especially if it misplaced, it will bring displeasure of people around him, and he has also to avoid places of vice or sin.
- 3. Has to see his shortcomings try to reform them, Then soul will get used to merits, Ibn Miskaweih remember what Galen said, and the opinion of Galen is: "when a person loves itself, he wouldn't see his shortcomings, then has to choose a friend of him told him for its shortcomings to avoid". Ibn Miskaweih refused this saying because he believes that an enemy is better than a friend, the enemy mentioned the defects and exaggerate them without any courtesy. He quotes what is Kindi says: "let us be as sun, help the moon, whenever it rises, it makes the moon shines"
- 4. Has not to surrender for laziness, slackness and relaxation, then he will obliged to practice sport or prayer for a long time to remedy himself. He has to used to do sports to motivate his body and soul.

# Diagnosing moral disease and the remedy

Ibn Miskaweih pointed out many important scientific facts in diagnosing moral diseases and how to cure them. He decipts this idea in a solid geometry, in a way shows that the soul can be cured when we treat the causes. I am going to show what Ibn Miskaweih stated by using the following graph to explain what he meant.

In this simple graph, Ibn Miskaweih compare the health of self with the virtues within cycle center (circle), wherever we go to circumference, we get close to the points of vices: excess (iveness) and negligence (abuse), these peripheral points are the defects. Thus should be treated by going back to the center of cycle to remedy the self.

Depending on this theory, Ibn Miskaweih find four virtues of health of the soul which are: courage, wisdom, chastity and justice. The result of practicing these virtues leads to the health of body.

- He has also figured out two problems (vices) to each virtue, so there are eight basic reasons (vices) for diseases:
   Rashness (excess) and cowardice (negligence)
- Gluttony (excess) and weakness (negligence)
- Silliness (excess) and idiocy (negligence)
- Injustice or inequality (excess) and humiliation or disorder (negligence)

Below these categories, many unlimited types can be classified.

In this figure, we can note that each virtue has two ends contradictory and limited.

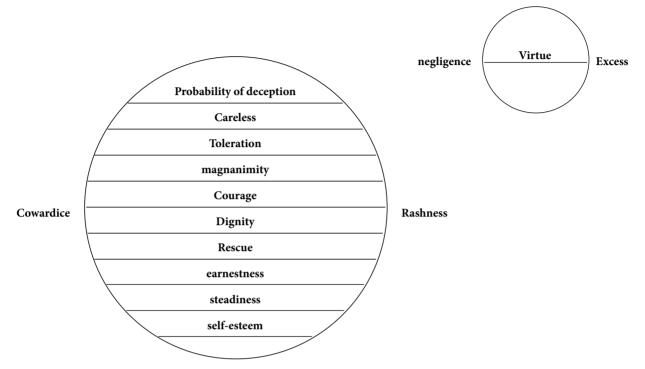
Let's start with the First cycle. Its center is virtue "courage" considers the indicator of health of soul, its ends are rashness and cowardice, they are important indicators of self defects, their causes are the power of anger, as Ibn Miskaweih describes, what happens physiologically speaking to the human being infected with extreme anger (..his blood boiling, his heart is filled with dark smoke, then mind get worse and weakens.. and it would be .. like a cave full of fire.., is difficult to treat or to stifle and all trials to put out will be a reason to increase the anger)

We can explain this description by the role of hormone Epinephrine (Adrenaline) and Norepinephrine (Noradrenaline), where their level in the blood is low in normal circumstances. Their level get up in special or abnormal circumstances such as body exposed to risks or doing excessive sport, or in cases of arterial hypotension. Here, secretion occurs rapidly for these Hormones to the blood by the adrenal gland as a result of nervating it by pulses come from sympathetic nerve fibers. The rate of heartbeats is increased with high blood pressure thus more blood reach to the skeletal muscle, which contain more sugar and more energy. So the body is ready to do an great effort (fight or flight syndrome) to enable human beings from response to emergencies, or to avoid them. (Rashness or Cowardice)

In this case of the extensive anger-power, it is difficult to treat it by sermon, it inevitably will increase the anger like fire increase with the presence of air, and wood. This anger will make people avoid him, which may generate a moral illness. Besides, cowardice is the second opposite of the virtue "courage", is the lack of anger-power, it's the tranquility when self should move and take actions. This leads to the self-humiliation.

If we go back to the first end which is excessive rashness, we can see that Ibn Miskaweih find many reasons generating this anger: wonder, pride, arrogance, mood, ridicule, treachery, injustice and those things of self-esteem.

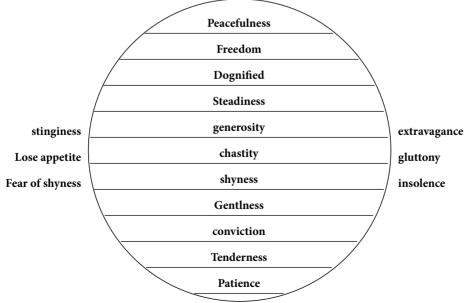
All these causes the desire of revenge and its consequences are very bad, it may lead to regret and pain. Ibn Miskaweih figured out a remedy for each of these reasons after diagnosis.



The virtue "courage" in the center of the circle and its categories (subsidiary virtues) inside the circle on the vertical axis, the opposites of this virtue (vices) at the periphery.

Magnanimity, for example, did great work Patience, patience in attitudes Rescue, ask the internal power of self to stay strong Toleration, longanimity and not get anger easily

Thus, virtue is the center of generating power to subsidiary virtues where the real strength centralized. the virtue "courage" is the power of self-anger, its tool is the heart.



The virtue "chastity" in the center of the circle and its categories (subsidiary virtues) inside the circle on the vertical axis, the opposites of this virtue (vices) at the periphery.

The virtue "chastity" is the power of sensual self; its tool is the liver.

For example, shyness, fear of ill-behavior

Gentleness, beautiful soul

Tenderness, self-control when desires appear

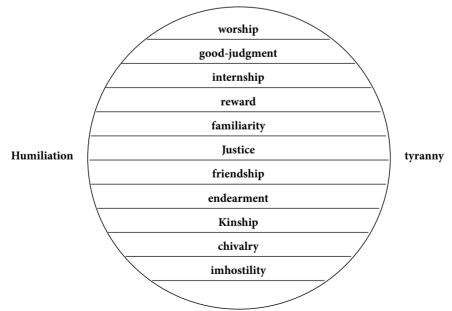
Patience, in resisting desires

Conviction, acceptable behavior in food and drink and pleasures Dignified, self-perfection when it desires



The virtue «wisdom» in the center of the circle and its categories (subsidiary virtues) inside the circle on the vertical axis, the opposites of this virtue (vices) at the periphery.

The virtue of wisdom is the power of self-speaking (Property); its tool is the brain.



The virtue "Justice" in the center of the circle and its categories (subsidiary virtues) inside the circle on the vertical axis, the opposites of this virtue (vices) at the periphery.

the virtue of justice is the power of self-gathering of three forces (anger, sensual, property). This power of three forces has to order these forces without submitting to any of them, but it has to set right the power of anger and let it take action when necessary, then it uses the power of anger to overcome the sensual power.

Therefore, the circuit of "Justice" gathers the three circuits and lead them to the perfection of soul.

All what is mentioned about reasons, it causes many diseases to the soul and body, the only way to remedy them, as Ibn Miskaweih stated, is by Justice (an overlap between two circles happened, courage circuit, and Justice circuit). The one who goes far in justifying the matters called "arbitrariness" not a courage, as other say.

For example, when man gets angry, he offends his family as if he shows his manhood to brothers, parents or others. It is not strength or a courage, but it may exceed to hit or broken glassware and no one can stop him, they may also admit guilty, that did not commit, to response to this anger.

In the opposite end of justice is a humiliation, an insult of self occurs when there is a feeling of fright, without having the sense of the anger power that lead to self-revenge. It is a depression where person have satisfaction to any obscene made by any of his friends. Next, the fear of an offense, wouldn't take place, only a mere expectation or waiting to happen, it is as the fear of getting old.

The overlapping between Justice Circuit and courage circuit occurs when there is a feeling of extreme cowardice, that leads the person to humiliation, or at his rashness will leads him to arbitrariness. In both cases, he goes far from courage virtue and justice virtue. Then, he goes far from moral health and get close to its vices. The remedy will be by going to the opposites. For example, the feeling of fright treated by enraging the internal silent power of anger, like firebrand you need to blow in order to take fire.

You need courage to overcome his fears, without getting so far, otherwise he will stay away from the health of body and soul.

By the way, many people are able to reach to this courage especially in some situation such as flight, they get used to these risks associated with this situation by let the power of anger take actions; that is the moral health.

Those who fear from getting old, the remedy is to love their senility as their love to their youth. Has to discipline himself that senility is not an illness, but his activities will decreased and his teeth may fall down (grinding tools, as Ibn Miskaweih called it) and it bring him near to God.

Others fear from death, Ibn Miskaweih define death:

"Death is no more than soul leaving to its tools which are the organs which is called body"

If we are worried by the pain involved in dying, then it is the pain we fear, not death itself. The remedy is by showing that pain is correlated to the body that contains the soul, if soul does not exit, there is no pain or fear.

To explain what is the difference between the soul and body, Ibn Miskaweih explained accurately "The soul is immaterial essence.. unable to get damaged"

This essence will depart from this body, where the essence didn't die but its attributes may changes or removed, like water if it becomes vapors then the essence of water is still the same but its attributes has changed or removed totally. So, the remedy of fear is to believe in life and hope, and to avoid thinking in bad things.

In a beautiful way, Ibn Miskaweih connected this dialectical issue. He found that scientist and wise people leave ignorance by educating themselves, because they know that ignorance is a chronic disease. The moral health needs to remove this chronic disease.

According to the first circuit which is "Courage", All other circuits and their centers are approached which are chastity, Wisdom, and Justice.

#### Conclusion

## We can conclude the following:

- Ibn Miskaweih get benefit of the Greek Culture throughout Aristotle and Galen besides his study to Islamic philosophy along with Kindi and Farabi. He also depends on The Holy Qur'an and prophetic traditions in phrasing its scientific essays. He uses a high literary style.
- Through the moral health and physical health will reach the four virtues, which are courage, chastity, wisdom, and Justice.
- 3. Moral health separate two contradictory, one opposite is discovered from the other.
- 4. Ignorance is a chronic moral disease, it is the base of any disease.
- All what is learned (instructions, rules, scientific bases lead to the moral and physical health) by Ibn Miskaweih are related to "neuro-Linguistic programming",

"modern administration of mind", "Self-Power". He has the priority in this field

Training, trails, and learning are the way to reach to the virtues of Ibn Miskaweih, it is a useful investment process (self-investment) not less than financial or technological investments.

It imitates the cycles of excellence, which increase production and improve the society as a whole by self-control in order to overcome life pressures, it also spreads positive thinking and take advantage of moral energies.

For example, Control anger and stress leads to avoid disease and in turns leads to the provision of medicine and bring health and happiness, and wonderful life begins from development of mental capacity and raises the level of education and skills, thinking and creativity

6. One condition to reach virtues is to live with members of the community and communicate and mix with them, because virtues and vices appear at communicating with people and their participation in all fields of life. Otherwise, how can a person be patient to harm people or overcome the strength of anger- power, or how a coward can be overcome and resisted his vice and trained himself to become brave, and preserve the health of body and soul?

It is also a condition of neuro-Linguistic programming, modern administration of mind, and Self-Power

# Recommendations

 Necessity of listing a manual of "History of science of Arab and Islam" in science foundation and university, and it is very essential to learn our upcoming generation the virtue of Arab scientists and their role in the human civilization. This is, with no doubt, will participate in educate a responsible generation.

- To work at establishing an Arab and international associations concerned with the history of Arab and Islamic science more than what is available today.
- To work on finding teamwork and workshops concerned about Arab Islamic Civilization.

# - REFERENCES —

- Ibn Abi Usaibia 1997 News from the eyes, in the layers of the doctors. The first book the texts chosen and introduced and commented upon by Qasim gave, Publications of the Ministry of Culture, Damasous
- Anthony, C., Tibodor, G., 1991 Installation of the human body and its functions. Translated by. Sanusi. Hun, Al-Fateh University - Libya p. 127-133.
- Aumari ,A. 2000 the role of Arab scientists in the development of the natural sciences. Journal of Historical Studies Nos. 89-90, University of Damascus, p. 151.
- 4. Khatib, Imad and others, 1990 Biochemistry. Jordan
- Alddafah, A., 1986 the contribution of Arab scholars and Muslims in zoology. Beirut, p. 123-149.
- Zinedine, H., and Lutfi, R., 1976 Studies in Zoology and pioneers of natural history, dar Alfiker Alarabi.
- Alkitob, Z., Depp, G., 2000 Animal Physiology, published by the University of Damascus, p. 347-348.
- Laverack and Dando, 1989 Lectures in invertebrate zoology. Translated by Atiq H., Libya.
- Moussa, J., 1972 Research Methodology at the Arabs in the field of natural sciences, cosmic. Presented and analyzed d. Abu Rayyan, Mohammad Ali, the Book Beirut
- Nabhan, F., 2004 The concept of self when I Miskawayh. Aleppo -Svria
- 11. Arab Encyclopedia, Volume (1) 1998, p. 702-703, Damascus.
- 12. Arab Encyclopedia, Volume (2) 2000, p. 242-243, Damascus.
- 13. Arab Encyclopedia, Vol (9) 2004 p. 403-404, Damascus.
- 14. Arab Encyclopedia, Vol (11) 2005, p. 421-422, Damascus.
- Jacob, A., 1981 from the discipline of ethics for the Miskawayh, the texts chosen and introduced by Osman, S., Damascus, 1981.
- Jacob, A., 2005 refinement of manners for the Miskawayh. Preparation and submission by . Hamdan, A.,
- 17. Wikipedia, the free encyclopedia

# Al-Jaldakī 'S Views About What the Doctor Needs, in the Lights of the Science of the Balance

Buthaina JALKHI\*
Osama DHABBEET\*\*
George ILIAS SHAQRA\*\*\*

- \* The History of Basic Sciences, Institute for the History of Arabic Science, Aleppo University
- \*\* Chemistry Section, Faculty of Science, Aleppo University
- \*\*\* Ph. D. student, Institute for the History of Arabic Science, Aleppo University

# Summary

In this study, we will present a scientific and a historical study on the relation between Medicine and the Science of the Balance of Ali Aydamir Al-Jaldakī; who is renowned as one of the most important Arab and Muslim chemists in the 8th H. / 14th A.D. century.

In his book: 'alburhan fi asrar elm almizan', which is still in the form of a manuscript and not edited or studied yet, he presented the procedures that the doctors must do whilst their examining patients through their diagnosis and in giving prescriptions depending on the Science of the Balance and its properties.

Key Words: Medical History, Muslim Chemists, Al-Jaldakī

#### Introduction

The Science of the Balance is defined as the science that studies the proportions of the elements of the mass. This science is defined as the Law of the Definite Proportions, and is first made by J. Proust (1754- 1826). It states that:

"The chemical compound always contains exactly the same proportion of elements by mass." [1]

Arab chemists specifically defined this science as the Science of the Balance. Then, they stated its basics and rules, and wrote about it. For example, 'almizan al sagheer' by Jābir ibn Hayyān (120- 200 H./ 737-816 A.D.), 'alawzan fi elm almizan' by Elmejraiti (339-397 H./ 950- 1007 A.D.), 'alburhan fi asrar elm almizan' by Al-Jaldakī (d. 743H./ 1342 A.D.), and others.

# The purpose of the research

This research aims to shed lights on the correlational relation between Medicine and the Science of the Balance of Al-Jaldakī; who is one of the most important Arab and Muslim chemists at his age.

# Al-Jaldakī, Ali ibn Aydamir

# His Life:

Izz al-Dīn, Ali ibn Muhammad, Aydamir ibn Ali al-Jaldakī was born in Jaldak, a district of Khurasan about 2 leagues from Mashhad al Rida in Iran. He studied the Basic sciences in his village, and then he moved to Cairo where he devoted his life to study chemistry.

He studied the history of Chemistry, focused on civilizations that precede the Islamic one. Also, he studied every chemical book at that time and commented on it.

During his life, he claimed to concentrate on studying the chemical works of Jābir ibn Hayyān, Khālid ibn Yazīd, Abū Bakr al Rāzī, and other Muslim scientists. Besides, he was known for his scientific explanations and comments on some vague opinions. He spent his life in travelling for the purpose of discussing certain points in chemistry with his rivals. Most of his travels were to Damascus. Thus, he travelled a lot between Damascus and Cairo.

He was known of being a man of experience, who did the experiment by himself and not just relying on theoreti-

cal knowledge. These experiments led him to different explorations, attributed to him through history.

Al-Jaldakī described in details the various ways of distillation, and explained the ways used nowadays like Extractive distillation, Steam Distillation, and Binary distillation. Through his explanations, he explained every single property of the elements. So, he was the first who explained that each mass turns to different color when burned. He concluded that interaction between chemical elements will not happen unless there are definite measures of these elements. And he was the first who used masks during the chemical interactions for the purpose of precaution of inhalational gases.

Besides his study of chemistry, he moved to study Medicine, and Physics. So, in his book 'Al-borhan fi asrar elm al meezan', he studied audio and water waves, Echo, and other physical phenomena.

Al-Jaldakī died either in (743 H. / 1342 A.D.) or in (750 H. / 1351 A.D.), and left a huge amount of books and letters most of them in Chemistry.

# **His Writings**

Al-Jaldakī wrote in various sciences like Medicine and Chemistry in which he explained different symbols especially those related to chemistry. His writings were very long; each book usually has many volumes, each volume has many articles, each article has different chapters, each chapter has different units, and so on. We will mention his most important writings, focusing on the one that he discussed Medicine. For example:

- The Proofs in the Science of Balance "Al-borhan fi asrar elm al meezan"
- The Approximation in Synthesis 'al takreeb fi asrar al tarkeeb'
- The Diver's Pearl and the treasure of specification 'durrat al ghawwas wa kanzul ikhtisas'

# The definition of the science of the Balance by Al-Jaldakī

#### Al-Jaldakī defines the science of Balance as:

"It is when the doctors see the defects and needs of certain subjects as well as the needs of combinations, using certain scales. These scales go back to the astronomical proportions mentioned in talismans. Besides, Al-Jaldakī used certain elements that led to interaction in the balance of elements in quantity and quality. Thus, if scientists exactly

followed that, then –with the assistance of God- they will get the requested results by modifying the negative subjects to become whole ones.

From the previous definition, we see that Al-Jaldakī claimed that the science of Balance is the science in which the doctors (physicians) know the results that led to the illness of the body (that led to the deficiency). Then, he specified the amount of that imperfection in quality or quantity. Thus, if the doctor specifically defines the amount of decrease or increase depending on the science of Balance, then he will be able to treat the deficit body—with the assistance of God- to become again healthy and perfect.

# The Relation between Medicine and the Science of Balance

Al-Jaldakī pointed out that Medicine is a type of the science of Balance, justifying that claim by various issues:

- 1. The science of Balance studies all of the upper and lower elements, the balance of the high effects, celestial bodies, and spirituals; whereas Medicine studies animal bodies specifically.
- 2. The doctors' diagnosis is built on the difference of the nature scales (the difference in seasons, air, temperature, humidity, and others), thus, Medicine is a branch of Astrology and a branch of the science of Balance.
- 3. The proficient doctor is the one who knows the origins of Astrology and the secrets of the science of Balance. Thus, Medicine requires the science of Balance in knowing the quality and quantity of the forms of drugs used in different countries since these forms differ from one country to another.

From the previous points, we conclude that Medicine needs the science of Balance in the sense that it helps doctors to diagnose the illness by defining the deficit in the balance of temperature, humidity, dryness, cold, and other factors. Also, the science of Balance allows specifying the quantity of suitable drugs, thus, each deficit would lead to negative results.

# What the doctors need, according to Al-Jaldakī

Al-Jaldakī mentioned in his book 'al-Insan' that it is important for doctors to diagnose illness before advising the suitable medicine. This book 'al-Insan' is the first book

of the third article taken from the fourth volume of "Alborhan fi asrar elm al meezan'. We summarize the diagnosis process mentioned by Al-Jaldakī by the followings:

#### The first step:

The doctor starts by measuring the greatest balance which is the balance of the pulses. This is done by feeling the patient's pulses.

#### The second step:

In this step, the doctor measures the patient's balance in movements and silence.

# The third step:

The doctor measures the balance of the patient's mind, perception, illusion, imagination, comprehension, and the signs of safety.

#### The fourth step:

The doctor examines the patient's wastes. Thus, the doctor needs to know the balance of substances discharged through the patient's mouth such as vomit or saliva. Wastes from the patient's body like sweats are also considered, for example, the sweats' characteristics, smell, structure, quantity, balance, turbidity, and color. Other wastes from eyes, nose, or discharged through the urethra are studied. For example, the doctor examines the color of the urine, clarity, gravity, mucus, and crystals.

### The fifth step:

In order to diagnose the illness, the doctor needs to define the reasons that caused the disease. This reason could be a stroke, a sniff, retardation in connection, a tumor, risks to some organs, psychological reasons, or a mingling between these reasons.

#### The sixth Step:

The doctor states the balance of a sole medicine, by choosing the available drug and the easiest to be used.

Thus, ordering a suitable amount of medicine enhances the instinctive protection of the body against the illness, and purifies the body of impurity.

Al-Jaldakī concentrated on the importance of prescriptions because any disorder not only would cease the effect of the medicine, but also it might terminate the instinctive protection and kill the patient.

Al-Jaldakī says that:

"We say that Medicine editing is the doctor's knowledge and experience in diagnosing the disease. If the doctor accurately diagnoses the disease, then he will be able to treat patients with a sole medicine, or pharmacopoeia depending on the natural balance of the illness, patient's age, country, traditions, and mood. Thus, if the doctor knows these factors, he will be able to cure the patient with the assistance of God. On the other hand, neglecting these factors affect not only the diagnosis of the illness and treatment, but also might kill the patient. This is because the doctor might mistake in giving the accurate balance of medicine, the thing that might strengthen the illness, and thus, kill the patient. For this reason, the doctor should be a man of knowledge of medicine, treatment, and the science of balance. A last advice is that if the doctor was a believer in God, and failed in knowing the disease, then he should not start treatment.

In the medical examination nowadays, the doctor follows these steps:

- 1. Asking the patient to point to the hurt to diagnose whether the disease is psychological or organic.
- 2. Asking the patient of the foods and drinks that he has taken and the places that he has moved through.
- 3. Measuring the patient's pulses and temperature to diagnose the disease.
- 4. Ordering some medical analyses to make sure of the diagnosis.
- 5. Ordering the suitable prescriptions.

The previous steps of medical examination completely correspond with what Al-Jaldakī had mentioned the thing that shows the objectivity of that scientist and his wide knowledge.

هنگ قاعدة كلية بها عاج الدالطبيب الاستون العلقة المستون المستون المستون المستون المستون المستون المستون المستون المتوان المتو

Figure 1: Page 142 taken from Al-Jaldakī's manuscript: 'Alborhan fi asrar elm al meezan'. 4<sup>th</sup> volume. 3<sup>rd</sup> article. 1<sup>st</sup> book No.1324, in which Al- Jaldakī presented the physician needs in the lights of the science of the balance.



Figure 2: Page 143 taken from Al-Jaldakī's manuscript: 'Alborhan fi asrar elm al meezan'. 4th volume. 3rd article. 1st book No.1324, in which Al- Jaldakī presented the physician needs in the lights of the science of the balance.



Figure 3: Page 144 taken from Al-Jaldakī's manuscript: 'Al-borhan fi asrar elm al meezan'. 4th volume. 3rd article. 1st book No.1324, in which Al- Jaldakī presented the physician needs in the lights of the science of the balance.

#### Conclusion

Depending on the previously mentioned, we conclude the followings:

- 1. Medicine Depending on the science of balance is a must for Al-Jaldakī, especially through the diagnosis processes and ordering prescriptions.
- The infinite accuracy mentioned by Al-Jaldakī in both of diagnosing illness and prescribing medicine reflects his genius not only in Chemistry but also in Medicine and other sciences.
- 3. Al-Jaldakī's 'Al-borhan fi asrar elm al meezan' is one of the greatest books in the Islamic Arabic civilization which studies the relation between the science of balance and Medicine on various fields, analyzing that relation, and knowing its significance on everything, for example; water, air, creatures, human-beings, animals, plants, stones, minerals, and others.

# - REFERENCES -

- 1. Holmyard (1925). Chemistry to the Time of Dalton. London
- Bruklman, C. (1995). The History of Arabic Literature. 3<sup>rd</sup> ed. Translation of Dr. Mahmoud Fahmi Hejazee. 6<sup>th</sup> volume. Cairo: General Egyptian Committee.
- Kahhaleh, O.R. (1957). The Writers Dictionary. 1st ed. 3rd volume. Beirut: al Risala Institution.
- Hmeidan, Z. (1996). The Eminent Scholars in Islamic Arabic Civilization in the field of Basic Sciences and Technology. 3<sup>rd</sup> volume. Syria: The Ministry of Culture.
- Al-Jaldakī, I. The manuscript of 'Al-borhan fi asrar elm al meezan'. 1st volume. No. 2102. Syria: Institute for the History of Arabic Science.
- Al-Jaldakī, I. The manuscript of "Al-borhan fi asrar elm al meezan". 3rd volume. No.1324 Syria: Institute for the History of Arabic Science.
- Al-Jaldakī, I. The manuscript of 'Al-borhan fi asrar elm al meezan'. 4<sup>th</sup> volume. 3<sup>rd</sup> article. 1<sup>st</sup> book No.1324 Syria: Institute for the History of Arabic Science.
- al Hajjar, M. (2004) Diagnosing psychological diseases. Beirut: Dar al Nafaes.

# Hammam an Excellent Way of Disease Prevention and Cure with Special Reference to Kulliate Nafeesi

Mohd. USMAN\* Shamim IRSHAD\*\* A. HAKEEM\*\* QZ AHMAD\*\*

- \* Lecturer Dept. of Tahaffuzi wa Samaji Tib Jamia Tibbiya Deoband, UP, India
- \*\* Lecturer Dept. of Ilmul Advia Jamia Tibbiya Deoband, UP, India

e-mail: siazmi@gmail.com

#### Introduction and Historical Back Ground

In Unani system of medicine the term Hammam refers to bath, it is aimed not only to clean the body but also to obtain the beneficial effect for skin and different organs and prevention from humoural diseases.

Unani physicians were very much skilled in the use of medicated bath for the treatment of different diseases. Syrians built Hammam about 2000 years ago in Syria, royal places were facilitated with Hammam. According to historic sources the tradition of Hammam was present in the valley of river, Nile and Syria, centuries before the Roman develops Hammam.

# **Concept of Islamic Hammam**

In Islamic period Hammam were built In Syria first. Hammam Qusair Umrah was the first Hammam of Islamic period which was built in damishq in period of Hasham Bin Abdul Malik (723-744) it was a big Hammam, situated in the north of palace. The Cagaloglu hammam, built in the 1500s, is the oldest functioning hammam in Istanbul. This 19th century drawing shows the Harara (hot room) where the bather sweats washes and is massaged. (Illustration from Sweat, copyright Mikkel Aaland)

Muhammad( Peace upon him), believed that the heat of the hammam (which in Arabic means "spreader of warmth") enhanced fertility, and the followers of the faith should multiply. Until the hammam caught Muhammed's fancy, the Arabs used only cold water and never bathed in tubs, which was considered as bathing in one's own filth. But when the conquering Arabs encountered Roman and Greek baths in Syria, holy men immediately adopted the pleasure of hot air bathing (perhaps to compensate for the joys of alcohol forbidden by their faith). When Turk reached Anatolia they brought the tradition of Hammam with them.

In Roman period the number of Hammam increases some roman emperor manage to construct Hammam e.g. Hammam of anti choch (Anatolia). The tradition of Turkish bath is very old

#### According to Sheikh in Kulliat Nafeesi

Hammam consists of three rooms, Masalakh (which works as dressing room) is excluded from the Hammam, and temperature of Masaslakh is equal to the temperature of external environment.

#### First Room

This room is attached with Masalakh, its air is cold and moist, its temperature is not high because it is far from the furnace, it is warmer then masalakh.

# Second room

This room is relatively closer to the furnace, its air is warm, which makes the body warm and the water used in this room made the body moist.

#### Third Room

This room is hot and dry because this room has furnace. The heat of this room resolve the body fluids so much that the water used in this room does not neutralize the dryness produced by heat of this room.

## Mijaz of First room

The first room of Hammam is Mubrid and Muratab. It produces Barudat and Ratubat.

#### Mijaz of second room

The second room of Hammam is Musakhin and Muratab. It produces heat in the body, due to its air and moist due to its water.

## Mijaz of third room

The third room of Hammam is musakhin and Mujafif.

#### **Effect of Hammam**

The natural effect of Hammam is that the hot air warms the body and water ads to the moisture.

- Excessive dissipation of innate heat (vitality caused by the hot air of the bath house produces cold and excessive dispersion of natural secretion lead to dryness of tissues.
- Water produces heat as well as cold in the body, it produces heat when it is warm but when tepid it produces cold and moisture.

## **Preventive Aspect of Hammam**

For the prevention of health a physically matured adult person a bath with sweet water ( Aab-e-Shireen) of moderate heat is beneficial such person does not require a bath which induces resolution because his body is inwardly pure. He needs Hammam only to drive gentle warmth and a moderate amount of moisture from it.

- A bath taken immediately after digestion i.e. when the food has fully digested but stomach is not yet completely empty produces moderate increase of weight and is generally beneficial.
- For the prevention of obesity steam bath (Hammam Muariq) on empty stomach is beneficial because it induces resolution of effect substances & fat (Repletion of connective tissues spaces with side or mucoid change in the fluid may produced obesity.

- Hammam reduces the dryness of skin and provide gentle warmth and moderate amount of moisture.
- Hammam prevents skin diseases by removing that sebaceous material and microbes from the skin.
- Hammam reduces repletion by excretion of effete & superfluous matter thus prevents the body from diseases like disease of intemperament, obstruction, spasm, stiffness etc.
- Hammam induces sleep.
- Hammam increases peripheral circulations and draws nutrient to the surfaces of the skin.

# **Curative aspect of Hammam**

Unani physician are very much skilled in use of therapeutic (medicated) Hammam modifies certain pathological process which correct the body system to bring back the physiological processes.

- In case of obesity Hammam accelerates metabolic rate and increase the consumption of stored calories and elimination of certain toxic substances with excessive amount of water by activating the sweat glands in this way the body get rid off excess amount of fat, electrolytes and water accumulated in the body.
- Ascites and generalized oedema are the disease of excessive accumulation of fluid in the interstitial spaces,
  Hammam excretes the excess fluid by sweating and thus relative the disease like ascitis, generalized oedema.
- Gout is a metabolic disorder it is characterized by hyper uricemia (increased level of uric acid in blood) and deposition of urate crystals in the interphalanel joint. Hammam excessive amount of uric acid with sweat,
- According to Unani physician the use of Sulphur water in Hammam is beneficial for the treatment of scabies, eczema, modern scientist have examined and formed that sulphur kills the causative organisms of scabies and eczema by arresting their survival &growth.
- Sulphur water soothes &warm the nerves and relive pain, lassitude &convulsion. Sulphur water also cleans the surfaces of the skin from furuncles & bad ulcers. Sulphur water is also beneficial in pannus & vitiligo lepra.
- Copper containing water (iron containing water) for facial paralysis, paralysis of uvula, and ptosis.
- Use of ferruginous water (Iron containing water) copper containing water and saline water for bath are beneficial for disease depending on cold coldness & moisture, head and chest when humours are constantly flow-

- ing into them, for dropsy, for swelling left after disease, and for collection, of phlegm, for pain in joints.
- Use of decoction of *Prunus laurocerasus* (Habbul Ghar) has demulcent & emollient effects.
- Alum water benefits cases of haemoptysis, melaena, menorragia, procidentia ani or uteri, undue sweating, because they have cooling and drying effect.
- To gain weight, the bath taken after meal may help, but this bath may predispose to obstruction.
- Those desirous of taking a bath for its moistening effect, for example phthisis should continue the both as long as there is no debility. In order to prevent the loss of moisture observed in the body, the bath should be followed by massage with some suitable oil so as to gain more moisture &to hold what has been observed.

### **Precautions**

- 1. The better should enter the hot room (third room) of hammam gradually from Masalakh and similarly leave the hammam.
- 2. Long stay in the hot room of Hammam can cause unconsciousness, restlessness, palpitation and syncope.

- 3. The person should enter the Hammam before meal and after exercise.
- 4. Healthy person just for prevention of health should go to Hammam after three house of meal.

#### Conclusion

This method is implementing since thousands of years for prevention and cure of many diseases. Now a days there are very few colleges practising Hammam, therefore it is advised to construct Hammam in every Unani hospital, If it is private or government institute. It is the need of time to apply the therapeutics effect of Hammam and scientific validation can be done. The protocol for the construction of Hammam should be prepared according to the suggestion of Unanni scholars.

# - REFERENCES —

- 1. 1.Burhanuddin Nafees, NAFEESI (Tranlatied by Kabeeruddin), 1935, Delhi: Dftarul-masih, Barqi press, Pp; 635,638.
- Ibne Sina, AL-QANOON FIL- Tibb (English Translation),1993, , New Delhi: Jamia Hamdard; Pp, 270-72.
- Majoosi ABA. KAMIL-US-SANA'A, Vol.1st. 1889, Lucknow: Munshi Nava Kishor,: 233-237

# Extra-Nuclear Genetics, Sex Chromosomes, Sex Determination and their Applications in Holy Qur'an and the Honorable Hadith (Sayings of Prophet Mohammad (PBUH))

سن جل اديد حتو ةي سن جل اتاموس ومورك ل و قيمز البوتي سل اقتارول ا من جل اديد حتو قي سن جل اتاموس و ميرك ل ان آرق ل ايف امتاقي بطتو

بيرغ دمحاً دمحاً لالب دم

ة يك يرمأل ة يبرعل ةعماجل

#### Bilal AHMAD GHAREEB

Associate professor in molecular biology and biotechnology, Arab American University (www.aauj.edu). Interested in applied molecular biology and genetics, bioethics, science in religion and Arabic-Islamic civilization as well as popularization of science.

Department of Biology and Biotechnology

Arab American University-Jenin (AAUJ)

e-mail: bghareeb@aauj.edu and bilalghareeb@yahoo.com

# - Summary -

The Islamic scientific miracles (Ijaz) in Holy text of Qur'an and the Traditions of the Prophet (Hadith) are screened for relevant links with genetics. Interesting findings are explored in the genetics domains of extra-nuclear genetics, sex chromosomes and determination of the offspring's sex. In addition to the pregnancy, labor, birth, breastfeeding, weaning and extra care received from the mother, genetically, we owe more to our mothers that to fathers as our cytoplasmic DNA comes exclusively from the mother. For sex determination, it is demonstrated that the father is genetically responsible for determining sex while environmental factors (e.g. pH level and even the nutrition of the mother...) play also a role. Evidently, both parents notably mothers are fully worthy of beneficence through life:

And We have enjoined man in respect of his parents his mother bears him with faintings upon faintings and his weaning takes two years saying: Be grateful to Me and to both your parents; to Me is the eventual coming (Luqman, Qur'an Chapter 31, verse 14).

At the time of revelation, it was not known whether the fetus comes from the father or the mother or both! The Islamic knowledge that predates the recent discoveries with some 1400 years was put in service of establishing a strong social status with a considerable impact (e.g. beneficence to parents...). Such reconciliation of religious text with scientific discoveries strengthens the religion of Islam as it demonstrates its power inspired from its authenticity and divine source. It opens also new horizons for the religious texts to be investigated by scientific methods and techniques. This paper will be ended by conclusions and recommendations.

Key Words: Holy Qur'an, Honorable Hadith (the Sayings of Prophet Mohammad), Ijaz (scientific miracles in religious texts), genetics, extra-nuclear genetics, sex chromosomes, sex determination.

كللذ لاشم ، قر مطملا قيوبىن لا قنسل او ميرك ان آرق ال نم "مهملتس"م يشارول ايملى ال ازج ال ان ميح اون شحبل اذه يف فشكتس"ت : قييبر على اغطل اب ص على أعل مطفل او عاضر له و تعلي الله المستحدي المسلم المسلم المسلم المسلم المسلم على المسلم المسلم المسلم المسلم المسلم المسلم المسلم و المسلم الم

سنجلا ديدحتو تويسنجلا تناموسوموركلاو تويمز البوتيسلا تشارولا ءتشارو ،زاجع! ،قفيرشلا تيوبننا تزسلا ،ميركلا نأرقلا :ظادل تنالمككلا

## Introduction

Genetics is the branch of biology that studies heredity and variation in organisms or the means by which traits are passed from parents to offspring (Glanze, 1996). Even if ancient people had practical understanding of genetics and transmission of genes, it was an empirical knowledge not scientifically formulated. They practiced plant and animal selection for breeding in the next seasons. They evidently practiced human genetic selection upon choosing their mates! However, only relatively recently, the precise statistical and molecular basis of genetics were discovered (e.g. Mendel's first and second laws of inheritance, the gene idea, the double helical structure of DNA, central dogma of the information flow in the cell from DNA to RNA to final product like proteins, different species of RNA,...). Actually, Gregor Mendel (1822-1884), an Austrian Augustinian priest and scientist, found out spectacular and fundamental laws named after him (Mendel's Laws: the first law of segregation of alleles upon meiotic cell division and Mendel's second law of independent assortment of the alleles of different loci upon independent assortment in gametes). Mendel is therefore, considered the "Father of modern genetics".

In Holy Qur'an and the Sayings of the Prophet of Islam, Mohammad, peace be upon him (PBUH), spectacular relevant indications with genetics are found. In this paper, extra-nuclear genetics, sex chromosomes and sex determination are explored with important social conclusions (e.g. beneficence to parents...) and theological (e.g. the authenticity of Islam with its texts) as well as scientific conclusions (conducting research based on authentic religious texts). Details are presented in the following sections (Extra-Nuclear Genetics, Sex Chromosomes, Sex Determination and their Applications in Holy Qur'an and the Honorable Hadith).

And say: Praise be to Allah, <u>He will show you His signs so that you shall recognize them</u>; nor is your Lord heedless of what you do (AL-Naml, The Ant, The Ants, Qur'an Chapter 27, Verse 93)

Important consequences can be extracted in our social life especially kindness with parents and close relatives and caring for them:

The scientific inquiry is a religious duty to fear and get closer to God as Those truly fear Allah, among His Servants, who have knowledge!

And of men and beasts and cattle are various species of it likewise; those of His servants only who are possessed of knowledge fear Allah; surely Allah is Mighty, Forgiving (Fatir, The Angels, Orignator, Qur'an Chapter 35, Verse 28).

ُهُنَا وَلْ اَ الْفَلِلَ تَ حُمُ مِهَا عَنْ اَلْلَاوَ الْبِاوَدَّلِا وَ سِاتَّالِ الْ اَنِمَ وَ الْمَالُ عَلَا مَا مَا اللَّهِ الْمَالِ عَلَى الْمَالِ عَلَى الْمَالِ عَلَى الْمَالِ عَلَى الْمَالِ عَلَى الْمَالِ عَلَى الْمَالِ عَلَى الْمَالِ عَلَى الْمَالِ اللهِ عَلَى اللهِ عَلَى اللهِ عَلَى اللهِ عَلَى اللهِ عَلَى اللهُ عَلَى اللّهُ عَلَى اللّهُ عَلَى اللّهُ عَلَى اللّهُ عَلَى اللّهُ عَلَى الللهُ عَلَى اللّهُ عَلَى اللّهُ عَلَى اللّه

## Methodology

All the relevant texts (verses from the Holy Qur'an, the Sayings Mohammad's Mohammad's or Hadith of Mohammad, PBUH) were taken into consideration to screen for genetic knowledge. The focus is made in this paper on extra-nuclear genetics, sex chromosomes, sex determination and their applications in Holy Qur'an and the Honorable Hadith. Screening and exploration of links were conducted in both senses: religious texts were projected on modern genetics and vice versa. In some cases holy texts were read in order to find links with genetics. In others, modern genetics were screened in order to find links with the holy texts. In addition to the Qur'an verses, Hadiths of authentic order only were considered.

## Extra-Nuclear Genetics and Sex Chromosomes in Qur'an and the Sayings of Prophet Mohammad (PBUH)

When most people think of DNA, they think of it as stored in chromosomes that reside and perform their functions like replication inside the nucleus. Extra nuclear inheritance is the transmission of genes that occur outside the nucleus. It is found in most eukaryotes and is commonly known to occur in cytoplasmic organelles such as mitochondria and chloroplasts (Birky *et al.*, 1994).

Sex chromosomes are represented by a pair of chromosomes, usually designated X or Y, in the germ cells of most animals and some plants, that combine to determine the sex and sex-linked characteristics of an individual, with XX resulting in a female and XY in a male in mammals. The opposite is true in birds (where the designations ZW for female and ZZ for male are often used). Sex chromosomes carry the genes that control the development of reproduc-

EXTRA-NUCLEAR GENETICS, SEX CHROMOSOMES, SEX DETERMINATION AND THEIR APPLICATIONS IN HOLY QUR'AN AND THE HONORABLE HADITH (SAYINGS OF PROPHET MOHAMMAD (PBUH))

tive organs and secondary sex characteristics. In some organisms, sex is determined by environmental conditions such as temperature influencing the sex eggs of crocodiles upon hatching. In some organisms like honeybees, the ploidy (number of haploid sets of chromosomes) status determines the sex. Haploids (1n chromosomes) are males and diploids (2n chromosomes) are females!

In an illuminating Saying of the Prophet, he indicated that the mother has to be given three-fold respect as the father. Actually, this has a vital importance in our social life, let us recall that women in general live more than men do and they need more service from their children. A woman's care for her kid is incomparable to any thing else and is irremplaceable (pregnancy, labor, birth, breast-feeding, weaning, care throughout life...).

In addition, genetically speaking, a woman gives her child more than what he or she receives from his or her father. This can easily be demonstrated in case of boys who receive their sex chromosome X from the mother and the other sex chromosome Y from the father. The X chromosome is much longer (154,913,754 bp) and carries 1,846 genes, much more genes than Y (57,741,652 bp with 454 genes). This is not, however, the case in girls, but still they take more from their mother than they do from fathers. Indeed, the cytoplasm (the part of a cell that is enclosed within the cell membrane) of the zygote (formed from the union of two gametes by a fertilization event to compose the first single diploid cell) comes exclusively from the cytoplasm of the oocyte (the maternal inheritance). Cytoplasm contains the mitochondria, which harbors 37 genes in humans, which come ultimately from our mothers and grandmothers. Genetically speaking, we owe more to our mothers than to our fathers! Upon teaching genetics for several years, the results of a class discussion questionnaire, students especially boys tend to believe that they resemble more their maternal uncles than their paternal ones. That is clear in the phenotype especially in boys where they might resemble their maternal uncles more than their paternal uncles )اهاخأ دلت نأ قارملا داكت .(اهابأ وأ

This imbalance resemblance in favor of maternal uncles is remarked in the popular traditions and inscribed in many proverbs like "هل اخل دلول ان ي شلك"».

Nevertheless, both parents are worthy of respect and care and whatever we do, we cannot compensate except for a tiny part of our debts!

And make yourself submissively gentle to them with compassion, and say: O my Lord! have compassion on them, as they brought me up (when I was) little (Al-Isra, The Israelites, Qur'an Chapter 17, Verse 24)

(24) المَّانِ <u>عَمْ حَرَّلًا مَنْ النَّالَ مَا لَّ ثَلِمَ النَّمَ النَّهُ عَلَى ضَن</u> فَعَلَى ضَعِفَ خَاوَ Disobedient impious is one of worst sins in Islam:

رظني ال قشالث الله المال لوسر لاق لاق الق الله وع نبا نعو نانملاو ، ومخلا نمدمو ، ويدلاول قاعلا قمايقلا موي مهيل الهلا ، شويدلاو ، ويدلاول قاعلا : قنجل أنولخدي ال قشالشو . ماطع و منسحو 2511 بيغرسلا حيحص يف ينابلالا) قلجرلاو . (محص

And We have enjoined man in respect of his parents-his mother bears him with faintings upon faintings and his weaning takes two years-- saying: Be grateful to Me and to both your parents; to Me is the eventual coming (Luqman, Qur'an Chapter 31, verse 14).

مل صف نو نوو على عان مو مما متلمح ميدل اوب ن اس ن إلى اني صوو (31: 14 نامة ل) ري صمل ايل إكبيدل اول ويل ركش أن أني ماعيف

When Quran recommends Muslims to take care for their parents, it reminds them of the pregnancy and labor fatigue as well as breast-feeding, weaning and continuous care throughout life. Almost all these tasks are accomplished by the mother who merits as much three-fold honoring as the father! The Qur'an verses focus on the mother more than the father. In this respect, an important recommendation is given in these verses to wean after two years of breast-feeding:

And We have enjoined on man doing of good to his parents; with trouble did his mother bear him and with trouble did she bring him forth; and the bearing of him and the weaning of him was thirty months; until when he attains his maturity and reaches forty years, he says: My Lord! grant me that I may give thanks for Thy favor which Thou

hast bestowed on me and on my parents, and that I may do good which pleases Thee and do good to me in respect of my offspring; surely I turn to Thee, and surely I am of those who submit (Al-Ahqaf, The Wind-Curved Sandhills, The Dunes, Qur'an Chapter 46, verse 15)

هُمُّا أُهُ مُتُلَمَ حَ اَنَ اَسْ حِ اِ هِ يُ دَلِّ اَ وَ بِ نَ اَسِنَ اِلَّا اَ اَنْ يُ صَوَوَ وَ اَهُ رُكُ كُ وَ مُثَاكِمَ مَ وَ وَ اَهُ رُكُ كُ هُ مُتَ عَضَوَ وَ اَهُ رُكُ كَ لَا اَكَ مُنْ عَضَوَ وَ اَهُ رُكُ كَ لَا اَكَ مَ مَنَ عَ الْرَهُ مَشَا اللَّهِ وَ هُ أَدُ مُسْ اَ عَلَى بَ اذَ إِ يَ اَتَ حَ ارُهُ مَشَ لَا اَنَ إِ يَ اَنْ اِ يَ اَنْ عَلَى بَ اللَّهُ مُ مَنَ اللَّهُ وَ اَللَّهُ مَا اللَّهُ مَعْ اللَّهُ اللَّهُ مَعْ اللَّهُ مَعْ اللَّهُ مَعْ اللَّهُ مَا اللَّهُ مَعْ اللَّهُ اللَّهُ مَعْ اللَّهُ اللَّهُ مَعْ اللَّهُ اللَّهُ اللَّهُ اللَّهُ اللَّهُ مَعْ اللَّهُ الْمُعْلَمُ اللَّهُ اللَّهُ الْمُنْ الْمُنْ اللَّهُ الْمُلْمُ اللللْمُ اللَّهُ اللَّهُ اللْمُعْلِمُ اللللْمُلِلْمُ اللْمُو

Beneficence to parents is an invaluable duty in Islam. What ever done to parents, it compensates but for a tiny part of our debts to our parents and what they gave us voluntarily. A companion of the Prophet carried his mother on his back and performed the tasks of piligrimage while carrying his mother. He asked Ibn Omar (the great companion of the Prophet), did I compensate my mother, Ibn Omar responded, never, even for just a cry of labor!

عضرقو ، هر مظ علع يه و قلكم علا ناسارخ نم همأب عاج ل جر اذه له ، هر مظ علع يه و لكذ ريغ علا يعسو فاوط نم لكسانما المب عمو عده نم مظعاً قمح له و ربالل قروص نوملسما الميا نورت ماسف رمع نب ملكا دبع ليلجا يباحصلا لجرلا اذه عار لكذ المب تيضق عتح ناسارخ نم يتسبقر على عيما تسلم عنا لكلون المتاقلطن قولط الو ، الل الناق المتيزج ينارتا الحسانما نكلو ، المتاقلطن قولط الو ، الل الناق المتيزج ينارتا الحسانما العلى على على على الناقو تنسحا العلى على على المتيزج المناسل المها العلى على المتاقل المناسول على على المتيزج المناسول العلى المناسرة المناسول المناسول على على المناسول ا

ريشك تملع ول كيلع ق ك كمأل ريشك تملع ول كيل ع ق كمأل مكف تقشم اديلع يردت ال عضرولا يفو ادنيميب عذالا النع تلسغ ملكو ادنيميب عذالا النع تلسغ ملكو ادسفن، ويكتشت امم كيدتفت ادتوق لكتطعار تعاج قرم ملكو كاادج ترسل المل احت يوضف يولما عب سيو لوقع يذل وااألف

ريسي ميدل اذه اي كريشك
ريسي ميدل اذه اي كريشك
ريطي داؤفل ا امنم صصغ نهف
ريرس كيدل ال المرج لمو
ريرس كيدل ال امرج نمو
ريغص تناو "اقافش او "انانح
ريصق ومو رمال كيلع لاطو
ريصب ومو بلقل اليم عال " ماالو

God places beneficence to parents, goodness and obeying them just after His worshipping and serving:

And your Lord has commanded that you shall not serve (any) but Him, and goodness to your parents. If either or both of them reach old age with you, say not to them (so much as) "Ugh" nor chide them, and speak to them a generous word \* And make yourself submissively gentle to them with compassion, and say: O my Lord! have compassion on them, as they brought me up (when I was) little (Isra, The Night Journey, Children Of Israel, Qur'an Chapter 17: 23-24)

ام! اناسح! نىدلاولابو هاي الله ودبعت الله كبر عضقو الله فا امهل لقت الله المهدم الله فا المهدم لقت الله المهدم الله في المهدما وبكل الحدن عن غلبي نم لذلا حانج المهل ضفخاو \* المهرك الله المهمر إيبر لقو قمح له المهدم الله قدوس) الريغص عن ايبر المك المهمر إيبر لقو قمح له 17: 23 .24).

In this respect, Muslims are instructed to name children after their biological rather than their adoptive parents. This is highly important as it side steps social (e.g. very close relative marriages...) and legal (e.g. heritage conflicts...) problems based on misleading genealogies.

Allah has not made for any man two hearts in his (one) body: nor has He made your wives whom ye divorce by Zihar your mothers: nor has He made your adopted sons your sons. Such is (only) your (manner of) speech by your mouths. But Allah tells (you) the Truth, and He shows the (right) Way \* Proclaim their real parentage (fathers). That will be more equitable in the sight of Allah. And if ye know not their fathers, then (they are) your brethren in the faith, and your clients. And there is no sin for you in the mistakes that ye make unintentionally, but what your hearts purpose (that will be a sin for you). Allah is ever Forgiving, Merciful (Al-Ahzab, The Clans, The Coalition, Qur'an Chapter 33, verses 4-5).

َمْكُ لُوْ قَ مُكُلِلَ ذَ مُكَ ءَانَ بُا مُكُ ءَاكِ عُداً لَكَ عَ جَ اَمَ و... \* لَكِيبَ سَلا يَهِ دُهُ يَ وُهُ وَ قَ حَلْ اللَّونُ قَ يَ هُلَّلِا أَو هُ كُوهَ وَ فَ أَلِب . (4-5: 33باز حَاللا) وَلَالاً دَرْزع طُلَس قَ أَ وَهُ هُمِوعَا لِبَ آلِ مُووعُدا

## Sex Determination in Quran and the Sayings of Prophet Mohammad (PBUH)

#### Old Hypothesis on the Origin of Fetus:

In the ancient times, it was not clear whether males or females were responsible for the determination of sex. Two hypotheses about the origin of creatures including man were prevailing since the ancient times until the middle age. In one hypothesis, it was believed that a miniature child exists in the male semen and just grows in the uterus. In the other, it was hypothesized that a child originates uniquely from the mother's fluids, which just coagulate to form a child upon fertilization. The man and woman's attitudes were inscribed in a beautiful ancient poetry where every partner considers that the other as the only responsible for determining the sex of children:

اسن ي تأي ال قز سمح ي ببال ام اسن ي نبل ا دسلن ال أن اسب ضغ اسن ي جراز ل ضرر أل اك ن - ح نو

ان يلي يذلا تيبلا يف لظي ان يدي أيف كلذ اسم مللاات ان يف دورذب دق اسم تعبنن

EXTRA-NUCLEAR GENETICS, SEX CHROMOSOMES, SEX DETERMINATION AND THEIR APPLICATIONS IN HOLY QUR'AN AND THE HONORABLE HADITH (SAYINGS OF PROPHET MOHAMMAD (PBUH))

The social life however, based abominable practices on false conclusions regarding females that is feeling shameful when begetting girls and horribly, burying them alive!

He hides himself from the people because of the evil of that which is announced to him \* Shall he keep it with disgrace or bury it (alive) in the dust? Now surely evil is what they judge (An-Nahl, The Bee, Qur'an Chapter 16 verses 58-59).

الَّدُوسُ مُ هُ هُ هُ جَوَ سَلَ ظَ ىَ شُنُ اللَّالِ مُ هُ هُ دَحَ الْ رَبِّسُ بِ الْذِا وَ رَبِّسُ بِ الْذِا وَ رَبِّ شُ بِ الْمَ عَوْسُ نِم مِ وْ وَقُ لَا الْنِم عَ رَا وَ تَ يَ \* مُعِيظَكُ وَهُ وَ نَوْ مِكْ حِي الْمُ عَاسَمِ اللَّهِ بِالرَّسِلَ الْ يَفْ مَسِدِي مَا نَوْه عَلَى عَ مُكْسَمِياً مِب نِ مِكْ حِي الْمُ عَالَى اللَّهِ بِالرَّسِلَ الْمَا عِفْ مَسِدِي مَا نَوْه عَلَى عَلَى مُكْسَمِياً مَبِ اللَّهِ اللَّهُ عَلَى اللَّهُ عَلَى اللَّهِ اللَّهُ عَلَى اللَّهُ اللَّهُ اللَّهُ عَلَى اللَّهُ اللَّهُ عَلَى اللَّهُ اللَّهُ عَلَى اللَّهُ اللَّهُ اللَّهُ عَلَى اللَّهُ اللَّهُ اللَّهُ اللَّهُ اللَّهُ اللَّهُ اللَّهُ اللَّهُ اللَّهُ اللَّهُ اللَّهُ اللَّهُ اللَّهُ عَلَى اللَّهُ اللَّهُ اللَّهُ عَلَى اللَّهُ اللَّهُ اللَّهُ اللَّهُ اللَّهُ اللَّهُ عَلَى اللَّهُ الْمُعَالِمُ اللَّهُ الْمُؤْمِنِ اللَّهُ اللَّهُ اللَّهُ اللَّهُ اللَّهُ اللَّهُ اللَّهُ اللَّهُ اللَّهُ اللَّهُ اللَّهُ اللَّهُ اللَّهُ اللَّهُ الْمُؤْمِنِ اللَّهُ الْمُؤْمِنِ الْمُؤْمِنُ اللَّهُ الْمُؤْمِنِ الللَّهُ الْمُؤْمِنِ الْمُؤْمِنِ الْمُؤْمِنِ الْمُؤْمِنِ الْمُؤْمِنِ الْمُؤْمِنُ الْمُؤْمِنِ الْمُؤْمِنِ الْمُؤْمِنِ الْمُؤْمِنِ الْمُؤْمِنُ الْمُؤْمِنِ الْمُؤْمِنِي الْمُؤْمِنُ الْمُؤْمِنُ الْمُؤْمِنِ اللَّهُ الْمُؤْمِنِ الْمُو

More often, women (the socially alienated, historically) were considered responsible for the sex of their offspring especially in case of girls (the less desired by parents, traditionally!). A woman begetting just females could have been easily accused, abandoned or divorced!

## The Origin of Fetus in Islam and Science:

Scientifically, it is well established that both the father and the mother participate by their gametes to compose the first cell of the embryo, the zygote. The Holy Qur'an confirmed that both the male and female play an important role in the creation of the offspring:

O you men! surely We have created you of a male and a female, and made you tribes and families that you may know each other; surely the most honorable of you with Allah is the one among you most careful (of his duty); surely Allah is Knowing, Aware (Al-Hujurat, the Private Apartments, Qur'an Chapter 49: verse 13)

ى مَنْ أُو رِكَ دَ نْرِم مُ كُانَ قُلَ خَ أَنْ إِ سُانَ لِمَا الْهَّيُ الْمَا وَهُ عَلَى اللَّهِ عَلَى اللَّهُ عَلَى اللْهُ عَلَى اللَّهُ عَلَى اللَّهُ عَلَى اللَّهُ عَلَى اللَّهُ عَلَى اللَّهُ عَلَى اللْهُ عَلَى اللَّهُ عَلَى اللَّهُ عَلَى اللَّهُ عَلَى اللَّهُ عَلَى اللَّهُ عَلَى اللَّهُ عَلَى اللَّهُ عَلَى اللْهُ عَلَى اللَّهُ عَلَى اللَّهُ عَلَى اللَّهُ عَلَى اللْهُ عَلَى اللْهُ عَلَى اللَّهُ عَلَى اللْهُ عَلَى اللْهُ عَلَى اللْهُ عَلَى اللْهُ عَلَى اللْهُ عَلَى اللْهُ عَلَى اللْهُ عَلَى اللْهُ عَلَى اللْهُ عَلَى اللْهُ عَلَى اللْهُ عَلَى اللْهُ عَلَى اللْهُ عَلَى اللْهُ عَلَى اللْهُ عَلَى اللْهُ عَلَى اللْهُ عَلَى اللّهُ عَلَى اللْهُولِي عَلَى اللْهُ عَلَى اللّهُ عَلَى اللّهُ عَلَى اللّهُ عَلَى اللّهُ عَلَى اللّهُ عَلَى اللّهُ عَلَى اللّهُ عَلَى اللّهُ عَلَى اللّهُ عَلَى اللّهُ عَلَى اللّهُ عَلَى الللّهُ عَلَى الللّهُ عَلَى اللّهُ عَلَى اللّهُ عَلَى اللّهُ عَلَى اللّهُ عَلَى اللّهُ عَلِي اللّهُ عَلَى الللّهُ عَلَى اللّهُ عَلَى اللّهُ عَلَى الللّهُ

## Determination of Offspring's Sex in Islam and Science:

Each human cell (except gametes) contains 23 pairs of chromosomes in its nucleus (Diploid cells). Chromosomes are the carriers of hereditary characters, genes. Of these, both chromosomes in each pair are similar (homologous chromosomes) in 22 pairs. It is not so in the 23<sup>rd</sup> pair which determines the sex of the embryo or fetus. Cells of females have two similar chromosomes (XX) whereas those of males have two different chromosomes (XY). The gametes are called sex or haploid cells and contain half the number of chromosomes (i.e. sperms and ova). The cell divi-

sion leading to formation of such haploid cells is called meiosis (a halving division). The mother's meiosis gives an X-bearing ovum by default but the father's meiosis gives either and X or a Y bearing chromosome. If the mother's ovum is fertilized with an X bearing gametes coming from the father, then, there will be female, otherwise, there will be a boy. During conception, the female cell (egg) bearing X-chromosome fuses with male cell (sperm) bearing X or Y chromosome.

The father genetically determines the sex of the embryo. Actually, his sex chromosomes X and Y segregate into gametes. Formation of zygote bearing XY chromosomes would result in a male offspring, and that bearing XX chromosomes would result in a female offspring. The limiting factor is therefore, the Y chromosome, more precisely, the SRY (Sex-determining Region Y) gene within the short arm of the chromosome in the placental mammals and marsupials called the therians (Wallis, 2008). This intron-less gene encodes a transcription factor that is a member of the high mobility group (HMG)-box family of DNA-binding proteins. This protein is the testis determining factor (TDF), also referred to as the SRY protein, which initiates male sex determination. Mutations in this gene give rise to XY females with gonadal dysgenesis, Swyer syndrome (Stoicanescu et al., 2006). Translocation of part of the Y chromosome containing this gene to the X chromosome causes XX male syndrome. Whenever a functional SRY exists, it determines a male. Humans with one Y chromosome and multiple X chromosomes (XXY, XXXY etc.) are usually males. Individuals with a male phenotype and an XX (female) genotype have been observed; these males have the SRY gene in one or both X chromosomes, moved there by chromosomal translocation. (However, these males are infertile). Similarly, there are females with an XXY or XY genotype. These females have no SRY gene in their Y chromosome, or the SRY gene exists but is defective or mutated or another mutated gene. Experiments in human cells suggest that the mutations in CBX2 shut off SRY (Callaway, 2009; Isidor et al., 2009)

During gestation, the cells of the primordial gonad that lie along the urogenital ridge are in a bipotential state, meaning they possess the ability to become either male cells (Sertoli and Leydig cells) or female cells (follicle cells and Theca cells). SRY initiates testis differentiation by activating male-specific transcription factors that allow these bi-potential cells to differentiate and proliferate. SRY accomplishes this by up-regulating SOX9, a transcription factor with a DNA-binding site very similar to SRY's. SOX9 in turn up-regulates fibroblast growth factor 9 (Fgf9), which is necessary for proper Sertoli cell differentiation and pos-

sibly will stimulate the production of male hormones. Fgf9 then feeds back and up-regulates SOX9. SOX9 can also upregulate itself by binding to its own enhancer region. This is known as a feed-forward loop, where a gene product can feed back and increase its own expression. Once proper SOX9 levels are reached, the bi-potential cells of the gonad begin to differentiate into Sertoli cells. Additionally, cells expressing SRY will continue to proliferate to form the primordial testis. Otherwise, the embryo will develop into a female via mechanisms that are not fully understood. While this constitutes the basic series of events, this brief review should be taken with caution since there are many more factors that influence sex differentiation (Moniot et al., 2009; Clarkson and Harley, 2002). The father is considered (in the religious texts and in science as well) an important player in sex determination of the child and from the very beginning of conception. However, we find in the authentic Sayings of the Prophet that Allah, God (The All Mighty) determines to create the sex after 40 (Or 45) nights: From Hudhayfa in Al-Bukhari and Muslim state: "The angel is sent to the sperm and ovum drop after it has settled in the uterus for 40 or 45 nights and says, "Lord! Is it to be wretched or happy?" Then this is inscribed. Then he says, "Lord! Is it to be male or female?" Then this is inscribed..." (Muslim: Book 33: Hadith 6392).

لخدي لاق عبنا نأ يرافغلا ديساً نب قفيذح نع منيع حبراب محرلا يف رقتست المدعب قضطنا على كلما الاريع عبراب محرلا يف رقتست المدعب قضطنا على على الديعس وأ يقشأ اببر اي لوقيف قليل نيعبراو قسمخ وأ ببتكيو نابعتكيو نابعتكيف الوقيف نابعتكيف الو الميف دازي الف فحصلا عوطت مث مقزرو ملجأو مرشأو ملمع الو الميع حيحس) صقني الدو الميع حيحس) صقني

The previous Hadith describes a kind of knowing and determination of the sex of the fetus. Reconciling this piece of information with what is known in science (e.g. determination of the sex since the first moment, which is the formation of the zygote) needs more investigation. In Islamic faith, the information about the future of the fetus, like death, deeds, sustenance, livelihood are also in the knowledge of God. It can be hypothesized that the Angel just knows the sex at 40 or 45 nights even though it was determined from the beginning! The Hadith might intend to state the time at which the knowledge is revealed to angel. So, simply and possibly, it does not necessarily mean that sex of fetus is determined at this time. Besides, although the sex genetics of an embryo is determined at fertilization by the kind of sperm that fertilizes the ovum, there is no morphological indication of a sex difference until the seventh week, when the gonads (future ovaries and testicles) begin to acquire sexual characteristics (Moore, 1998) and Hadith might mean the crucial male and female phenotypes that are evident in the second half of week six (around 40 days).

The question, who is (or are) responsible(s) for the *to-tal* determination of the sex? Qur'an seems to talk about creation of the male and female offspring from the father's semen:

And that He created pairs, the male and the female \* From a drop (of seed) when it is poured forth (An-Najm, The Star, Qur'an Chapter 53, verses 45-46)

ِ وَهُ فُ طُنُ نِ مِ \* ىَ ثُنُ أُلْا أَو رَكَ قَلْ اِنْيَ جُو زَلِا وَلَا كَالَ خُ هُ أَنَ أَو وَ وَكَ قَلْ ال (45-46 مَجْنِلاً) يَ نَ مُ ثُتَ انْذِإِ

One might understand that (وهَ فَ عُلَّوُ ) is the semen of the father; however, by focusing on another verses, we realize that the meaning of this word is the zygote:

And certainly We created man of an extract of clay \* Then We made him a small seed in a firm resting-place \* Then We made the seed a clot, then We made the clot a lump of flesh, then We made (in) the lump of flesh bones, then We clothed the bones with flesh, then We caused it to grow into another creation, so blessed be Allah, the best of the creators (al-Mo'minon, The Believers, Qur'an Chapter 23, Verses 12-14)

مُث \* نِي ط نِّم قَالَس نِم نِاسِنِ إِلَّا اَنْ قَالَ خَ دُوَلَ وَ وَ مَا فَالُوا اَنْ قَالَ خَ مُوْ ثَانِ لِلَّ عَ مَ وَاَر قَ يِفَ قَ فَوْطُنُ وَالْ لَا عَ مَ مَ اللَّهُ وَلَا اَنْ قَالَ خَ فَ قَ قَ عَ ضُمُ مِلْ اَنْ قَالَ حَ فَ قَ قَ لَ عَ مَ مَ عَ عَلَا اَنْ قَالَ حَ فَ قَ قَ لَ عَ مَ خَ أَقُ لَ عَ مَ مَ عَ اللَّهِ عَلَا اَنْ وَ سَكَ فَ اللَّهِ عَلَا اَنْ وَ سَكَ فَ اللَّهِ عَلَا اَنْ وَ سَكَ فَ اللَّهِ عَلَا اَنْ وَ سَكَ فَ اللَّهِ عَلَا اَنْ وَ سَكَ فَ اللَّهِ عَلَا اللَّهُ وَ اللَّهُ عَلَى اللَّهُ وَ اللَّهُ عَلَى اللَّهُ وَ اللَّهُ وَ اللَّهُ وَ اللَّهُ وَ اللَّهُ وَ اللَّهُ وَ اللَّهُ وَ اللَّهُ وَ اللَّهُ وَ اللَّهُ وَ اللَّهُ وَ اللَّهُ وَ اللَّهُ وَ اللَّهُ وَ اللَّهُ وَ اللَّهُ وَاللَّهُ اللَّهُ وَلَا اللَّهُ وَالْمُولِقُولُ وَاللَّهُ وَاللَّهُ وَاللَّهُ وَاللَّهُ وَاللَّهُ وَاللَّهُ وَاللْمُولِلِلْمُ وَاللَّهُ وَاللْمُوالِمُولِلْمُولِلِلَ

Consequently, as can be understood from Qur'an, both father and mother seem to participate in determining the sex of their children.

## Participation of Mother in Sex Determination of Her Child:

In the light of the explanation in the previous section concerning the determination of sex notably the role of SRY on the Y chromosome, the question whether the father is the only player in the child's sex determination is not fully answered yet. As we realized at the end of the previous section, it seems that the mother plays also a role beside the father. The internal environment of the vagina for example the level of acidity can play a role as a sorting office of X-bearing gametes or Y-bearing gametes. Such factors must also be appropriate for the following genetic and biochemical pathway leading to the formation of testicle or ovaries. This needs further investigations to reveals the effect of the internal maternal environment on this cascade.

If the acidic environment characteristic of the woman's vaginal and uterine liquids dominates the basic environment characteristic of the man's seminal liquid, the baby would be a girl. On the contrary, a boy would be more probable (if the basic environment of the male's semen dominates the acidic environment of the female's environment like the vaginal fluids). Actually, the normal pH of vaginal fluid is between 3.8 and 4.5 (Moses, 2000; anonymous 1) whereas the pH of the male semen is typically basic, between 7.2 and 8.0 (anonymous 2). It seems, therefore, that the acidic environment of the internal environment (vagina, uterus...) of the woman enhances conception of girls in contrast to the basic environment of male, which enhances conception of boys. This needs more thorough investigation and in case of validation, again, it is an extra evidence that women also share along with men the determination of the sex of baby.

The authentic Sayings of the Prophet, Mohammad (PBUH), dictate that both male and female play a role in the determination of the sex of the offspring. If the male environment (e.g. basic) dominates over the female environment (e.g. acidic), there will be a boy and vice versa:

دنع المئاق تنك اللق 🎏 ملل لوسر علوم زابوت نع مالسلا لاقف دوهيلا رابحاً نم ربّح ءاجف 🏁 مللا لوسر مُل لاقف ،امنم عرصي داك ةعفد متعفدف ،دمحم اي كيلع عدو ويل القف المحلل الوسر اي لوقت الأ تلقف عفدت لاقف لَ سَ لَ اقف وعم دو عب 🎇 ولاا لوسر تك ن ف بهنذأب ضرال اريغ ضرالاً لُدَبَت موي سانلا نوكي ني أيدوهيلا ر سجل انود قمل ظل ایف مه 🎏 مل الوسر ل اق ف ؟ تاو امس ل او يدوه يا الله نور جامها عارقف لاق ؟ قزاج إسان الوأنمف لاق لاق نونال دِبك قدايز لاق ؟ تنجل انول خدي نيح م متفح ت امف لكأي ناك يذل ا قن جل رو ت مهل رحني لاق ؟ امرا على عمو اذغ امف ىمس ُت اميف نيع نم ل اق ؟ميلع ممبارش امف ل اق امفارطاً نم مملعي ال ءيش نع كاأسأ تئج و لاق تقدص لاق اليبسلس تُينَ م العَف اعمتجا اذاف رفص أ ةأرملاً ءام و ضيباً لجرلاً ءام عين م قارمل أين م الع اذاو ، ملل نذاب اركذا قارمل أين م لجرل الله عن م لجرل الله عنه من المرابع المراب عبن كناو تقدص دق ل عدوه على الق ملا نذاب اشن الحرالا نع اذه ين لأس دق ل 🎏 مل الوسر لاقف ،ب مذف فرصن امث هب ملل عن الله عن من عيشب ملع على الم و من عين الساس عنل ا 315). ضيحلا باتك يف ملسم حيحص)

It seems strongly that women effectively have a role in the sex determinations of their babies. In a study conducted on 740 women who first-time mothers, fifty-six percent of the women in the group with the highest energy intake had

sons, compared to 45 per cent in the least well fed cohort. Besides, the group of women who produced more males were also more likely to have eaten a wider range of nutrients, including potassium, calcium and vitamins C, E and B12 and astonishingly at least one bowl of cereal breakfast daily compared with those who ate less than or equal to one bowl a week! These surprising findings are consistent with a very gradual shift in favor of girls over the last four decades in the sex ratio of newborns. Actually, there is a reduction in the average energy uptake in advanced economies since the mid-1900s. The number of adults who skip breakfast has also increased substantially. While the mechanism is not yet understood, it is known from in vitro fertilization (IVF) research that higher levels of glucose, or sugar, encourage the growth and development of male embryos while inhibiting female embryos (Mathews, 2008). Therefore, the Sayings of Prophet Mohammad (PBUH) predates these findings with some 14 centuries; mothers "have their word to say" in the determinations of their offspring's sex!

This concept is reported also in other Sayings of the Prophet, where it is clear that the determination of the sex is a matter of competition of the father's seminal and the mother vaginal and uterine fluids:

يف عرت قارمل ان على ملك الله عبين تلاس امن ميلس ما نع فارمل كلف تأر مل الفلا الله ميلس ما نع قارمل الحلا تأر اذا كله ملك الوسر للقف لجرل عري ام اممانم لمو تكاف كلف نم تي حتساو مع لس ما تكاقف لست عتلف ن مبشل انوكي ني أن مف معن مال عبين للقف ؟اذه نوكي عالى عام المعان ا

ن مب ین ربخ از الق من الله یبنا از کالم نب سن نع مبشل اماً 🚟 مل الوسر ل اقف دو ميل او دع كلذ ل اق افن آلي ربج ةأرملاو ءام قبس اذاو مبشلاب بهذ ةأرمل اءام لجرل اءام قبس اذا نم عيجت ران سانلا رشحي عيش لوأو مبشلاب تبهذ لجرلا عام له أ ملك أي ءيش لو أو برغمل على إسانل رشحتف قرشمل لبق مثمللا لوسر كن أدمش الاقو ننمآف توح دبكو روث سأر منجلا ين امي إب او عمس ن إمن أو ت مب موق دو ميل ان إمل الوسر اي ل اق ينع مهلسو مهيل إشعباو ين أبخاف يف اوعقوو ينوت هب كب ،انديس نباو انديس اولاق ؟مالس نب ملل دبع ام لاقف ،او ءاجف ملك لوسر لاقف ،انريخ نباو انريخو ،انملاع نباو انملاع لعفي نأ هللا هذاعًا اولااقف !؟نوملستًا ؛ملسأ نإ متيأرًا 🎇 مهيل إ جرخف ،مالس نبا اي جرخ الاقف لعفيل ناك ام الكاند اولاقف ، ملل الوسر ادم حمن أدهشأو ، ملل الإمل النا من دهش الاقف كربخاً ملاً لاقف ،انلهاج نباو انلهاجو ،انرش نباو انرش وه لب حيحص يف مححصو ينابلألا) !؟تهب موق مهنأ مللا لوسر اي (1908 مقر دراوملا

Another hypothesis can be postulated concerning the interpretation of the previous Hadith. In case the fluid of man dominates the fluid of the women (العَفُ العَمِتِجَ الْخَلِفَ الْعَرِلَا تُعِينَ مَ مَلْلَا نَذَابِ اللَّذَا لَ لَجِرِلاا تُعِينَ مَ مَلْلَا اللَّهِ اللَّهِ عَلَى اللَّهِ اللَّهِ عَلَى اللَّهِ اللَّهِ عَلَى اللَّهِ اللَّهِ عَلَى اللَّهِ اللَّهِ عَلَى اللَّهِ اللَّهِ عَلَى اللَّهِ اللَّهِ عَلَى اللَّهِ اللَّهِ عَلَى اللَّهِ عَلَى اللَّهِ عَلَى اللَّهِ عَلَى اللَّهِ عَلَى اللَّهِ عَلَى اللَّهِ عَلَى اللَّهِ عَلَى اللَّهِ عَلَى اللَّهِ عَلَى اللَّهِ عَلَى اللَّهِ عَلَى اللَّهِ عَلَى اللَّهِ عَلَى اللَّهِ عَلَى اللَّهِ اللَّهِ عَلَى اللَّهِ عَلَى اللَّهِ عَلَى اللَّهِ عَلَى اللَّهِ اللَّهِ عَلَى اللَّهُ عَلَى اللَّهُ عَلَى اللَّهُ اللَّهِ عَلَى اللَّهُ عَلَى اللَّهُ عَلَى اللَّهُ عَلَى اللَّهُ عَلَى اللَّهِ اللَّهُ عَلَى اللَّهُ اللَّهُ عَلَى اللَّهُ اللَّهُ عَلَى اللَّهُ ع

Nevertheless, an old study conducted on rabbits failed to establish a clear correlation between the pH of the seminal fluid and the sex determination of offspring (Muehleis and Long, 1976). Further investigations on this issue are needed to rule on.

As *both* parents participate in determining the sex of children, Qur'an degrades the abominable attitude of girls begetting prevailing and still -to some extent- in the Arabic and generally in the less developed countries. Actually, girls begetting was considered a shame to be hidden and sometimes lead to horribly burying them alive!

He hides himself from the people because of the evil of that which is announced to him \* Shall he keep it with disgrace or bury it (alive) in the dust? Now surely evil is what they judge (An-Nahl, The Bee, Qur'an Chapter 16 verses 58-59).

الدُوسُ مُهُ هُ عَوَ كَلَظَى مَثِنُ اللَّهِ مُهُ دُوَ حَالًا رَّ شُهُ بَا دَاِ وَ وَ الْحَالَ وَ الْحَالَ وَ ا رَّ شُهُ بِ اَم عِولُس نَم مِوْقَ لُلَّا نَهِ عَرَا وَ تَ يَ \* مَي ظَكَ وَهُ وَ نومك حي ام عاس اللَّ بارتلا يف مسدي مأنوه على عائك سمياً مِب نومك حي الم عاس اللَّ بارتلا يف مسدي مأنوه على عائك سمياً مِب

In this respect, it should be notified that the scientific evidences and texts especially from Holy Qur'an and authentic Saying of the Prophet (PBUH) should be considered collectively in order to avoid misconceptions. The issue of determination of the sex of offspring is demonstrative. We saw that in the light of some scientific evidences (an X is taken by default from the mother and it is the father's sex chromosome that determines the sex, Y for a boy and X for a girl) and religious texts, the father determines the sex of the child, in the light of other texts, the father and mother compete to determine the sex of their child. Taking the whole texts altogether demonstrates that both the father and mother have a role; the father gives genetically the male or the female gamete, the mother, however, sorts by its internal environment (pH, nutrition...) male and female gametes and favors one over the other depending on parameters of the internal environment to be investigated furthermore. In conclusion, it seems evidently that both the father and the mother play a role in the determination of the sex of their children.

## **Conclusions and Perspectives:**

In this paper, convincing links between different aspects and concepts in Holy Qur'an and Honorable Hadith are made with the scientific discoveries in the field of genetics (extra-nuclear genetics, sex chromosomes and sex determination). Such links in genetics and other domains of sciences should be the focus of both religion scholars and scientists.

As also in your own selves: Will ye not then see? (AThariyat, The Winnowing Winds, Qur'an Chapter 51, Verse 21)

Religion provides a divine source of knowledge. It is interesting to look for science in religion and it must be equally interesting to base scientific research on authentic religious texts (e.g. Holy Qur'an and authentic Sayings of the Prophet, Sahih). Some further investigations in this respect can be followed up as for example more details on the sex determination of the human offspring and the mother's internal environment influencing the sex of children.

It is worthy to notice here that the holy texts should be considered collectively in an integrated procedure. We should not take scientific evidence and project it on just one text without considering the other texts. Actually, the determination of sex fall in this misleading manner. For long time and still many, think that only the father determines the sex of the human offspring. They based that on the scientific evidence that maleness-determining chromosome comes exclusively from the father. They conjugated this piece of scientific evidence with partial texts like:

And that He created pairs, the male and the female \* From the small seed when it is adapted (An-Najm, The Star, Qur'an Chapter 53, Verses 45-46)

ِةَ فُ طُّنُ نِهِ \* يَ ثُن ُ أُلْا أُو رَكَّ ذَلِا بِنْ يَ جُو َ زَلِا اَقَ لَ خَ مُ هَنَ أُو وَ فَكُ طُنُ نَ مُت ادَرِا عَنْ مُت ادَرِا عَنْ مُت ادَرِا

Where the word (وَهُ فَ طُّرُن) was interpreted as the male semen. Nevertheless when another text is examined, we realize that this word means the zygote rather than the male semen. It is this (وهُ فُ طُّرُن), that differentiates into the organs and systems of the organism (The human embryo) as depicted from the following verse:

And certainly We created man of an extract of clay \* Then We made him a small seed in a firm resting-place \* Then We made the seed a clot, then We made the clot a lump of flesh, then We made (in) the lump of flesh bones, then We clothed the bones with flesh, then We caused it to grow into another creation, so blessed be Allah, the best of the creators (al-Mo'minon, The Believers, Qur'an Chapter 23, Verses 12-14)

مَّ ثُمْ ثُ \* بِنِي طُ نِ مِّ قَالَ اس نِ مِ نِ اسْنِ اللَّا اَنْ قُلَ خَ دُوَ لَ وَ وَ مَ وَ هُ فَ طُرُنُ الْ اَنْ قُلُ خَ مُثُ \* نِي كُمَّ مِ رَارِقَ يِفَ وَفَ طُرُنُ وَ اَنْ لَ عَ جَ وَ وَ وَ وَ مَ وَ اَنْ قُلُ حَ فَ وَقُلْ عَ عَلَى الْ اَنْ قُلُ حَ فَ وَقُلْ عَ عَلَى اللَّهِ وَ اللَّهِ وَ اللَّهِ وَ اللَّهِ وَ اللَّهِ وَ اللَّهِ وَ اللَّهِ وَ اللَّهِ وَ اللَّهِ وَ اللَّهِ وَ اللَّهِ وَ اللَّهِ وَ اللَّهِ وَ اللَّهِ وَ اللَّهِ وَ اللَّهِ وَ اللَّهِ وَ اللَّهُ وَاللَّهُ وَ اللَّهُ وَ اللَّهُ وَاللَّهُ وَ اللَّهُ وَ اللَّهُ وَاللَّهُ وَاللَّهُ وَ اللَّهُ وَ اللَّهُ وَاللَّهُ وَاللَّهُ وَاللَّهُ وَاللَّهُ وَاللَّهُ وَاللَّهُ وَ اللَّهُ وَاللِّلِمُ اللَّذِي وَاللَّهُ وَاللَّهُ وَاللَّهُولِلِلْمُولِلِمُوا اللْمُولِلِيَا اللْمُولِيَا اللْمُؤْمِلُولُولِ وَاللَّذُولِ وَلَا

Other texts explain that it is a matter of competition between the reproductive fluids of both father and mother that determines the sex of the child:

يف عرت قارمل ان على الله على الله على الله على الله المنا معلى ما نع قارمل الخلذ تأر اذا كله ملى الوسر لاقف ل جرل عري ام الممانم للهو تلاق كلذ نم تي حتساو معلى ما تلاقف لست عتلف نإ مبشل انوكي ني أن مف معن الله على القف ؟ اذه نوكي الله على المعلى المعلى المعلى الله على الل

قعاسلا طارشاً لواً اماً لىاق على المال لوسر نا كلام نب سناً نع المأو ، برغملا على المال المرخت رانف المأول المال المال المالية على المال المالية على المالية على المالية المالية على المالية

حيحص يف هرحص وينابلأله) اهيل عزن لجرله عام فأرمله عام (1349 مقر عماجله) (1349 مقر عماجله

مالسلا لااقف دوهیل رابحاً نم ربّح ءاجف 🎏 مللا لوسر مل لاقف ،اهنم عرصي داك ةعفد هتعفدف ،دمحم اي كيلع عدوه على القف المحمل الوسر اي لوقت الأتلقف عفدت ن ا 🎏 ملل الوسر ل اقف ، مله أ مب ها مس عذل ا مساب مو عدن امن إ اكلأسأ تئج يدوهيل الاقف يله أهب عن أمس يذل دمحم يمسا عمساً لاق المحتشدح نإ ءيش كعفني المحمل الوسر مل لاقف لاقف ل س لاقف وعم دو عب 🌌 وله لوسر تك ن ف عن ذاب ضرالا ريغ ضرالاً لُاَدَبَت موي سانلا نوكي نيا يدوهيلا ر سجل انود قمل ظل ايف مه 🎏 ملل الوسر ل اق ف ؟ت او امسل او عدوه على الله نور جاممل عارقف لاق ؟ قزاج إسان لا لو أنمف لاق لاق نونلا يدبك قدايز لاق ؟ قنجل انول خدي نيح م متفح ت امف لكأي ناك يذل ا فن جل ارو ت مهل رحني لاق ؟ امرا على عمو اذغ امف ىمس ُت اميف نيع نم لاق ؟ميلع ممبارش امف لاق امفارطاً نم ممل عي ال ءيش ن ع كلأسأ تئج و لاق تتقدص لاق اليبسلس ن! كعفني لىاق .نالجر وأ لجر وأ يببن ال! ضرألها لهأ نم دحأ تُينَ م العَ ف اعمتجا اذإف رفصً ةأرملا ءام و ضيباً لجرلا ءام عُينَ م قارمل أين م الع اذاو ، ملل انذاب اركذا قارمل أين م لجرل الله عن م لجرل الله عن م لجرالا عبن كن إو تقدص دق ل عدوه على الق ملا نذاب اشن آلجرالا نع اذه ين لأس دقل 🎏 ملل الوسر لاقف ،ب مذف فرصن امث هب ملل ا عن الله عن من عن من عن الله عن عن الله عن عن الله عن 315). ضيحلا باتك يف ملسم حيحص)

Briefly, taking texts collectively lead to concluding that the father determines genetically the sex of the child while the environmental conditions including the internal environment of the mother and her nutrition play a role in sorting the gametes coming from the father (maleness gametes or those that carry Y chromosome from femaleness gametes or those that carry X chromosome). The internal parameters of the mother that play a role in sorting the male and female gametes need further investigations (e.g. pH, nutrition...).

## Acknowledgments

After ultimately thanking God, Dr. Sa'eed Rahbania as well as Prof. Hilmi Abdel-Hadi are deeply thanked for his critical and useful remarks.

## **References in Arabic:**

مى كالكال المرقال

1994. ركفال راد دنسمل دمحا ،لبنح نبا

نب اامرق أق عبط . ير اخبال حيحص ملل الله عوب أوراخبال المرق المرق المراف المراف المراف المراف المراف المراف المراف المراف المراف المراف المراف المراف المراف المراف المرافق ا

ىسوم نب قروس نب ىسىع نب دمحم ىسىع وبأ ، يذمرتلا يذمرتلا ننس . يملسل ا كاحضل انب

نيحيحصل الله كالع كردتسمل المل الله وبأ ،مكاحل المنيحيحصل المرادت كالما قبد المناهدة المناهد

مشيه قيق حت دواد يبأ ننس دواد وبأ ، ين التسجس ا على وألا ة عبطلا ، عيزوتلا ورشن لا و قعابطل لمقر ألا راد ميمت 2001

يئ اسن ل اننس نمحرل ادبع وبأ بي عش نب دمحاً ، يئ اسن ل ا . 1991 ، على أل الاعبطل التوريب ، قيم لعل ابتكل ار اد عربكل ا

،ركفىل راد مهلسم حيحص ايركز وبأ ،يقشمدل يوونلا 1995.

يملع عجرم) ةين أسلا رردل : قيتوبكن على قكبشل عقوم (قعام جلاو قنسل له أجهن على عقوب نيوبن الشيداح ألل قشوم http://www. فاقسلا رداقل دبع نب يول ع : ما على فرشملا dorar.net/enc/hadith

## -REFERENCES IN ENGLISH -

- Anonymous 1: Device and Method for Identifying and Treating Vaginal Affections". <a href="http://www.freshpatents.com/Device-and-method-for-identifying-and-treating">http://www.freshpatents.com/Device-and-method-for-identifying-and-treating</a> vaginal-affections-dt20070920ptan20070218132.php. Retrieved 2007-10-18.
- Anonymous 2: SEMEN ANALYSIS http://www.uhmc.sunysb.edu/urology/male\_infertility/SEMEN\_ANALYSIS.html. Retrieved 2007-10-18.
- Birky, C. W. (1994). Relaxed and Stringent Genomes: Why Cytoplasmic Genes Don't Obey Mendel's Laws. *J. Hered.* 85 (5) 355-365.

- Callaway, E. (2009). Girl with Y chromosome sheds light on maleness. NewScientist 2704
- Clarkson, M. J., Harley, V. R. (2002). Sex with two SOX on: SRY and SOX9 in testis development. *Trends in Endocrinology and Metabolism*, Volume 13, Issue 3: 106-111.
- Glanze, W. (Ed.). (1996). The signet Mosby medical encyclopedia (revised edition). New York: Penguin Books Ltd.
- Isidor, B., Capito, C., Paris, F., Baron, S., Corradini, N., Cabaret, B., Leclair, M. D., Giraud, M., Martin-Coignard, D., David, A., Sultan, C., Le Caignec, C. (2009). Familial frameshift SRY mutation inherited from a mosaic father with testicular dysgenesis syndrome. *J Clin Endocrinol Metab*. Sep; 94 (9): 3467-71.
- Mathews, F. (2008). Proceedings of the Royal Society B, vol 275: pp 1661-68.
- Moniot, B., Declosmenil, F., Barrionuevo, F., Scherer, G., Aritake, K., Malki, S., Marzi, L., Cohen-Solal, A., Georg, I, Klattig, J., Englert, C., Kim, Y., Capel, B., Eguchi, N., Urade, Y., Boizet-Bonhoure, B., Poulat, F. (2009). The PGD2 pathway, independently of FGF9, amplifies SOX9 activity in Sertoli cells during male sexual differentiation. *Development* 136 (11):1813-21.
- Moore, K. L. (1998). The Developing Human, 6th edition (Saunders).
- Moses, S. (2000). Vaginal Fluid pH. Family Practice Notebook, LLC. http://www.fpnotebook.com/GYN78.htm. Retrieved 2007-02-04.
- Muehleis, P. M., Long, S. Y. (1976). The effects of altering the pH of seminal fluid on the sex ratio of rabbit offspring *Fertil Steril* 27(12):1438-45.
- Stoicanescu, D., Belengeanu, V., Amzar, D., Popa, C., Hrubaru, N., Rosianu, A. (2006). Complete Gonadal Dysgenesis With XY Chromosomal Constitution. Acta Endocrinologica (Buc) 2 (4): 465–70.
- Wallis, M. C., Waters, P. D., Graves, J. A. (2008). Sex determination in mammals - Before and after the evolution of SRY. Cell. Mol. Life Sci. 65: 3182.

# Contribution of Unani Physicians in Child Health Care with Special Reference to Al Qanoon Fil Tib

Mohd. USMAN\* Shamim IRSHAD\*\* Wasi AKHTAR\*\*\*

- \* Lecturer Deptt. of Tahaffuzi wa Samaji Tib Jamia Tibbiya Deoband, GT Road Saharanpur
- \*\* Lecturer Deptt. of Ilmul Advia Jamia Tibbiya Deoband
- \*\*\*Lecturer, Deptt. of Moalejat, Jamia Tibbiya Deoband

e-mail: mousman2010@gmail.com, siazmi@gmail.com, drwasiakhtar@gmail.com

## - Summary -

Infants constitute 2.92 percent of the total population in India. Of the 140 million children born each year in the world, 90 percent are in the third world. From the time of birth, 20 to 30 percent of babies are under weight. That makes them vulnerable to infection and disease. About 50 percent of total infant mortality occurs in the first month of life. The first week of life is the most crucial period in the life of an infant. In India, 50 to 60 percent of all Infant death occurs within the first month of life. Of these, more than half may die during the first week of birth. This is because the new born has to adopt itself rapidly and successfully to an alien external environment. Unani physicians described in detail about the child health care, Avicena in Al Qanoon Fil Tib described regimens for infant from birth to the time they begin to stand he also told about the regimens for lactation and weaning. Abu Bakar Bin Zakria Razi in Kitabul Mansoori described the different procedures about the neonatal care and post natal care. He also described about different procedures for easy and safe delivery. In kitabul Mukhtarat there is also a good detail about child health care. There are a lot of Children's diseases like Diarrhoea, Constipation, Anaemia, Stomatitis etc which can be easily treated by our physicians. This is the need of time to focus the attention on child health care along with the recommendation given by our physicians. Rest will be discussed in full length paper.

Key Words: Child health Care, Unani, Avicena

#### Introduction

Child Health is an important issue and it is the basic need of the community. This section focuses on children in the age group 0-14 years. This is the most important age group in all societies, not because they constitute about 40 percent of the total population, but because there is a renewed awareness that the determinants of chronic disease in later life and health behaviour are laid down at this stage. Family influences and education are the highest importance, and these experiences ultimately, the pattern of their life- styles, occupational skills, and even political attitudes and leadership. The childhood period is also a vital period because of the so called socialization process, that is, transmission of attitudes, customs and behaviours. In addition, of course, they are vulnerable to disease, death and disability. (1)

It is customary to divide the child hood into the following age-period Infancy (up to one year)

- 1. Preschool age
- 2. School age

Infancy further classified into Neonatal period (first 28 days of life) and Post natal period (28th days to 1 year).

## **Management of Infancy**

Infants constitute 2.92 percent of the total population in India. Of the 140 million children born each year in the world, 90 percent are in the third world. From the time of birth, 20 to 30 percent of babies are under weight. That makes them vulnerable to infection and disease. About 50 percent of total infant mortality occurs in the first month of life. The first week of life is the most crucial period in the life of an infant. In India, 50 to 60 percent of all Infant death occurs within the first month of life. Of these, more than half may die during the first week of birth. This is because the new born has to adapt itself rapidly and successfully to an alien external environment. (2)

Unani physicians described in detail about the child health care, Avicena in Al Qanoon Fil Tib described regimens for infant from birth to the time they begin to stand

he also told about the regimens for lactation and weaning. Abu Bakar Bin Zakria Razi in Kitabul Mansoori described the different procedures about the neonatal care and post natal care. He also described about different methods for easy and safe delivery. (5) In kitabul Mukhtarat there is also a good detail about child health care. According to the Auther of Kamil-us-sana good songs have soothing affect on children same as on adults and provide relief to the minor pains due to physical activity as well as induced the sleep. (7)

According to Avicena and Jurjani, when an infant of equable temperament is born the umbilical cord should be cut, leaving the distance of four fingers from the umbilicus and it should be tied with a soft, clean and lightly twined woolen thread so as not to hurt baby, and that a piece of cloth soaked in olive oil should be placed upon it. (8)

He also advised the physicians to dust the umbilicus with a fine powder made of equal part of turmeric, dragon's blood, sarcocolla, cumin, rock moss, and myrrh.

Eye should be wiped regularly with material like silk. The bladder should be pressed to facilitate the voidance of urine, after these, hands should be stretched out as to meet the knees. The head should be covered with a turban or a properly fitting cap. The sleeping arrangement for the infant is must be made in a room which is moderately airy but not cold. During sleep the head should be at higher level than the rest of the body. And care should take that there is no twisting of neck, extremities and the back.

## Bathing care of infant

While giving bath, the nurse should hold the infant in the right hand by placing its chest and not its belly over her left arm and its back should be gently and softly supported by the palm of the two hands and its head by the two legs. In summer, the infant should bath with water of moderate temperature and in winter with moderately warm water. The best time for bathing of infant is after a long sleep. It should be advised to take bath two to three times a day and care should be taken to prevent water from getting into the ears.

## Care of skin

The face and skin of the baby should be cleansed as early as possible with saline water so as to tone up the skin and set the features in order to improve the astringency of saline. Care should be taken to prevent the saline entering into the baby nose and mouth. The skin needs hardening

because the body of a newly born baby is warm and delicate and anything which comes in contact with it feels cold and rough. (9) The nostrils should be cleansed with the tip of little finger, the nail of which has been properly trimmed. A little of olive oil should also be dropped in eyes.

In order to dilate the anus the little finger should be used. Special care should be taken to protect the baby from chills. When the cord separates as is generally the case in three four days, the navel should be dusted with the ashes of oyster shell, burnt tendon of calf's heel or burnt zinc dissolved in alcohol.

## **Instruction of Infant Feeding**

Infant feeding is an important factor for the maintenance of Child health. Breast feeding is the most suitable, economic, nutritious, sterile food for infants and possesses anti infective property. Breast milk can constitute a complete diet for a child during 0-6 month of age.

According to Avecina and other Unani Physicians baby should fed as far as possible on mother's milk as it is nearest to the blood from which the baby has grown up. The blood in mother's breast is converted into milk. This is beneficial to the baby and more acceptable to its constitution. (3) (4)

Breastfeeding in the binging should be given only two or three times a day and large feeds avoided especially during first few days. It would be better to give the baby a little pure honey before the initial feed. (3)(6)

Unani physicians also tell about the qualifications for a good wet nurse. They also give the method of testing the quality of breast feed milk and also told about the different method of improving the quality of milk.

#### Contribution in the treatment of diseases

In the treatment of infants the first consideration should be to the management of the wet nurse. Thus if the nurse is suspected of plethora, cupping or venesection should be carried out. When there is a predominance of some humour in the blood, appropriate measure should be taken to eliminate it. Constipation, diarrhoea, ascent of vapour to the head, disturbances of respiratory system and abnormalities of temperament should be corrected by regulating the food and drinks of the woman suckling the baby. If it is desired to give the purgative or emetics then baby should be nourished that day by some other woman.

There are a lot of Children's diseases like Diarrhoea, Constipation, Anaemia, Stomatitis, teething, constipation,

Gingivitis, convulsions, rigidity, coughs, Dysponea, Stomatitis, discharging ears, Ears ache, Meningitis, Hydrocephalus, Corneal ulcer, Fevers, Colic, Excessive sneezing, Multiple boils, Umbilical hernia, Inflammation of the navel, Insomnia, Hiccup, Excessive vomiting, Nightmares, Inflammation of throat, Weak digestion, Abnormal snoring, Infantile convulsions, Prolapsed Ani, Intestinal Worms, Intertrigo etc These diseases if cured by the recommendation given by Unani physician which have the lesser side effect and provide the more protection to the children. It reduces the infant mortality rate and boosts the immunity level of children

#### Conclusion

The recommendation given by our physicians about the antenatal, postnatal and infant care plays a pivotal role in the child health care. It reduces the infant mortality and maternal mortality and thus helpful in the maintenance of health status of community. Unani physicians also told about the qualifications for a good wet nurse. They have also given the method of testing the quality of breast feed milk and told about the different method of improving the

quality of milk. Thus there is a great contribution of Unani physicians in the child health care system.

It is the need of time to focus the attention on child health care along with the recommendation given by Islamic physicians.

#### - REFERENCES -

- Gupta MC, Mahajan BK. Text Book of Preventive and Social Medicine, Jaypee Publication New Delhi 3<sup>rd</sup> edition2003; Page no. 524
- Park. E. Text Book of Preventive and Social Medicine, Jabalpur Banarsidas Bharat 18th edition 2005; Page no. 659
- Ibne –Sina, Al-Qanoon fil- Tib (English Translation), Jamia Hamdard, New Delhi, 1993 Page no. 251
- Tabari AABS. Firdausul Hikmat Fit-Tib. (Urdu translation) Deoband: Faisal Publication; 2002: Page No.42,43
- Al Razes AMBZ Kitabul Mansori (Urdu translation) CCRUM New Delhi,1991, 180-181
- Baghdadi Ibn Hubal Kitab al- Mukhtarat Fit- Tib (Urdu translation) CCRUM New Delhi 2005 Page No 181-188
- Majoosi ABA. Kamil-us-Sana' Idara Kitab-us-Shifa New Delhi Volume 2<sup>nd</sup> 2010 Page No. 69-74
- Jurjani SI. Tarjumah Khawarzam Shahi V. 2<sup>nd</sup> Idara Kitab-us-Shifa 2010 Page No. 149-152

## Subconjunctival Hemorrhage in the Most Famous Eye Islamic Medical Books

Abdul Nasser KAADAN \*, Mohammad Al HEREK \*\*

\* M.D. Ph D, Chairman, History of Medicine Department, Aleppo University, Aleppo-Syria.

The President of ISHIM (www.ishim.net). e-mail: a.kaadan@scs-net.org

\*\* M. D. Doctorate stage Student, of History of Medicine, Institute for the History of Arabic Science, Aleppo University, Aleppo, Syria. e-mail: d-alherk@SCS-net.org.

## Summary

Subconjunctival hemorrhage is one of the most important disease affecting the conjunctiva, which occur as a result of eye trauma or any other reason leading to high pressure within the conjunctival vessels, bleeding under the conjunctiva which may include the entire conjunctiva.

The objective of this research is to highlight the most important achievements and knowledge of the ancient Arab physicians about this disease, and the diagnosis of this disease and accurate description in addition to the knowledge of its causes, predisposing factors, and techniques of treatment. Key words: Child health Care, Unani, Avicena

Key Words: Subconjunctival Hemorrhage, History of Ophthalmology, Ophthalmology in Islamic Medicine

#### Introduction

Subconjunctival hemorrhage is considered to be one of the most famous diseases of the anterior segment of the eye, which affects the conjunctiva. We will talk about this disease depending on the most famous eye Medicine books in the Arab medical heritage and Islamic, Arab and Muslim physicians gave an accurate description of signs and symptoms of this disease depending on the patient complaint to what he feels, and through observation of changes that occur in the eye. They were excelled in the treatment of this disease, either pharmacological and surgical treatments, or both.

## **Symptoms and Signs:**

Hunain Ibn Ishaq mentions in his book of the ten articles about eye the symptom of the Subconjunctival hemorrhage is the blood in the conjunctiva, saying: (It is blood which pours out in the conjunctiva and caused by veins rupture that is in it and more than that can only be caused by a hit) (1).

Thus he explains that trauma is a reason of Subconjunctival hemorrhage that leads to rupture of veins and inflow of blood in the conjunctiva.

But at-Tabari attributes Subconjunctival hemorrhage reason to the inflow of blood to the conjunctiva caused by swelling of blood vessels. In his book, Fardoos Al Hekmah he says: (Subconjunctival hemorrhage is blood that pours out in the conjunctiva caused by veins bulge) (2).

Then he mentions three reasons for the Subconjunctival hemorrhage, saying: (This flush is caused by one of three reasons, 1) a blow or shock or stone that rupture fine veins in the conjunctiva, and cause running out of blood to the surface of the conjunctiva and stays under the membrane on the layer. 2) The second reason is the blood running from the head or from other organs to the eye then this reddishness appears in the conjunctiva. 3)The third reason is the reticular layer throwing of blood from some veins which are in it to conjunctival layer and that will be from common veins among them) (3).

On the other hand al-Rhazes mentions in his book» AL-Hawi», two reasons lead to Subconjunctival hemorrhage: conjunctiva perforation with the vessel, or rupture of blood vessels says: (it is blood which pours out in the conjunctiva and then rupture the veins in it, it is two kinds, one ruptures the conjunctiva with it, and other doesn't rupture it indeed but some veins, which caused by hit or something like that) (4).

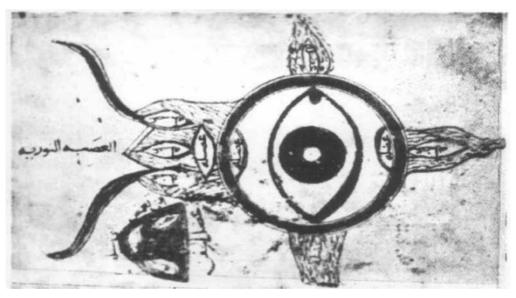
But Ghaafiqi explains the Subconjunctival hemorrhage causes more than the others and adds, saying: (the third occurs without any reason suddenly, and this is caused by the warm blood that pours out into conjunctiva, and perhaps it occurs as a result of a severe ejaculation or cough, or may be severe in the individual from the abscess) (5).

Concerning signs and symptoms Khalifa ibn Abi Al mahasen Al halabi mentions in his book Al-Kafi fi Al-kuhl as follow: (sign is: you see a spot of soft red blood or black old seen in the conjunctiva, may be caused by some of the

for-mentioned reasons, it may be non-pain, no tears in the eye, and may be followed by that, and may presents suddenly) (6).

And about the reason he says: (it happens as a result of some clear reasons or from a severe ejaculation or after difficult birth, or the boiling of blood in the veins, may occur from the explosion of outlying or severe cough) (7).

While Al-Qaisi in his book "Result of Thinking" sums up the symptoms and signs saying: (its signs: you see a congested blood in the eye) (8).



ANATOMY OF EYE.(1). Hunain Ibn Ishaq mentions in his book of the ten articles.



ANATOMY OF EYE.(2). Hunain Ibn Ishaq mentions in his book of the ten articles.

#### **Treatment**

Hunain Ibn Ishaq suggests medication in his book of ten articles as follows: (dropping in the eye with hot culver blood or pigeon blood, hot woman milk, with powder frankincense or salted water, and poultice eye by water cooked with dry oregano and hyssop, if there is tumor in the eye, band it with bandage taken from raisins Persians skim mixed with honey water or vinegar, if the tumor doesn't decompose, mix with it powder radish, if it doesn't decompose, mix with it pigeons rubbish) (9). By that he mentions group of items of plant and animal medicines.

While at-Tabari in his book Fardos Alhekmah says: (to treat Subconjunctival hemorrhage by dropping of pigeon's blood at its slaughter with a bit of Frankincense) (10).

But al- Mawsili's medication for Subconjunctival hemorrhage is related to its symptoms, signs and reasons, he says: (Eye should be initiated and instilled by hot pigeon's blood, and stretching it with bandages, and if you do that it is enough, if the problem progressed and the eye got some pain, bleed its place and start to open cephalic, and scraping red arsenic with woman milk, and distill from it three drops in the eye in morning and in evening. If there is rupture it should be treated by egg yolk with rose oil, and don't loose the bandages on the eye, and tell the patient to avoid shouting, carrying heavy objects, and easier to nature, this is convincing. And not need him to something else) (11).

In this way al-Mawsili has placed tips and instructions for patients injured during the Subconjunctival hemorrhage of the eye taken for treatment so that speeds up recovery.

While Ibn Sina separates regarding medication between primary Subconjunctival hemorrhage and advanced Subconjunctival hemorrhage at a late time Here. he says: (dropping pigeons blood upon it, or turtledoves, or wild doves, in particular under the feathers, if it was in the starting mixed with something, such as clay, known Bakimulya, and Armenian mud. while at its end, it should mix with analysts even arsenic with sealed mud, it may treat with woman milk mix with Frankincense, and salt water..) (12).

Al- Ghafiqi links the treatment with occurrence of tumor or not, says: (The remedy for that if you are cautious of a tumor that it should start to open cephalic vein, and drip in the eye healthy woman milk, if reddish, swelling, and blood are excess, then drip in the eye albumin and band with protective thing. If the tumor doesn't have impact, then it must be dripped in the eye at beginning woman milk, or blood of chicks getting of small feathers which grow under the wing) (13).

Here is the Khalifa Ibn Abi Almahasen al-Halabi mentions the following pharmaceutical vocabularies: (Fenugreek, cumin, Frankincense, sour pomegranate juice, women milk, whichever as dripping, milk cheese as bandages, Parsley Alofsntin if crushed, and screwed in linen cloth and immersed in boiling water, and used as poultice of the eye, the blood come out and becomes in that rag even if it was squeezed the blood will run off, al-khelaf fruit and its water as bandage, purslane with honey a bandage) (14).

While Al-Qaisi in his book "Result of thinking" mentions most of the above-mentioned pharmaceutical vocabularies, but at the beginning of treatment he puts alternative to bleed if patient's age did not help that is the cupping, and he says: (if you afraid of tumor that you bleed it when patient's age help, otherwise you should cup him, and drip in the eye albumin, and band it from outside to prevent tumor..) (15).

#### Results

Through this research (Subconjunctival Hemorrhage in the most famous eye Medicine books in the Arab &Islam medical heritage) we conclude the following results:

- 1. The Arab and Muslim scientists spoke about Subconjunctival hemorrhage that occurs as a result of tearing or breaking contact conjunctiva caused by a trauma and this is what we found in modern medical literature and the same expression (16).
- They mentioned also that Subconjunctival hemorrhage may be brackish due to difficult childbirth or severe coughing, and the explanation is the high pressure inside the blood vessels in the conjunctiva, which may bleed as a result of this, and this is also true and supported by modern medical literature (17).
- Ghafiqi mentioned that The Subconjunctival hemorrhage may occur without reason and this is also true there may be bleeding under the conjunctiva alone and without any convincing reason.

#### Conclusion

The above mentioned about subconjunctival hemorrhage in the ophthalmology Arabic Islamic medical books was correct and accurate from the point of view causes, symptoms, signs and treatment.

It is a disease which might happens without a definit cause, or due to high pressure inside the conjunctival blood vessels or conjunctival trauma, and the management is to treat the cause of subconjunctival hemorrhage and the hemorrhage it self to make hemorrhage resolving and disappearing.

## - REFERENCES -----

- IBN IS HAQ, Hunain , 1928, The ten Treatises on the eye, Emer Print press, Cairo, P.127
- 2. TABARI , Ali Ibn Rabban , 1958 , Firdaws al-Hikma ¸aktal , Berlen , P162
- TABARI, Ali Ibn Rabban , 1990, Al-Mualaga al Buqratiyya, Germany, Frankfort University, Institute for the History of Arabic and Islamic Science, P 205.
- AL Rhazi Abo Baker Mohamad Ibn Zakarya, 1995, Al-haui in Medicine, 1<sup>st</sup> edition, print house of Ottoman encyclopedia, Hydar Abad, P203.
- GHAFIQI, Mohamad ben Qasom ben Aslem, 1990, The guide in eye medicine, General Administration for Publication, Al Malek Soud City for Technical Science, Saudi Arabia, P 336.
- Al HALABI, Kalifa ben Abil-Mahasen, 1990, Al Kafi Fee Al Kouhel, Esico, Saudi Arabia, P 192.
- Al HALABI, Kalifa ben Abil-Mahasen, 1990, Al Kafi Fee Al Kouhel, Esico, Saudi Arabia, P 192.
- AL QAISI, Abo Al Abas Ahmad ben Othman ben hibat Allah, 1998, Result of thinking, P52.

- IBN IS-HAQ, Hunain, 1982, The ten Treatises on the eye, Emer Print press, Cairo, P. 182.
- TABARI, Ali Ibn Rabban, 1958, Firdaus al-Hikma, aktal, Berlen, P. 167-168.
- 11. MAWSILI, Ammar Ben Ali, Almontaheb, Obekan, S.A.K., P. 50-51.
- IBN SINA, AbO Ali Al Houssin, the Law in Medicine, (( Al Qanun )), V2, Beirut, P, 215.
- GHAFIQI, Mohamad ben Qasom ben Aslem, 1990, The guide in eye medicine, General Administration for Publication, Al Malek Soud City for Technical Science, Saudi Arabia, P 336.
- Al HALABI, Kalifa ben Abil-Mahasen, 1990, Al Kafi Fee Al Kouhel, Esico, Saudi Arabia, P. 195.
- AL QAISI, Abo Al Abas Ahmad ben Othman ben hibat Allah, 1998, Result of thinking, P, 52.
- 16. KANSKI Jack J., 1993, Clinical Ophthalmology.  $3^{rd}$  ed. Butterworth. Heinermann Ltd., LONDON , P80.
- DANIEL Vaughan, TAYLR Asbury, PAUL Riordan, Eva, 1992, General Ophthalmology, thirteenth Edition, Appleton and lange, U. S. A., 467 pages.

# Oral Hygiene and Miswak: in the Light of Graeco- Islamic Medicine

Ahsan ILAH\*, M. Saad A. KHAN\*\*, Q. Hasan LARI\*\*\*

- \* Ahsan Herbal Care, Venous Tower, Near Jamia Urdu, Medical Road, Aligarh, India. e-mail: ahsanilahiamu@gmail.com
- \*\*Dept. of T.B. & Respiratory Diseases, JNMC, AMU, Aligarh, India.
- \*\*\*Dept. of Kulliyat, State Takmil-ut-Tibb College, Lucknow, India.

## Summary

Healthy set of teeth is an indicator of good health because oral cavity is the mirror, which reflects general health. General health and oral health are inseparable. Poor oral health can have profound effects on the quality of life and general health can be affected by the infections around the teeth. Eating Pan and Gutkha or other tobacco preparations, excessive alcohol intake, smoking use and poor dietary practices are the common social custom nowadays. They immensely affect the oral health. Therefore, cleaning of mouth is very essential for Hifzan-e-Sehat (preservation of health).

Key Words: Oral Hygiene, Miswak, Graeco (Unani)-Islamic Medicine.

#### Introduction

Healthy teeth are the responsible of health and they beatify the personality as well [1]. According to Tabri, There are many advantages which can't be achieved without teeth. For example, when the teeth are fallen, the tongue slips out of limits, the saliva begins to flow out with automation and the words cannot be pronounced properly when someone talks. If the molar teeth are fallen out, the roundness of face is defaced, cheeks became squeezed and the hurdle begins to grow during talking especially in case of hastily talk [2].

Usually mouth harbors millions of microorganisms that, under favorable conditions, can cause infection in oral cavity and surrounding areas. Oral hygiene is highly efficient for the protection health. Poor oral hygiene results in a bad breath which hampers health and personality. Therefore, one should be punctual in using his Miswak. There are a variety of basic norms and principles in the Tib (Unani Medicine) as well as in the Islamic literature, which may be exercised easily by common people to maintain a high standard of oral hygiene. In present paper, we have reviewed the importance of oral hygiene, causes and solution of bad breath, Islamic concept of oral hygiene, role and advantages of Miswak in maintenance of oral hygiene, Different Types and timings of Miswak

and few other important norms for teeth/oral cavity which prop up the oral hygiene.

## **Oral Hygiene**

Oral hygiene means more than good health. It is integral to general health and essential for wellbeing [3]. Eating Pan leaves smeared with lime and with or without tobacco is a common social custom [4]. General health risk factors such as excessive alcohol intake, smoking or other tobacco use and poor dietary practices also affect oral health [3].

After eating food the surface of teeth becomes covered with a layer of sugar in which harmful bacteria grow and multiply. This layer is called plaque. [5] Regular brushing of the teeth, twice a day and flossing will prevent the deposition of plaque [6]. The bacteria produce substances, which rot the teeth and infect the gums [5]. Dirtiness and decay of teeth results in indigestion which spawns many maladies [7]. This could be avoided by brushing teeth regularly after meal [5].

#### **Bad Breath**

Usually the bed smell of mouth is the result of poor hygienic condition of teeth and constipation [6,8]. Smoking

makes this worse [9]. Bad breath can be caused by disease or infections of teeth, gums and mouth. Most people have bad breath in the morning because, saliva got no exchange during sleep [10]. Spicy foods [6] such as garlic and onion can cause bad breath [10]. Oral care and proper brushing of teeth remove bad breath [9]. The teeth should be cleaned after taking meal. If teeth are not cleaned properly, food particles in between teeth and gums get spoiled. Therefore, particles should be removed by Khilal (tooth picking). The rinse must be done properly and the teeth should be rubbed by finger [11-13].

Fried cheese in olive oil, fried lentils and chewing of fresh or dried coriander remove the bed smell developed due to eating of garlic and onion [14]. Use of vinegar and chewing of cardamom, leaves of basil, dry cumin seeds, mint and liquorices are effectual in the removal of bad breath [8,14]. Mouthwash, mouth sprays and flavoured chewing gum can make the breath odour better for a while [10]. Cleaning the teeth regularly is a good way to help prevent tooth decay and bad breath [15].

## Islamic Concept of Oral hygiene

The Holy Quran proclaims," verily Allah (SWT) love those who turn unto Him and love those who have a care for cleanliness" [16]. The Prophet Mohammad ملك على المال الم

- I. "When you perform ablution, rinse your mouth" [18].
- II. "Rinse your mouth after drinking milk, because it contains fat" [18-19].

دي لَ وَلَا انتْ تُي قُشَمُ دُلا مِهِ الربا نِب نمح لِلا دبع انشدح نب وَلَلا دِنْ اَلْ انتْ مِلْ سُمُ نب نب وَلَلا دِنْ مَ انتْ مِلْ سُمُ نب مَلْ الله عَلَى عَازَ وْ أَلْلا انتْ مِلْ سُمُ نب مَلْ الله على عَبْنُ الله عَلَى اللهُ عَلَى اللهُ عَلَى الله عَلَى الله عَلَى اللهُ عَلَى

- III. "Clean your gums from food and brush your teeth" [18].
- IV. "Purification of one's mouth is an act that is pleasing to the Lord" [18,20].

على الله دبع نب دُمَّم َ حُمُو وَ هَدَعْس َم نب دُيَمُ ح انربخاً عيباً نب نمحرل ادبع عن ثدح لاق عُي َر رُز نب وهو دي رَي نع عين شدح لاق عُي رَرُز نب وهو دي رَي نع عيب الله عن الله عن عَمْس للله عيباً عين شدح للله قي يت على الله عن مَ مَ فُل لِلهُ وَ مَ مُ مُ لُك اَ وَ الله الله على الله عل

V. Prophet Mohammad הלוש פיבול שלט ) said, "If I were not afraid to burden my Ummah (Muslim com-

munity), would make Miswak an obligation before each Namaz" [21].

يباً نع "كِلاَم انربخاً لِاق فَ سُوكِي نب ِهَ لِللا دبع انشدح تَنَا هنع هللا يضر عَرَّ عِرَرُه عِباً نع جَرَرْعَ الله نع دان زّلا قَ شُ اَ نَ اَ اللَّولَ لِلاَق ملسو هيلع هللا علص ِه لللا للوسُر لك عم كاو سلاب مُهُت رَمَ الله سانلا علع وأيتَّمُ العلاعِ على عَلْمَ عَلَى الْعَلَى عَلَى عَلَى عَلَى عَلَى عَلَى عَلَى عَلَى عَلَى الْعَلَى عَ

## Miswak and Tooth Brush

Importance of Miswak/brushing of teeth is well known nowadays. Indians are very particular about oral hygiene. Many people in the countryside use twigs of Neem tree (Azadirachta indica) as a toothbrush [4]. Brushing or cleaning teeth, at least once a day maintains good hygiene [9].

Apart from spirituality, Miswak also helps in keeping the mouth clean. According to American scientists Tooth Brush (Miswak) kills 80% bacteria after a single use [18,22]. World Health Organization (WHO) recommended use of Miswak in 1986 [23]. Miswak should be done at morning. Soft Miswak of Neem (Azadirachta indica) or Babool (Acacia arabica) is more beneficial [12]. Miswak wood should be a little bit bitter in taste and a balance is required to be maintained in the process. Using Miswak in balanced way provides Jila (shining and cleaning), Quwat (strength) to the teeth and gums, freshness in mouth, light headedness, lightness in Fam-e-Meda (cardiac end of stomach) and teeth never become carious. Exercise, Miswak, gargle and periodic use of water are helpful in clearance of Fuzlate Badan (morbid material) [14]. Rinse mouth and tooth brush thoroughly after brushing and place brush where it will get air to dry [15]. Cleaning of mouth is very essential for Hifzan-e- Sehat (preservation of health). Therefore, one should be punctual in using his Miswak [24]. It is better to use fresh Miswak every day.

## Advantages of the Miswak

- a) One Hadith exhorted that Miswak cure every malady except death [25].
- b) Miswak cleans mouth [25-28], strengthens the gums [25-26,28] and prevents tooth decay.
- c) It assists in eliminating toothaches [26] and prevents further increase of decay which has already set in.
- d) Use of Miswak creates a fragrance in the mouth [25-26,28].
- e) Punctuality in Miswak eliminates bad odors and improves the sense of taste.

- f) Miswak sharpens the memory [26,28-29] and strengthens the eyesight[25-28].
- g) It cures headaches/migraine [25-26,28] and toothache [25] and calms brain [26].
- h) Miswak creates Noor (glossiness) on the face of the one who continually uses it [26].
- i) It helps teeth to glow [25-26,28].
- j) Miswak assists in digestion [26,28].
- k) It eliminates balgham (phlegm) [25,29]
- 1) Use of Miswak clears the voice [26,28].
- m) It delays senescence [25,28].
- n) It cures body ache and back ache and upholds general health [28].
- o) The greatest benefit of using Miswak is gaining the pleasure of Allah (SWT) [26].

## **Timings of Miswak**

- 1. After entering in home [30].
- 2. For the recitation of the Qur'an [25,31].
- 3. During Wazoo (ablution) and before Salat (prayer) [25].
- 4. When the mouth emits bad odour [25,32].
- 5. Before joining any good gathering [25].
- 6. At the time of hunger [31].
- 7. Before taking meal [31,33].
- 8. After eating food [33] especially which produces bad breath [29].
- 9. During journey [33].
- 10. When teeth became yellowish [25,32].
- 11. Before sleeping [33].
- 12. Upon awakening [25,32-33].
- 13. In morning and evening [28].

## **Types of Miswak**

Twigs or root of following are best to use as a Miswak.

- 1) Peelu (Salvadora persica) [7,13,23,28-29,32-33]
- 2) Zaitoon/Olive (Olea europaea) [25,33]
- 3) Date palm (Phoenix dactylifera) [33]
- 4) Babool (Acacia arabica) [7,12,34]
- 5) Neem (Azadirachta indica) [7,12,31,34]
- 6) Khulanjan (Alpinia galangal) [13,34]
- 7) Walnut tree (Juglans regia) [34-35]

- 8) Chirchita / rough chaff (Achyranthes aspera) [36]
- 9) Any wood having Qabiz (constipating astringent) and slight bitter taste [13-14,29,32-33].

## Few important norms for teeth/oral cavity

- 1. After drinking milk, teeth should be washed up by lukewarm water [13].
- 2. Sweet things are unsafe for the teeth [12].
- 3. For the safety of teeth, neither be soft matter like milk-cake chewed and any hard matters nor be crushed by them [13].
- 4. Drinking of cold water after meal especially sweets is destructive for the teeth [12-13].
- 5. Frequent vomiting is also harmful for the teeth [13].
- 6. Clean the tongue thoroughly while brushing the teeth or using the Miswak [7].
- 7. Gutkha, cigarettes and tobacco chewing are highly deleterious to the oral cavity [34].
- 8. Gargling with honey and vinegar strengthens gums and teeth, prevents swelling of oral cavity and provides shining to the teeth by dissolving the plaque around the teeth. Only honey may be used as a tooth paste [13,34-36].
- 9. Alum, honey and turmeric give fruitful result in oral cavity/teeth disorders [14,34].
- 10. Binding of unfastened tooth with healthy teeth provides the strength to the slack tooth [14].
- 11. Frequent gargling and rinsing of mouth during ablution for Salat (prayer) is a natural way to keep the oral cavity clean.

#### Conclusion

Oral cavity is the mirror, which reflects general health. From all that have been discussed above, one can understand the importance of oral hygiene and can implement easily the basic norms in the light of the Graeco-Islamic Medicine.

#### - REFERENCES ——

- Masarrat Zamani: Ilme Khanadari. Educational Book House, Muslim University Market, Aligarh; 2009:239.
- Tabri A. H. A. M: Mualijate Buqratia. Vol. 1. CCRUM, Dept of AY-USH, Ministry of H & FW. Govt. of India, New Delhi; 1995: 10.
- WHO. The Oral Health Report 2003, WHO/NMH/NPH/ORH/03.2;
   17.

## ORAL HYGIENE AND MISWAK: IN THE LIGHT OF GRAECO- ISLAMIC MEDICINE

- Park K: Preventive and Social Medicine. 19<sup>th</sup> Edition. Jabalpur: M/s Banrasidas Bhanot Publishers 1167, Prem Nagar; 2008: 552.
- Prakash C S J: Sports Medicine. 1st Edition. J P Brothers Medical Publication Pvt. Ltd. Darya Ganj, New Delhi; 2003: 180.
- Health and fitness. City Express within the New Indian Express. Tuesday April 01, 2008: 3, 4.
- Ummul Fazal, M. A. Razzaq: Tibbe Unani Me Gharelu Advia, CCRUM. Dept of AYUSH, Ministry of H & FW. Govt. of India; New Delhi; 1989: 160.
- Imamuddin Z: Gharelu Karamad Ghizai Nuskhy. Idara Kitab Ul Shifa, 2075, Masjid Nahar Khan, Street Kucha Chelan, Dariya Ghanj, New Delhi; 2006: 165.
- http://www.hidaya.org/documents/healthcare/PersonalHygiene.pdf (cited on 15.03.08)
- 10. http://www.betterhealth.vic.gov.au/BHCV2/bhcarticles.nsf/pages/ Personal\_hygiene?OpenDocument (cited on 15.03.08)
- 11. Mahrban A. Baroti: Islam Me Safai Ki Ahmiyat, Maktaba Faize Ashraf, Jalalabad, Muzaffar Nagar, U.P. India; 154-155.
- 12. Tibbi Digest Alshifa. 2075, Masjid Nahar Khan, Street Kucha Chelan, Dariya Ghanj, New Delhi; Feb. 2005: 27-28.
- Ibn Hubbal Baghdadi: Kitab-al-Mukhtarat Vol. 1. CCRUM. Dept of AYUSH, Ministry of H& FW. Govt. of India. New Delhi; 2005: 257.
- Zakariya Razi: Kitabul Mansoori. CCRUM. Dept of AYUSH, Ministry of H & FW. Govt. of India; New Delhi; 1991: 158,171-172, 214.
- 15. http://www.unilever.com.au/ourvalues/nutritionhygienepersonalcare/hygieneandpersonalcare/personalhygiene/ (cited on 15.03.08)
- The holy Quran, English translation printed by the custodian of the two holy mosques king fahad complex for the printing of the holy Quran. P.O. Box 3561, Al- Madina Al- Munawarah; 2:225.
- Muslim Ibn-e-Hajjaj: Sahih Muslim, Vol.1. Dar Ihya Al Turas Al rabi;
   203.
- 18. www.cresentlife.com/wellness/oral\_hygiene.htm
- 19. Mohammad Ibn-e-Yazid Qazwini: Sunan Abi Maja, Vol. 1. Dar Ihya Al Turas Al Arabi, Berut; 167.
- Ahmad B. S. B. A: Sunan Nasae Al Mujtaba, Vol. 1. Dar Ihya Al Turas Al Arabi, Berut: 10

- Mohammad bin Ismail: Sahih Albukhari, Vol.1. Farid Book Depot. Pvt. Ltd; Delhi; 303.
- 22. www.iberr.org/rituals.htm
- 23. en.wikipedia.org/wiki/Miswak (cited at 01.10.11)
- Usaiba I. A: Uyoon Alamba fi Tabqatil Atibba. Vol. I. CCRUM. Dept of AYUSH, Ministry of H & FW. Govt. of India; New Delhi; 1990:242.
- Mohammad Ameen Ibn Umar: Raddul Muhtar (Fatawa shami), Zakariya Book Depot. Deoband, Saharanpur, UP; 1996: 84-85, 233, 235-236.
- Ahmad Raza Bijnori: Anwar-ul-Bari, Vol. 8, Rabbani Book Depot. Delhi; 2006: 8, 189-190.
- A. A. M. Abi Shaiba: Ibn Abi Shaiba, Vol. 2. Majlis-ul-Ilmi, South Africa. Published at Darul Qurtuba. Bairut; 2006: 170.
- A. I. Ismail Tahtawi: Hashya Tahtawi Ala Mraqiulflah. Darulkitab, Deoband, Saharanpur, UP, India; 68-69, 682.
- Imam Ghazali: Ahyaul Uloom (Urdu), Darulkitab, Deoband, Saharanpur, UP. India; 315.
- Muslim Ibn-e-Hajjaj: Muslim Shareef. Vol. 1, Maktaba Darussalam, Saharanpur, UP, India; 128.
- N. Q. K. Bahadur: Mazahir-e-Quq.Vol.1. Idara Islamyat Deoband, Saharanpur, UP, India; 1986: 373.
- 32. M. A. Qari: Mirqat. Vol. 2. Maktaba Nooriya, Madni Masjid. Deoband, Saharanpur, UP, India; 3.
- M. Irshad: Miswak ke fazail aur uske dini wa dunyawi fawaid wa barkat. Fareed Book Depot Pvt. Ltd. 422, Matya Mahal, Urdu Market, Jama Masjid, Delhi; 2000: 41, 43,62-64.
- Ahsan Ilahi: Usool wa Tadabeer-e-Hifzan-e-Sehat. Published by Nayi Awaz, a branch of Maktaba Jamia Ltd. Jamia Nagar, New Delhi; 2010: 124-126.
- Abu Marwan MIZ: Kitabal AL Taisir fil Mudawat wat Tadbeer. CCRUM. Dept of AYUSH, Ministry of H & FW. Govt. of India, New Delhi; 1986: 15.
- Ghani N. H: Khazainul Advia (Encyclopedia of Eastern Medicine).
   Idara Kitabul Shifa, 2075, Masjid Nahar Khan, Street Kucha Chelan,
   Dariya Ghanj, New Delhi; 598, 919.
- Saleem A. S: Shahad. Idara Isha'ate Diniyat Pvt. Ltd, Hazarat Nizamuddin, New Delhi; 1995: 99.

# A Review of Some Drugs Mentioned in the Texts of Islamic Scriptures (Holy Quran and Ahadith)

Ashfaq AHMAD\*, Ala NARAYANA\*\*

\*M. D., Research Officer Unani, (Corresponding Author),

\*\*Ph. D, Director, National Institute of Indian Medical Heritage, 3rd floor, OMC Building Putlibowli, Hyderabad- 95, India. e-mail: drashfaq.ccras@gmail.com

## Summary

An important period in the history of science is the Arabian period. The Arabs inherited the Greek culture and Greek scientific thought. After the advent of Islam, Unani System of Medicine got enriched also by imbibing what was mentioned in the Holy Quran and Ahadith.

(Ahadith: plural of Hadith, the traditions relating to the life and teachings of Prophet Mohammad ملسود وياع طلاا علم PBUH)

The Quran however, is not a book of science but a book of 'signs' Ayats. There are more than six thousand 'signs' in The Quran of which more than a thousand deal with science. It is impossible for a man gifted with limited approach to cover the infinite knowledge present in Glorious Quran and Traditions of last messenger of God (Prophet Mohammad مراب علي علي علي علي علي علي علي المحافظة على المحافظة على المحافظة على المحافظة على المحافظة على المحافظة على

However some of the fantastic, scientifically substantiated discoveries regarding the medical science derived from these scriptures. There are innumerable scientific facts present in the Quran and Hadith.

Many branches of Medical Sciences can be procured from Quran and Ahadith, for example, واضع الناع في العبد الماء المنطق Manafeul-Aza (Physiology), عن المنطق Manafeul-Aza (Physiology), عن الطقاع المنطق الم

Main emphasis is given in this article on Ilmul-Advia (Pharmacology) therefore some drugs of the Unani Materia Medica described in the texts of Holy Quran and Ahadith has been discussed in this article. Only authentic Ahadith confirmed by its reputed scholars are referred to make the paper more genuine, in this regard Arabic main texts from Holy Quran and Ahadith also have been quoted.

Key Words: Ilmul Advia, Scripture, Holy Quran, Ahadith.

#### Introduction

History bears ample testimony to the far reaching significance and influence which the early Muslims have impressed on the scientific thought. Our early scientists brought to bear on the stream of human thought and progress, observations, experiments and traditions which broke an altogether new ground which is not at all surprising. The Glorious Quran and Hadith liberated the human mind from the shackles of superstitions and taboos. Inhabitant of the terra firma, they regarded the sky as the limit. Inspired by the commandments of Almighty God and the teachings of the Holy Prophet they became transformed mentally and spiritually, human history has yet to see such a transformation.

Holy Prophet made it compulsory for every Muslim male or female to seek knowledge قض يورف مل على البلط and also said منه فرامل الله على 'quest for knowledge and wisdom is the birth right of every Muslim.

ّ هُم □ ح □ ل □ ت □ و ئي نَ مَ و says (علاعتو من احبس) Allah (علاعتو من احبس) who was blessed *Hik-* ا □ ر □ ي خ ك يتو أ □ د ق ف

*mah* 'wisdom', blessed the very righteous thing in the universe' (Al-Quran, 2:269, it indicates chapter no. 02 and verse 269. the same notation is followed throughout the paper),

Quran says ام لَ ا عَ يَ ام لَ ا اَم نَ اَسِ ان اِ اللهَ اَم اللهُ 'Allah ام له عَ ي ام له الم أن أسان الله أم له 'Allah (علااعتو من احبس) taught the human being what he did not know' (Al-Quran, 96:5).

The human reason, logic and science are given primacy in present age. Any scripture claiming to be a divine revelation must also be acceptable on the strength of its own reason and logic. Noble Prize winner Albert Einstein says "Science without religion is lame, Religion without science is blind". Analysis of the Quran and Hadith is going on and important information of modern sciences have been derived from Quran like astronomy, physics, geography, geology, oceanology, biology, botany, zoology, medical sciences, general sciences etc.

## الاعيودال املع Ilmul-Advia (Pharmacology)

The environment, vegetables, animals and minerals mentioned in Holy Quran and *Ahadith* are also the source for Unani Materia Medica. As Allah (בטושים פיט בייט און says) says

 $\square$ ةُ مَ $\square$ حَرَوَ  $\square$  ءَآفِش وَهُ الْم نِاءَ  $\square$ رُق  $\square$ ل $\square$  وَهِ لُلِّزَنُ نُووَ  $\square$ لَّا (Al-Quran: 17:82)

'We send down of the Quran that is healing 'Shifa' and mercy for the believers'

Some of these plants and drugs have been described here.  $^{1,3,4,5,6,7,8,9,11,13,14,15}$ 

## اثق 1. Qiththa

## Cucumber, (Cucumis melo)

*Qiththa* (cucumber), *foom* (garlic), *adas* (lentil), and *basl* (onion) are mentioned together in this verse.

#### Text:

'كَبِ اِن ٰكَ اَّمِم اَن لَ اجِر اِخ ٰي كَاَّبَ رَ اَن لَ عُادا فَ اَ اِس َد عُو اَمُمِو ٰفَ وَ اَمُ الَّثْرِق وَ اَمْل اِق بَ اِن مِ صُل رَ اَ الْ اِلَا اللهِ اللهِ عَلَى اللهِ ا ااَ مُل صَبُو

"...call upon your lord to bring forth for us from the earth its green herbs, its *Qiththa* (cucumber), its *foom* (garlic), its *adas* (lentil), and its *basl* (onion)". (Al-Quran, 2:61)

**Qiththa** (cucumber) is extensively cultivated in gardens as well as in the sandy basins of rivers.

Actions: (*Qiththa*) is useful in dyspepsia, cucumber's pulp and juices are nutritious, demulcent and diuretic. It contains carbohydrate.

Nature: cold and moist.

Unani formulation: Sharabat Bazuri

## عوف 2. Foom

## Thaum, Lehsun, Garlic (Allium sativum)

**Parts used:** Bulb and oil. **Nature:** hot and dry.<sup>7</sup>

**Action** and uses: stimulant, carminative, emmenogogue, anti-rheumatic, anthalmintic, anti-septic, anti-spasmodic. It lowers blood pressure and reduces cholesterol which is main cause of heart attack and paralysis. It is used in colic, peptic ulcer and externally applied to a painful area. Its enema is beneficial in sciatca because it expels the causative humors.<sup>7</sup>

**Chemical** constituent: carbohydrate, protein, vitamin C, mucilage, albumin, oil, allyl disulphide.

Unani formulation: Majun Seer Alvi Khan.

## د َع س 3. Adas

## Masur, Lentil, (Lens esculenta)

It is grown in most parts of India as food pulse.

**Uses:** Lentils are used as a strengthening and stimulating article of food. It is mild aperients, laxative, and diuretic useful in dysurea. Externally it is applied as poultice to foul and indolent ulcer.

Nature: Galen said Hot and Dry7

**Chemical** constituents: It contains water, legumin, nitrogen, starch, oil, fiber, ash, potassium and phosphorus.

## 4. Basl با

## Onion, (Allium cepa)

Parts used: bulb and seeds.

Nature is hot and dry, may be hot and moist. 7

Actions: It is stimulant, diuretic, expectorant, emmenogogue and aphrodisiac, externally rubefacient כיזכר. Useful in sunstroke, piles, dyspepsia, jaundice,<sup>7</sup> applied in inflammatory swelling. Raw onion scent is unpleasant but it has anti-septic value. It contains acrid volatile oil, albumin, Vitamin C and B.

## 5.Atraj جنالا Citron, (Citrus medica)

It is a garden plant chiefly cultivated for its valuable fruits.

Parts used: rind, pulp, juice, oil

Nature: rind is hot dry, Pulp is hot and moist

**Actions**: Fruit is an expellant of poisons. Pulp is aromatic, tonic, exhilarant and stomachic. its oil is beneficial for paralysis and palpitation

Chemical constituents: It contains vitamin C, citrine, cymene

Text: Holy prophet said

ببيطاهم عط: قجرت الى الشمك بن آرق له عرق ي عذله نمومل الثم، ببيطاهم عط وبيطاهم علم المثم

"The believer who recites Quran resembles to *Atraj* (citron) which has a delicious taste and good flavor' (Bukhari, Muslim)

## ط م خ خ 6. Khamt

## Toothbrush tree, Salvadora persica<sup>3,4</sup>

Khamat and Athal both are mentioned in one verse.

#### **Text**

'We replaced their two gardens with gardens of *Khmat* and *Athal*' (Al-Quran, 34:16)

**Khamt** bark is used as tooth brush to strengthen the teeth and gum. Bark decoction act as stimulant and tonic in amenorrhea. Leaves are applied in rheumatism. Decoction of leaves used in asthma and cough.

It contains salt and resin which act as antiseptic, anthalmintic and shining to teeth and also sugar, fat, phosphorus and vitamin K.

## 

## Tamarisk, (Tamarix gallica)

Any shrub or small tree of the genus Tamarix having small scalelike or needle-shaped leaves and feathery racemes of small white or pinkish flowers; of mostly coastal areas with saline soil. Tamarix gallica is also named to Tarafa افرط.

Astringent, laxative, powdered bark is aphrodisiac.<sup>4</sup> It contains tannic acid, used in the form of pessaries and ointment for piles.

## 8. Asl كسن Honey

#### Toyt

"There emerges from their bellies a drink, varying in colors, in which there is healing for people (Al-Quran; 16:69).

'Rivers of puified *Asl* (in heaven) in which they will have from all kind of fruits' (Al-Quran, 47:15). A whole chapter of Glorious Quran is named after '*Nahal*' honey bee. It tells the importance of honey.

**Honey** is a sweet food made by bees using nectar from flowers. The variety produced by honey bees (the genus *Apis*) is the one most commonly referred to and consumed by humans. Honey bee assimilates juices of various kinds of flowers and fruits and forms the honey within its body which it stores in its cells of wax. Only a couple of centuries ago, man came to know that honey comes from the belly of the bee. This fact was mentioned in the Qur'an 1400 yeas ago in the verse.

Actions and uses: *Shahad* (Honey) has a healing and mild antiseptic property, detergent and tonic. The Russians used honey to cover their wounds in World War II. The wound might retain moisture and would leave very little scar tissue. Due the density of honey no fungus or bacteria would grow in the wound. Holy Prophet used honey repeatedly in a person suffering with diarrhea.

A person suffering from an allergy of a particular plant may be given honey from that plant so that the person develops resistance to that allergy. The knowledge contained in the Qur'an regarding honey its origin and properties were far ahead of the time it was revealed.

Nature: Hot and dry

Composition: Honey is mainly fructose (about 38.5%) and glucose (about 31.0%). Honey's remaining carbohydrates include maltose, sucrose, and other complex carbohydrates. Honey is mostly sugars and contains only trace amounts of vitamins or minerals. Honey also contains tiny amounts of several compounds thought to function as antioxidants, including chrysin, pinobanksin, vitamin C, catalase, and pinocembrin. Honey is rich in fructose and vitamin K.

**Unani** Formulation: honey makes an important ingredient of preparing major compounds like *Majun* and *Jawarish* etc.

## 9. Bateekh خيطب

## Watermelon, (Citrullus vulgaris)

Text:

'The prophet used to eat watermelon with fresh date, saying, heat of the first repulses coldness of the other'. (*Tirmidi, Abu-Dawood*)

It is large oblong or roundish melon with a hard green rind and sweet watery red or occasionally yellowish pulp.

**Parts** used: seeds, juice, pulp of the fruit.

**Actions**: Seeds are cooling, demulcent, diuretic, vermifuge, nutritive, refreshing. Flesh of the fruit is pink to red, soft,

watery and sweet. Fruit juice is used to clinch thirst, in affection of urinary organs, fever and hepatic congestion.

**Unani** formulation: *Lauq Aab Tarbuzwala*. **Chemical** constituent: fixed oil, citrullin.

## دمثا 10. Ethmed Antimony sulphide

Best Ethmed is from Asfahan (Iran)

Nature: Hot and Dry7

Actions: Detergent and eye tonic, drying agent without any harm ففج, healing agent in ulcer and wounds.

## 11. Enab ייט פ Grape (Vitis vinifera)

Grapes are largely cultivated in India.

**Nature**: Rind is cold and dry, pulp is hot and moist and seeds are cold and dry.<sup>7</sup>

**Actions** and uses: It is nutritive, demulcent, refrigerant, diuretic and cooling. Dried one is laxative, expectorant and blood purifier. *Enab* is used as medicament in various ailments such as in anemia, dyspepsia, dysuria, hemorrhage, chronic bronchitis, epilepsy and in scorpion sting.

It contains sugar, gum, citric acid, potassium, sodium, magnesium, iron, albumin, oil, fat and vitamin P.

**Text**: *Enab* is described eleven places in Quran, indicates its importance.

We bring forth green stalks, from which We bring forth thick clustered grain and out of the date¬palm and its spathe come forth clusters of dates hanging low and near, and We produce gardens of grapevine and olives and pomegranate, each similar (in kind) yet different (in variety and taste). (Al-Quran, 6: 99)

## 12. Fizzah فضف

## Silver, Argentum

A soft white precious univalent metallic element having the highest electrical and thermal conductivity of any metal; occurs in argentite and in free form.

It is included after purification in the ointment to cure scabies, ulcer and wounds. Silver leaves used for decoration of dessert.

Silver leaves are Cardio tonic, stomachic, cerebral tonic.

Nature: cold and dry.7

Unani formulation: Maul-Fizza.

**Text**: *Fizza* is mentioned more than once in Holy Quran.

'Beautified for the people the lust of which they desire from women and sons, heaped up sums of gold and silver, fine branded horses and cattle, and tilted land' (Al-Quran, 3:14).

## عادوس له قبح 13. Habbat-us-Sauda

## Shoneez, Kalonii, Black Cumin, (Nigella sativa)

It is Herb of the Mediterranean region having pungent seeds used like those of caraway. **Nature**: hot and dry.<sup>7</sup>

**Actions** and uses: It is anti-inflammatory, carminative, stomachic, expectorant, emmenogogue, anthalmintic, nervine tonic, analgesic. It is used in flatulence, dyspepsia, colic pain, arthritis, paralysis, asthma, and amenorrhea. Useful in asthma if taken with natrium. *Kalonii* oil is used in vitiligo, eczema, pimples and other skin diseases. It is also useful in diabetes mellitus. It contains tannin, resin, protein, volatile oil, gum.

نالك نغور تيت لح بح :Unani formulation

Text: The Prophet said 'وليك مذمب مأسل الله عاد وسل من ما مناطقة من عاد إلى الله من إلى الله من عاد من عاد ماسل الله عنه مناطقة الله مناط

'Use this *Habbatus-Sauda*, as it is the panacea that cures all diseases except death' (*Bukhari*, *Muslim*).

## رير ک 14. Hareer

## Abresham, Silk cocoon (Bombyx mori)

Raw silk cocoon are coverings spun by a group of silk moths during their metamorphosis.

Nature: hot and dry.7

Actions and uses: It has حيرفت و فيطلت attenuant and exhilarant and beneficial for eyesight as  $Kuhl^{7}$ , Useful in cardiac disease, athero sclerosis ( $salabat\ sharaeen$ ), palpitation, hypotension cough and cold asthma.

**Unani** formulation: *Khameera Abresham Hakim Arshadwala*.

**Constituents**: It contains amino acid, nucleic acid, Vitamin A, D and B complex. The cocoon preparation is used in medicine as styptic, cardio tonic, aphrodisiac, expectorant.

**Text**: *Hareer* is mentioned more than once in Holy Quran.

In paradise they will be adorned with bracelets of gold and pearls and their garments therein will be of *Hareer* (fine silk). (Al-Quran, 22:23)

Adn (Eden) Paradise (everlasting Gardens) will they enter, therein will they be adorned with bracelets of gold and pearls, and their garments there will be of silk. (Al-Quran, 35:33)

## دي دح 15. Hadeed دي د

A heavy ductile magnetic metallic element; is silverwhite in pure form but readily rusts.

**Actions**: It is essential part of hemoglobin, plays a role in the transport of oxygen by the blood. Anemia, a well known disease is caused by deficiency of Iron.

Various Unani formulations of iron are used such as Sharbat Faulad, Kushta Faulad.

Text: Hadeed is mentioned more than once in Al-Quran.

چيد َح الل اَ رَبُرُز ى ن وُ تُتا َءِ (Al-Quran, 18: 96) «Give me pieces (blocks) of iron"

$$\square$$
دي د َش  $\square$ س اَب مي ف دي د ح  $\square$  ان  $\square$  ل زن اَو  $\square$  دي د رساً نل ل ع ف  $\square$  ن مَ و

'We sent down *Hadeed* (iron), wherein is great military might and benefits for the people' (Al-Quran, 57:25). A chapter no. 57 in Al-Quran is named after *Hadeed* (iron).

## ان ح 16. Henna

## Indian myrtle (Lawsonia inermis)

Ibn Sina mentioned the name جروزيك translated by some as 'Henna'.<sup>7</sup>

Henna is cultivated chiefly as a hedge and garden plant.

Action: It is anti-septic, deodorant, blood purifier, detergent, astringent, tonic to the hair, highly beneficial against ulcer and other skin diseases. Leaves are used to stain hair and skin for fragrance and cosmetic. It contains tannin, resin, oil, and glycoside.

Parts used: leaves, bark, flower, seeds.

**Text**: *Hazrat Uthman* narrated we came to *Umm Salma* (افن ع الحالية على الله عنه الله عنه May Allah please with her) she presented us some of the Prophet's hair منه الله عان حل الله بالوضخ م و ه that was colored with *henna* and *katam*. (*Bukhari*)

## رخ! 17. Idhkhir

## Lemon Grass, (Andropogon schoenantus)

This is a fragrant grass which is indigenous to India. Dioscorides mentioned it is of two kinds one without fruit and other with a black fruit.<sup>7</sup>

**Actions**: digestive, diuretic, aromatic, anti-emetic, diaphoretic, anti-spasmodic, stimulant. It is used in the form of infusion in fever, irregular menstruation, colic, flatulence, swelling of liver and stomach.

Nature: Hot and dry.

It contains essential oil which is carminative and tonic, oil is also used in perfumery which is known as Rusa oil.

**Unani** formulation: *Majun-Dabeedul-warad*, *Roghan mujarrab* 

**Text**: The Prophet prohibited uprooting any plant of Makkah due to sanctity of this place except *Idkhir*, because it is used for decoration and aroma" د خذال الله العالى على الله على الله على الله العالى الهالي العالى الهالية على الله العالى الهالية على الله العالى الهالية العالى الهالية العالى الهالية العالى الهالية العالى الهالية العالى الهالية العالى الهالية العالى الهالية العالى الهالية العالى الهالية العالى الهالية العالى الهالية العالى الهالية العالى الهالية العالى الهالية العالى الهالية العالى العالى الهالية العالى الهالية العالى الهالية العالى الهالية العالى الهالية العالى الهالية العالى الهالية العالى الهالية العالى العالى الهالية العالى الهالية العالى الهالية العالى الهالية العالى الهالية العالى الهالية العالى الهالية العالى العالى الهالية العالى ال

## رو نفااً 🗆 18. Kafoor

## Camphor, Camphora officinarum

It is obtained by distillation of the wood with water. Nature: cold and dry.<sup>7</sup>

Action: Diaphoretic, stimulant, anti-septic, anti-spasmodic, carminative, analgesic, anti-poison, brain tonic. It is used to relieve the pain in pneumonia, pleurisy and headache. Useful in stomatitis, conjunctivitis and heart diseases.<sup>7</sup>

Chemical constituent: volatile oil, cymene, campherol.

Unani formulation: Qurs Tabashi Kafuri.

Text:

نَاكُ 
$$_{\underline{1}}$$
سَالُكُ نَرِم نَوْبُرَاشَ عَي رَارَابُالِ اَنْ اَلْ اَنْ اِلْ اَنْ مِ اَرْ وَ فَا اَ اَهُ مَا اَزْ مِ (٥) اَرْ وَ فَا اَ اَهُ مَا اَزْ مِ مِ

'Indeed the righteous will drink from a cup whose mixture is of *Kafoor*'. (Al-Quran, 76:5)

## 19. Khardal טיכל Mustard (Brassica nigra)

It is largely cultivated n India for fixed oil which it yields.

**Actions**: Externally oil is stimulant and mild counter irritant. Internally seeds are emetic, useful in febrile cases and inflammatory swelling, locally applied in sore throat, internal congestion and rheumatism. It is popular edible oil.

Parts used: seeds, leaves, oil.

Nature: Hot and dry.

Chemical constituent: myrosin, glycoside, sinigrin.

**Text**: *Khardal* is described twice in Holy Quran as an example for a tiny thing.

«O my son! If it be (anything) equal to the weight of a grain of mustard seed, and though it is in a rock, or in the heavens or in the earth, Allâh will bring it forth. (Al-Quran, 31:16)

## 20. Katam متك Indigofera aspalathoides <sup>3,4</sup>

Root is chewed as remedy for toothache. A preparation is made from the ashes of the burnt plant which is used to clean dandruff of the hair.

Action: Bitter, anti-septic, disinfectant.

Text:

Hazrat Uthman narrated we came to Umm Salma (اهن ع ملك ايضر) she presented us some of the Prophet's hair متكافل و عان حل اب بوض خم وه that was colored with henna and katam. (Bukhari)

## 21. Kabath ث ابك Arak Tree

Nature: hot and dry.

*Kabath* is digestive, stomachic, and expectorant, diuretic. It is useful for back pain. It is found in *Hijaz* region.

reported (نع مل ا يضر) reported

We picked the *Kabath* (arak fruit) with prophet when he told us 'pick the black fruit; it is the most delicious' (*Bukhari*, *Muslim*).

## و. ك ⊓و. ك 22. Luloo

## Marwareed, Pearl, (Mytilus margaritiferus)

It is animal origin drug. Pearl mussel has nearly a semi circular shell, greenish, ornamented with the most beautiful nacre within.

Nature: Cold and dry

**Actions**: Ash of the pearl (*Kushta Marwareed*) is used in heart burn, nervous disease and bilious affection. Pearl is used as prophylaxis of epidemics.

After purification pearl is used as stimulant, tonic, aphrodisiac.

It contains calcium and phosphorus. Unani formulation is *Khameera Marwared*.

**Unani** formulation: *Khameera Marwareed* 

**Text**: Luloo is mentioned more than once in Al-Quran.

And round about them will (serve) boys of everlasting youth. If you see them, you would think them scattered pearls. (Al-Quran, 76:19)

'From both of the ocean, emerge *luloo* (pearl) and *marjan* (coral)'. (Al-Quran, 55:22).

## اعرم ن 23. Marjan

## Coral, Corallium rubrum

It is also animal origin drug. It acts as cardio tonic, styptic, general tonic, nerve tonic and expectorant. It is used in palpitation, restlessness, cardiac weakness, general debility, cough, hemorrhage, diarrhea and leucorrhea.

**Nature**: Cold and dry. *Marjan* contains carbonate, magnesium and iron.

**Unani** formulation: Kushta Marjan

**Text**: *Marjan* is mentioned more than once in Al-Quran.

'From both of the ocean, emerge *luloo* (pearl) and *marjan* (coral)'. (Al-Quran, 55:22).

(°^) (``ا تَح الر م ال ا و 'ت و 'ق ا ي ال ا أن ا أن ا أن ا أن ا أك (Al-Quran, 55:58)

'As if they were Yaqoot (Rubies) and Marjan (coral)'

## "ك ∟س م 24. Musk

#### Moschus moschiferus

Musk producing animal (Musk deer) is found generally in china, Russia, Assam. Musk proper is an inspissated and dried secretion from the perpetual follicle of the male musk deer.

Musk has a powerful odor, acts as stimulant, anodyne, anti-spasmodic, cardio-tonic, expectorant, diaphoretic, laxative, anti-septic, aphrodisiac, *muqawwi aaza- raisa*, and anti-dote to epidemic, nervine tonic. It is used in paralysis, general debility, impotence, palpitation and cardiac disease. Musk contains ammonia, cholesterol, fat, wax, gelatinous matter, albumin, potassium, sodium, calcium, volatile oil.

Nature: Hot and dry

Unani formulation: Dawaul-Misk Motadil.

Text:

$$\square$$
 'هُم $\square$ -تَرِخ (٢٥) مِونُت $\square$ خَّم  $\square$ قِی حِرَّر نِم نَن $\square$ و قَ $\square$ سُرُي (٢٥) مُونُت $\square$  (Al-Quran, 83:26)  $\square$  گا $\square$ 

'They are provided with a drink of pure beverage which was sealed with Musk'.

The Prophet said 'كسمل بيطل بيطل 'The best perfume is Musk' (*Muslim*).

## تُ `م □ ل ⊇ 25. Mann

## Tamarix mannifera, Alhagi maurorum

Many scholars say that *Mann* was a natural delicious diet obtained from the plant, called *Turanjabeen*. It was gifted to Israelites. It acts as laxative, diuretic, expectorant, aphrodisiac and nutritious. Mann contains monosaccharide, fructose and carbohydrate.

#### Text

'And we shaded you with clouds and sent down to you *Mann* and *Salwa* (Quails); eat from the good thing which we provided you, (Al-Quran, 02:57).

## ك خن 26. Nakhl ك خن

## Tamar, Rotab, Balah, Basr, Date (Phoenix dactylifera)

It is main and complete diet of Arabs.

**Actions**: Dates are nutritious, expectorant, aphrodisiac, tonic, demulcent, laxative, and diuretic.

**Chemical** Constituents: inert sugar, sucrose, pectin, tannin, cellulose, starch, protein, fat, Vitamin A,B,C, sodium, calcium, sulphur, chlorine, phosphorus, iron.

**Text**: *Nakhl* is described in Holy Quran about 28 places. It is also mentioned in Bible.

'The Angel called Mary (PBUH), do not grieve, your Lord has provided beneath you a stream, and shake toward you the trunk of the *Nakhl* (palm tree), it will drop upon you ripe, fresh dates, so eat and drink and be glad'. (Al-Quran, 19:25)

## 27. Qitr رطق, Nuhas س Copper, Cuprum, Brass

It is a composition of several medicine used for heart disease, skin disease, gout, rheumatism. Owing to its anti-septic qualities ancient Indians preserved water in bright copper vessels. Copper is an element found in human body naturally.

**Action**: astringent, sedative, anti-spasmodic, ant-septic. Modern researchers have shown colloidal copper to be useful in cancer. It diminishes pain and produces marked improvement in vision.<sup>7</sup>

Nature: Hot and dry<sup>7</sup>

Unani Formulation: Kushta Tanba.

lahu ainal-qitr' (Al-Quran, 34:12)

**Text**: *Qitr* and *Nuhas* bothe are mentioned in Holy Quran in following verses.

he said: «Bring me molten copper to pour over them.» ار اطرق ال ان ال سَ أو 'Wa-asalna' ار اطرق ال

We made flow for him a fountain of *Qitr* (molten brass or liquid copper).

 $\square$ "سا حُن وَ  $\square$  را تَن نِّم  $\square$  ظا و ش ام ك  $\square$  ك  $\square$  ك آن و  $\square$  را تن ت ال ف (Al-Quran, 55:35)

There will be sent against you both, smokeless flames of fire and (molten) brass, and you will not be able to defend yourselves.

## 28. Qust Bahri عرحبا طسقال Costus Root, (Saussurea lappa, Maritime Costus)

It is a root of a plant. Nature is hot and dry. its three kinds described by Dioscorides one is white from Arab second is black from India and third is from Syria.<sup>7</sup>

Nature: Hot and dry.7

Action: Muqawwi aaza- raisa (tonic to vital organs), expectorant, anti-spasmodic, analgesic, carminative, anthalmintic, diuretic, anti-pyretic, resolvent, aphrodisiac, blood purifier and anti-septic. It is useful in arthritis, paralysis, cough, asthma, ascitis and splenomegaly. It is applied locally on ulcer, wounds and in pain, inflammation and skin diseases. It contains volatile oil, sausserine, glycoside, potassium nitrate, manganese.

Unani formulation: Roghan Qust, Jawarish Jalinus.

Text:

## 29. Raihan ن احيار Sweet Basil, (Ocimum basilicum)

It is small annual shrub or herb is cultivated in gardens of India.

Parts used: Herb, leave, seeds.

Action: anti-septic, diaphoretic, stimulant, demulcent, carminative, aphrodisiac and diuretic. It is useful in cough, diarrhea, gastric ulcer, piles, inflammation, spematorrhea and dysentery. It is used in aroma therapy. Leaves are fragrant and aromatic. Root is febrifuge and antidote to snake poison. It is planted near temple for sanctity and disinfection. Herb basil (sweet basil), classified as Ocimum basilicum, are popular as an alternative to standard Western allopathic medicine for a variety of problems, including cleansing the blood, tension as well as lowering blood pressure.

Ocimum basilicum benefits: lowering blood pressure, anti spasmodic, easing tension, general detoxifier, cleansing the blood, lowering blood sugar levels, lowering stress levels, anti inflammatory, lowering cholesterol, can be used as an "adaptogen".

Nature: Seeds cold and dry, leaves hot and dry

**Chemical** constituents: It contains mucilage, terpen, thymol, Eugene, essential oil.

**Unani** formulation: *Arq-Chobcheeni*, *Arq-Amber*.

Text: Raihan is mentioned at two places in Quran.

'For him (in heaven) is a garden of pleasure and *Raihan* (scented plant)' (Al-Quran, 55:12).

Prophet Mohammad (PBUH) said

'The one, who is offered *Raihan*, should not return it as it is light and perfumed'. (*Bukhari, Muslim*)

## تْنَامُرُ 30. Rumman

## Pomegranate, (Punica granatum)

Rumman is used in dyspepsia, nausea, dysentery, anemia, jaundice, arthritis, bilious disease, febrile illness. it is Cardio tonic, astringent, cooling and delicious, refreshing, anthalmintic. It contains tannin, sugar, pectin, iron, vitamin C and B.

Unani Formulation: Jawarish Anarain.

**Text**: *Rumman* is described more than once in Glorious Quran.

"In heaven there are fruit, palm trees and pomegranates". (Al-Quran, 55:68)

## ىكم ءانس 31. Senna ىكم ءانس (Cassia angustifolia)

**Actions**: laxative, deobstructive (*mufatteh sudad*), blood purifier, anthalmintic. It is used in constipation, fever, arthritis, asthma.

It contains cathartic acid, emodine, Ca oxalate.

Unani formulation: Itrifal usto khuddos

Text: The prophet has said;

'Resort to *Senna* and *Sanut* because here is a healing from every disease except death'. (*Ibn-Maja*)

## ر □درس 32. Sidr

## Cedar (Cedrus libani)

**Sidr mountain** tree from the Mediterranean Sea belongs to the species Taxus, one of the large trees and the wood is solid and strong and is said to be resistant to insect pests and termites.

It is used in fever, flatulence, dropsy, rheumatism, piles, and diarrhea and in snake bite. It contains gum, essential oil

**Text**: *Sidr* is mentioned in Quran at four places.

ني م يَ 
$$\Box$$
 لَ  $\Box$  بُ  $\Box$  حَ  $\Box$  أَ آم ني م يَ  $\Box$  لَ  $\Box$  بُ  $\Box$  حَ  $\Box$  أَ وَ رَنِي م يَ  $\Box$  (۲۷) (Al-Quran, 56:28)

'The companions of Right will be among *Sidra* trees with thorns removed'.

## 

## Fig (Ficus carica)

The best fruit is white then red and then black.7

**Actions**: Avicenna described Teen in detail.<sup>7</sup> It is used in sore throat, ulcer, gout, piles. Fig is easy for digestion and drug of choice for habitual constipation. It acts as emollient, cooling, laxative, demulcent, aphrodisiac and nutritive.

It contains protease, amino acid, tyrosine, sugar, gum, fat, and enzyme. Figs have been found to be brimming with minerals like magnesium, manganese and zinc and also Vitamin E. All of them can do wonders to spice up sex life.

Nature: Hot and moist.7

**Unani** F.: *Majun Injeer* 

(۱) بنو 'ت □ ي زَل □ و بني تتل □ و . (١)

Allah swears by *Teen* and *Zaitun* (Al-Quran, 95:1). A chapter is named after *Teen* because of its advantage and benefits.

## ىدن د و ع 34. Wood Hindi

## Eagle Wood, (Aquilaria agallocha)

**Actions**: nerve and brain tonic, anti-septic, expectorant, cardio tonic, stomachic, appetizer, digestive, mouth freshener, aphrodisiac. *Agar* is used in dyspepsia, loss of appetite, nausea, vomiting, diarrhea, ascitis, spermatorrhea, premature ejaculation. It contains volatile and fixed oil, resin. It is burnt to repel the worms and for disinfection.

Nature: hot and dry.

Unani formulation: Jawarish wood sheeri.

Text: Umm Qais narrated that prophet said

'Resort to the Indian Wood as it encloses seven remedies, among which the cure of pleurisy' (Musnad Ahmad). Abdullah bin Umar used to perfume himself by burning the Agar in a brazier mixed with camphor and he said 'in this way The Prophet used to perfume himself. (Muslim)

## سرو 35. Warss

## (A plant resembling sesame, peculiar to Arabia, of which a wash for the face is prepared)

Avicenna described that it is a red substance resembles to Saffron and procured from Yemen.<sup>7</sup>

Nature: Hot and dry in 2<sup>nd</sup> grade<sup>7</sup>

**Action** and uses: astringent, used for cosmetics, beneficial in scabies, alopecia itching, swelling, papules, *Quba, Kalf o Namash* (Freckle: A small brownish spot (of the pigment melanin) on the skin)

Text: Tirmidi mentioned

'The prophet prescribed the oil and the Warss (Ceylon cornel) against pleurisy'

## ت وقاي 36. Yaqoot Ruby

*Yaqut* is a mineral origin drug. It is used as general tonic, cardio tonic, aphrodisiac and anti-dote to the poisons.

Nature: Hot and dry

Unani formulation is Yaqooti.

Text:

'As if they were *Yaqoot* (Rubies) and *Marjan* (Al-Quran, 55:56)

## □ ِن ي طٰ □ق َى 37. Yaqteen

## White Pumpkin, Gourel, Lagenaria vulgaris

It is good vegetable, seeds are diuretic, nutritive. Oil is cooling, emollient and used in headache.

Parts used: seed, seed oil, pulp of the fruit. Chemical constituents: albumin, carbohydrate, fiber, saponin, pec-

tin, calcium, potasium, iron, iodine, phosphorus, vitamin B and C.

Text:

'And we caused to grow over him a tree of *Yaqteen*' (Al-Quran, 37:146).

Prophet Younus (PBUH) was blessed with tree of *Yaq-teen*, which is known to give cooling shade and to be a repellent of flies.

## 38. Zanjabeel لي ب تين ز Ginger, Zingiber officinalis

*Zanjabeel* is cultivated in many parts of India and is described by Dioscorides.<sup>7</sup>

Nature: Hot and Dry.7

**Actions**: It is aromatic, carminative, digestive, rubefacient, aphrodisiac, expectorant and stimulant to G.I.T. It has a lot of benefit, used in neuralgic pain and productive cough. We Indians are fortunate that purely Indian origin plant has found a place in Holy Quran.

It is the classic medicine for dealing with many digestive disorders. Ginger promotes Haraarate Gharazi (digestive and metabolic fire), thus promoting digestive heat burning toxins and removing and lowering cholesterol deposits. Ginger is a pungent herb par excellence; we may call ginger as being stimulating carminative for digestion.

It contains volatile oil, resin, starch and gingerin.

Unani formulation: Jawarish Zanjabeel.

Text:

اَهُ جَازِم نَاكُ ا
$$_{0}^{1}$$
ك اَ $_{0}^{2}$ ف نَاوَوَ  $_{0}^{0}$ وَ وَالْ اَهُ عَازِم اَهُ جَازِم نَاكُ الْمَا اللهِ بَا جَنَازِم اللهِ اللهُ اللهِ اللهُ اللهِ اللهِ اللهِ اللهِ اللهِ اللهِ اللهِ اللهِ اللهِ اللهِ اللهِ اللهِ اللهِ اللهِ اللهِ اللهِ اللهِ اللهِ اللهِ اللهُ اللهِ اللهُ اللهُ اللهِ اللهُ ال

'They will be given to drink a cup which flavor is of *Za-njabeel*'. (Al-Quran, 76:17)

## 39. Zareera فرير ذ Charaeta (Swertia chirata)

Nature: hot and dry.

**Action** and uses: It is bitter, blood purifier, anti-pyretic, diaphoretic, tonic to stomach and liver, appetizer, carminative, anthalmintic. Its decoction is useful in skin disease, scabies, flatulence, loss of appetite, dyspepsia, diarrhea, and fever. *Zareera* is useful for swelling of stomach, intestine and liver and ascitis.<sup>7</sup>

It contains chiratine, rofalic acid, bitter substances, and carbonates.

Zareera فريد is also said to be Acorus calamus which is used for cosmetic purpose on skin also.

Texts: Ummul momineen Ayesha (اهنع ملك يضر) narrated (اهنع ملك يضر) مالك يضر) مديد ذب ي ديب ملسو ميل ع ملك الله على مالك الموسر تبيط ومارحا و ملح يف عاد ولاة ج يف

'I applied *Zareera* as a perfume to the Prophet during his last pilgrimage at the time of putting on *Ehram* and out of it' (*Bukhari*, *Muslim*).

## 40. Zahab بوذ Gold, Aurum

A soft yellow malleable ductile (trivalent and univalent) metallic element; occurs mainly as nuggets in rocks and alluvial deposits; does not react with most chemicals but is attacked by chlorine and aqua regia. Gold is the ornament of life, the talisman of the existence, the cheering of soul and Almighty's secret on earth.

Action: سيء ماضعا عوقم, عزيد غ ترارح كورجم (Muqawwi Aaza- Raisa and Moharrik Hararat Ghareezia). Ibn Sina mentioned that it is included in the drugs used for Daul Hayya and Daul Thalab (Alopecia), eye diseases, heart and palpitaion. A lot of research has shown that gold has an adaptogenic and nootropic activity.

Nature: Lateef Motadil.7

Unani formulation: Mauz-Zahab.

Text: is mentioned more than once in Holy Quran.

Trays of gold and cups will be passed round them, (there will be) therein all that the inner-selves could desire, and all that the eyes could delight in,

'Beautified for the people the lust of which they desire from women and sons, heaped up sums of gold and silver, fine branded horses and cattle, and tilted land' (Al-Quran, 3:14).

## وقز 41. Zaqqum

## Euphorbia resinifera 4

It acts as strong purgative, of bile and phlegm, causes abortion in women. It is poisonous plant.

Zaqqum contains resin, euphorbol, mucilage, starch.

#### Text:

It is described at three places in Quran as the food of sinful persons in hell.

(٦٢) مِو قُقَّ زَلٰ اَ 'هَر َجَ شَ اَما اللَّارَ أَن الرِّ اليَ خَكِلِ اَ ذَاً (٦٢) (Al-Quran, 37:62)

#### ن وتىز 42. Zaitun

## Olive, Olea europaea

**Nature**: hot and wet. It is useful in peptic ulcer, epistaxis, cold and cough. Oil massage gives strength to the muscles and relieves pain in arthritis, gout, sciatica and paralysis. **Unani** formulation is *Roghan Shifa*. Olive is a small growing ever green tree. Ripe fruit contains largest amount of oil. It contains arachidic acid, olein and fatty acid.

**Text**: *Zaitun* is mentioned at six places in Quran.

(Allah) He causes to grow for you the crops, the olives, the date-palms, the grapes, and every kind of fruit. Verily! In this is indeed an evident proof and a manifest sign for people who give thought. (Al-Quran, 16:11)

And it is He Who produces gardens trellised and untrellised, and date¬palms, and crops of different shape and taste (their fruits and their seeds) and olives, and pomegranates, similar (in kind) and different (in taste). (Al-Quran, 06:141)

## كمس 43. Samak

## Fish

Abdullah ibn Umer narrated that prophet has said المحطل الله عند المحلل الله عند ال

'Two dead animals and two bloods are legalized to eat for us: the Fish and *Jarad* (Locust), the Liver and the spleen'. (*Ibn Maja, Ahmad*)

**Nature**: Cold and moist but some fish are hot in nature.<sup>7</sup>

**Actions**: creates phlegm, useful in *wajaul-warak* (hip joint pain), clears voice and cleanses trachea, prevents haemptysis.<sup>7</sup>

**Heart**: Fish is thought to protect the heart because eating less saturated fat and more Omega-3 can help to lower the amount of cholesterol and triglycerides in the blood - two fats that, in excess, increase the risk of heart disease. Omega-3 fats also have natural built-in anti-oxidants, which are thought to stop the thickening and damaging of artery walls. Regularly eating fish oils is also thought to reduce the risk of arrhythmia - irregular electrical activity in the heart which increases the risk of sudden heart attacks. Brain functionality: 10-12% of the human brain is composed of lipids including the Omega-3 fat DHA. Recent studies suggest that older people can boost their brain power by eating more oily fish, with regular consumers being able to remember better and think faster than those who don't consume at all. Other research has also suggested that adding more DHA to the diet of children with attentiondeficit hyperactivity disorder can reduce their behavioral problems and improve their reading skills, while there have also been links suggested between DHA and better concentration. Separate studies have suggested that older people who eat fish at least once a week could also have a lower chance of developing dementia and Alzheimer's disease.

**Joint** benefits: Including fish as a regular part of a balanced diet has been shown to help the symptoms of rheumatoid arthritis – a painful condition that causes joints to swell up, reducing strength and mobility. Studies also show that sufferers feel less stiff and sore in the morning if they keep their fish oil intake topped up.

Recent research has also found a link between Omega-3 fats and a slowing down in the wearing of cartilage that leads to osteoarthritis, opening the door for more research into whether eating more fish could help prevent the disease

Minerals: Fish is high in minerals such as iodine and selenium, which keep the body running smoothly. Iodine is essential for the thyroid gland, which controls growth and metabolism, while selenium is used to make enzymes that protect cell walls from cancer-causing free radicals, and helps prevent DNA damage caused by radiation and some chemicals. Fish is also an excellent source of vitamin A, which is needed for healthy skin and eyes, and vitamin D, which is needed to help the body absorb calcium to strengthen teeth and bones.

#### **CONCLUSION**

Al-Quran, the main source of the Islamic faith, is a book believed by Muslims, to be of completely Divine origin. It contains Divine guidance for all humankind.

The Quran invites all humans to reflect on the creation of this universe in the verse:

"Indeed in the creation of the heavens and the earth, and the alternation of night and day there are signs for the people of understanding, who remember Allah while standing, sitting and lying on their sides and contemplate about the creation of the heavens and the earth, saying, our Lord you did not create these aimlessly, Exalted are you, then protect us from the fire of Hell" (Al-Quran 3:190).

The scientific evidences of the Quran clearly prove its Divine origin. No human could have produced a book, fourteen hundred years ago, that would contain profound scientific facts, to be discovered by humankind centuries later.

Scientists of various disciplines and research scholars may utilize the knowledge of different branches of medical sciences cited in the texts.

#### — REFERENCES —

1.	Al-Damashqi, Ibn Tuloon.	1987	'Al-Manhal-Al-Ravi Fit-Tibb An-Nabvi' Anwarul-Marif, Hyderabad, India. Pp. 142,274, 275.			
2.	Asqalani, Ibn Hajr	2008	'Bulooghul-Maram' Urdu translation by S.R. Mubarakpuri, Maktaba Al-Fahim, Mau, India. Pp.916-950.			
3.	Chughtai, T.M.	2000	'Nabatat Qurani Aur Jadeed Science'; Farid Book dipo, jama masjid, Delhi, India. Pp.321,349,420.			
4.	Faruqi, I.	1997	Nabatat Quran Ek sienci Jaeza' Sidra Publishers, Lucknow, India. Pp.18, 78,146,160.			
5.	Ghaznavi, K.	1997	'Tibb Nabvi aur Jadeed Science' Adabi Dunia Matia Mahal, Delhi, India. Pp.102, 30,407.			
6.	Ibn Qayyim	2005	'Tibb Nabvi' Urdu ranslation, Darus-salafia, Mumbai, India. Pp. 490-695.			
7.	Ibn Sina	1593	'Al-Qanun Fil Tib' Vol ii, Saab Medical Library, American University of Beirut, Pp.114-280. http://ddc.aub.edu.lb/projects/saab/avicenna/640/html/S1_114.html			
8.	Nadkarni, A.K.	1976	'The Indian Materia Medica, vol. ii, Popular Prakashan, Mumbai, India. Pp 14, 15, 32-35.			
9.	Naik, Z.	2000	'The Quran And Modern Science, Compatible or Incompatible' IRF, 56/58, Tandel Street (North), Dongari, Mumbai, India.09. Pp.60-70			
10.	Qadari, Q.U.	1994	'Islam aur Medical Science, rasul akram ki dawaen' Fazil Academy, Panjashah, Hyderabad, India. Pp.85, 77,131.			
11.	Razi, M.B.Z.	1967	'Al-Havi Fit-Tib' Daeratu-Marif Usmania' Vol. xx, Hyderabad, India. Pp.189,197,206			
12.	Saeed, H.M.	1969	'Ibn-Al-Haitham' Hamdard Foundation, Karachi, Pakistan. Pp.28.			
13.	Saeed, H.M.	1997	'Hamdard Pharmacopia of Eastern Medicine', Hamdard Foundation, Karachi, 2 <sup>nd</sup> edition, Indian Book Center, Delhi, India. Pp. 251, 252			
14.	Antaki, D.	1923	'Tazkira Ulil Albab'; volume 1 (Arabic), Azharia Press Egypt. Pp. 132			
15.	Usmani, M.I	2008	'Tanqeehul-Mufradat' Famous offset press, Delhi, India. Pp.50-200.			
16.	Wahiduddin, K.	2000	'Islam and Peace' CPS, New Delhi, India. Pp 30-40			
17.	Zillur Rahman, H.S.	1989	'Ahde Abvi Mein Tib Wa Advia Ka Mutala' Majallah Uloom Islamia, A.M.U. Aligarh, India Vol. 15, No. 1 and 2.			
18.	Zillur Rahman, H.S.	1996	'Arab Medicine during the Ages (Medicine during the period of Prophet and Pre-Islamic Period)' Studies in History of Medicine and Sciences, vol. XIV, No. 1 and 2, New Delhi, India. Pp. 1-39			

# Editing and Study Adwiyat Harf al-Thal from Taqwīm al-adwiyah al-mufrada Manuscript (Table of Simple Drugs) Written by Ibrāhīm b. Abī Sa`īd b. Ibrāhīm al-Maġribī al-Alā'ī (Lived in 547H/1152 A.D)

Abdul Nasser KAADAN\*, Hesham ALAHMAD\*\*

\* Chairman, History of Medicine Department, Aleppo University, Aleppo-Syria. The President of ISHIM (www.ishim.net). e-mail: a.kaadan@scs-net.org

\*\* Phar. M. Doctorate stage student, History of Medicine Department, Institute for the History of Arabic Science, Aleppo University, Aleppo – Syria E-mail: ha44ha@gmail.com

## Summary

The author of this book "Taqwīm al-adwiyah al-mufrada" is Ibrāhīm b. Abī Sa'īd b. Ibrāhīm al-Maġribī al-Alā'ī, he is unknown doctor at his time, so we don't know the date of his birth or death, but we know that he wrote three books on simple drugs, these books are Albadaliyat, Alalwah and Altaqwim (this book). He dedicated his book to the sultan of Malatia city Al'amiyr Alaa' Aldiyn 'Abi Shujaa Thul-qarnayn Bin Ain Aldawla Bin Ghazi who ruled at the period 547-557H/ 1152-1162 A.D.

The author began his book with a long introduction which consists of basic knowledge of simple drugs, such as the conditions of testing drugs, examinations methods, and characteristics of various drugs.

Three tables kinds of tables were included, the first is an index to the second tables, the second kind of table contains detailed tables which form most of the book, each table of which consists of 16 columns under the following titles: Name, Description, Type, Experimental, Humors, Strength, Use in Head Diseases, Use in Respiratory Diseases, Use in Digestive Diseases, Use in the body as a whole, Method of administration, Dose, Contraindications, Antidotes, Substitutes, and number. The third kind of tables is eight-pages addendum which contains 230 entries, and is entitled "Medications that have two or three names".

Key Words: Simple Drugs, Islamic Medicine, Islamic Pharmacy, al-Alā'ī al-Magribi, Medical History.

#### Introduction

Simple Drugs Science is a very important branch in Islamic Medicine, and Tabular Form books –in this branchis a worthwhile phenomenon that hasn't been studied well.

The author of this book Ibrāhīm b. Abī Saʿīd b. Ibrāhīm al-Maġribī al-Alāʾī is one of the most important physicians in this field, and so is his book. In spite of this fact, his book hasn't been yet edited or studied as desired. This research aims to edit and study this book partially, and to be as an introduction for doing this.

In our study the linguistic origin of drug's idioms is determined, in addition to the recent scientific names of the drug and their botanical families, finally the therapeutic uses in complementary and homeopathic medicine were identified.

The book contains 409 medications of plant origin, 80 medications of animal origin, and 61 medications of non-organic origin.

#### The Used Manuscripts

In order to obtain the most precise version of the author's text, three manuscripts have been used and compared to each other, these manuscripts are:

- 1. Egyptian Bookstore "Dar al-Kotob" Manuscript, No. Tibb 43, 136 foliate, written in 1096 H.(1)
- 2. Mecca Haram Library Manuscript, No. 3595 Tibb, 139 foliate, written in 1276 H.(2)(3)
- 3. Royal Library of Denmark Manuscript, No. 114, 121 foliate, bought from Cairo in 1761 a.d, this means that it has been written before this time.(4)

The first manuscript will be considered as the origin, the other two manuscripts will be compared with it. The first manuscript will be D, the second will be H, and the third A.

## EDITING AND STUDY ADWIYAT HARF AL-THAL FROM TAQWĪM AL-ADWIYAH AL-MUFRADA MANUSCRIPT (TABLE OF SIMPLE DRUGS) WRITTEN BY IBRĀHĪM B. ABĪ SA`ĪD B. IBRĀHĪM AL-MAĠRIBĪ AL-ALĀ'Ī (LIVED IN 547H/1152 A.D)

Use in Respiratory Diseases	Use in Diseases of the Head	Strength	Humors	Experimental	Type	Description	Name
The fruit is useful for croup <sup>1</sup>	The humidity of its bells shines vision	Astringent, shining	Hot in the first, dry in the second	The soft	One	It's Bug <sup>2</sup> tree	Tharthar³ (Elm)
Stop bloody expectoration	Strengthen weak gum, and fix teeth	Astringent	Cold in the first, dry in the second <sup>4</sup>	The complete	One	Kinks complicated with interfering kinks, and at the kinks there is a thing like horse tail	Thanab al-khail (horsetail)
the swarf strengthens the heart, and cures heart pain	Useful for halitosis if caught in mouth, make vision more powerful, useful for alopecia as a paint	smooth	Moderate	Pure gold powder	One	Known	Thahab (Gold)
	Useful for alopecia, enhances hair growth, shines vision, useful for fistula. Green Cantharides with honey cure freckle	Putrefactive, burning	Hot and dry in the second	Golden	Species	A fly like hornet, spotted in black	Tharareeh (Cantharides)
	Useful for eye pains, eyelash dissemination, and hair in eyes, its ash with honey is useful for alopecia	Laxative	Hot and wet	Anyone <sup>5</sup>	One	Known	Thubab (Fly)

<sup>&</sup>lt;sup>1</sup> D: "palpitation" instead of "croup".

<sup>2</sup> A and H: "Nabk" instead of "Bug".

<sup>1</sup> The author wrote it so: "Tharthar", and this is repeated in all of the book, but all of medicine, plant, and linguists have written it: "dardar", maybe it's oversight from the author.

<sup>• (</sup>Cold in the first, dry in the second): missing in A.

<sup>&</sup>lt;sup>5</sup>(Anyone): missing in A.

Number	Substitutes	Antidotes	Contraindications	Dose	Method of administration	Use in the body as a whole	Use in Digestive Diseases
534	Plane	currant	For spleen	Two Derhams	Enteral and topical	Soft Elm with vinegar are useful for skin peeling, cure wounds, strengthen weak bones as a bandage.	The thick peel is phlegm laxative. The fruit is aphrodisiac
535	Cistanche	Lawzeenage	For throat	Two Derhams	Cooked	Dry without irritation, cure ulcers and wounds, useful for humeral injuries as a bandage, even if it was severe <sup>6</sup> .	Useful for tumors of stomach and liver, constipate, stop bleeding, for organ swelling as a bandage.
536	Twice of it from silver	Honey and musk	For bladder	Carat	In Kohl with antimony	Best cauterization and quickest curing that made by gold, as cauterization by gold is useful for swelled legs.	
537	Marsh nut	Milk and rose oil	Cause bladder ulcers	Give a very little amount	Topically	Take off warts and bad nails, useful for albinism, eczema, and scabies, cure carcinoma, useful for sciatica.	Abortifacient, diuretic, emmenagogue, break up calculus, useful for piles in pomades.
538	For alopecia mouse feces	Vinegar and Armenian clay	Indicate to air moldiness	Without estimation	Topically	Useful for hornet stings by massage, and it's said that it's used to reverse poisons harm.	

## Recent studies: Drugs determination<sup>7</sup>:


Number	References	French	Family	Scientific- Latin	English	Arabic Name
534	(5) (6) (7) (8)	Orme	Urticaceae	Ulmus campestris L. Fraxinus excelsior L. <sup>7</sup>	Elm	Dardar (Tharthar)
535	(5) (6) (7) (8)	Prele des champs	Equisetaceae	Equisetum arvense L.	Horsetail	Thanab al-khail
537	(9)	Cantáridas		Cantharis vesicatoria	Cantharides	Tharareeh

<sup>&</sup>lt;sup>6</sup> H: "recent" instead of "severe".

 $<sup>^{7}</sup>$  Flies aren't used in the rapies in modern medicine, and Gold is known, so I didn't care of determining them.

<sup>&</sup>lt;sup>8</sup> These two genera are called Dardar, the first genus also called "Bug tree", and the second also called "Lesan al-Usfour", and the author wanted to indicate to each of them, because he described Dardar with the first, and in the name "Lesan al-Usfour" he described it with: "Dardar fruit". For further explanation look in the listed references.

EDITING AND STUDY ADWIYAT HARF AL-THAL FROM TAQWĪM AL-ADWIYAH AL-MUFRADA MANUSCRIPT (TABLE OF SIMPLE DRUGS) WRITTEN BY IBRĀHĪM B. ABĪ SA`ĪD B. IBRĀHĪM AL-MAĠRIBĪ AL-ALĀ'Ī (LIVED IN 547H/1152 A.D.)



Mecca Haram Library Manuscript, No. 3595 Tibb

# The Drugs in Complementary and Homeopathic Medicine:

## Dardar (Tharthar) (10)

COMPOUNDS: Mucilage: yielding mainly D-galactose, L-rhamnose, D-galacturonic acid after hydrolysis. Tannins (3%). Caffeic acid derivatives: chlorogenic acid. Sterols: including, among others, beta-sitosterol, stigmasterol.

EFFECTS, INDICATIONS AND USAGE: The drug has diuretic and astringent properties.

Unproven Uses: Internally, the drug is used for digestive disorders and severe cases of diarrhea. Externally, it is used to treat open wounds.

CONTRAINDICATIONS, PRECAUTIONS AND AD-VERSE REACTIONS: No health hazards or side effects are known in conjunction with the proper administration of designated therapeutic dosages. MODE OF ADMINISTRATION AND PREPARATION: Elm bark is used both internally and externally in various preparations.

The ground bark is used for infusions. A decoction from the bark can be prepared using 2 teaspoons of the drug per cup of water. Externally, a 20% decoction is used, which is diluted 1:1 with water.

DAILY DOSE: The dosage of the decoction prepared from die bark is 1 cup 2 to 3 times daily. In powder form, a dose of 2 to 5 gm may be taken daily.

## Thanab al-khail (10) (11) (12)

COMPOUNDS: Flavonoids: (0.6 to 0-9%): apigenin-5-0-glucoside, genkwanin-5-O-glucoside, aempferol-3,7-di-0-glucoside, kaempferol-3-0-(6'-0-malonyl-glucoside)-7-0-glucoside, kaempferol-3-O-sophoroside, luteolin-5-

O-glucoside, quercetin- 3-O-glucoside. Caffeic acid ester (up to 1%): including chlorogenic acid, dicoffeoyl-mesotartaric acid. Silicic acid (5 to 7.7%): to some extent water-soluble.

Pyridine alkaloids: nicotine (traces), palustrine (in the gamatophytes and in the rhizome styrolpyrone glucosides, including equisetumpyrone).

EFFECTS, INDICATIONS AND USAGE: Horsetail has a mild diuretic and spasmolytic action in animal tests. The flavonoids and silicic acid contribute to the astringent effect. Indications Approved by Commission E: Infections of the urinary tract, Kidney and bladder stones, Wounds and burns. Internal preparations are used for post-traumatic and static edema, flushing-out therapy for bacterial and inflammatory diseases of the lower urinary tract and renal stones. It is used externally as a supportive treatment for poorly healing wounds.

Unproven Uses: In folk medicine, Equisetum arvense is used for tuberculosis, as a catarrh in the kidney and bladder regions, as a hematostatic for profuse menstruation, nasal, pulmonary and gastric hemorrhages, for brittle fingernails and loss of hair, for rheumatic diseases, gout, poorly healing wounds and ulcers, swelling and fractures and for frostbite. CONTRAINDICATIONS, PRECAUTIONS AND ADVERSE REACTIONS: Horsetail is contraindicated in patients who have edema due to impaired heart and kidney function. Health risks or side effects following the proper administration of designated therapeutic dosages are not recorded. A doctor should be consulted when the drug is utilized as a bath additive in cases of major skin lesions, acute skin lesions of unknown origin, major feverish and infectious diseases, cardiac insufficiency and hypertonia.

MODE OF ADMINISTRATION AND PREPARATION: Comminuted herb for infusions and other galenic preparations are available for oral administration. Comminuted herb for decoctions and other galenic preparations are used externally. To make a tea. pour 200 ml boiling water over 2 to 3 gm drug and boil for 5 minutes. Strain after 10 to 15 minutes. To make an infusion, use 1.5 gm drug per 1 cup water. A liquid extract is prepared in a 1:1 ratio in 25% alcohol.

DAILY DOSE: 6 g drug. The drug should be administered with plenty of fluids. The internal dosages are as follows: Infusion — 2 to 4 g. Liquid extract — 1 to 4 ml 3 times daily. Tea — 2-3 g per cup repeatedly during the day between mealtimes. External use: Compresses: 10 g drug to 1 liter. Homeopathic Dosage: 5 drops, 1 tablet or 10 globules every 30 to 60 minutes (acute) or 1 to 3 times a day (chronic); parenterally: 1 to 2 ml 3 times daily.

### Tharareeh (9)

COMPOUNDS: containing not less than 0.6% of cantharidin. Cantharidin is: Hexahydro-3aα,7aα-dimethyl-4β,7β-epoxyisobenzofuran- 1,3-dione. C10H12O4.

EFFECTS, INDICATIONS AND USAGE: externally as rubefacients, counter-irritants, and vesicants. They should not be taken internally or applied over large surfaces owing to the risk of absorption. The use of cantharides in cosmetic products is prohibited in the UK by law.

CONTRAINDICATIONS, PRECAUTIONS AND AD-VERSE REACTIONS: After ingestion of cantharides there is burning pain in the throat and stomach, difficulty in swallowing, nausea, vomiting, haematemesis, abdominal pain, bloody diarrhoea, tenesmus, renal pain, frequent micturition, haematuria, uraemia, severe hypotension, and circulatory failure. Oral doses of cantharidin of less than 65 mg have been lethal. A dose of 1 mg or contact with one insect can produce distressing symptoms. Skin contact results in blisters.

MODE OF ADMINISTRATION AND PREPARATION: Externally and Internally.

DAILY DOSE: A solution of 0.7% in flexible collodion is applied for the removal of warts and molluscum contagiosum.

### **Gold (9)**

COMPOUNDS: Gold salts or metallic gold.

EFFECTS, INDICATIONS AND USAGE: The main use of metallic gold in health care is now in dentistry. Gold may also be used as a colouring agent for some foodstuffs. In the treatment of rheumatoid arthritis, gold is used in the form of compounds such as auranofin aurothioglucose, and sodium aurothiomalate. The radionuclide gold-198 is used in radiopharmaceuticals.

CONTRAINDICATIONS, PRECAUTIONS AND AD-VERSE REACTIONS: There have been rare reports of hypersensitivity reactions to metallic gold.

MODE OF ADMINISTRATION AND PREPARATION: Externally and Internally, metallic and salt.

DAILY DOSE: Due to the compound.

#### **Conclusions**

The author explained five drugs in this chapter "BAB Adwiyah Harf al-Thal", two of the drugs are of plant origin, two of them are of animal origin, the last is of non-organic origin.

EDITING AND STUDY ADWIYAT HARF AL-THAL FROM TAQWĪM AL-ADWIYAH AL-MUFRADA MANUSCRIPT (TABLE OF SIMPLE DRUGS) WRITTEN BY IBRĀHĪM B. ABĪ SA`ĪD B. IBRĀHĪM AL-MAĠRIBĪ AL-ALĀ'Ī (LIVED IN 547H/1152 A.D.)

The drugs of plant origin belong to various genus and families, the families are Urticaceae and Equisetaceae.

All of the drugs mentioned have various indications and benefits which one can find in recent references.

Complementary and homeopathic references cited various effects of the 550 drugs, and regardless of being agreed with the effects cited by al-Alaai or not, these drugs have valuable usefulness.

### REFERENCES —

- Without author name, 1308 H, Fihrest al-Kotob alArabia al-Mahfouzha fil Kotobkhaneh al-Khediuyya, Cairo, Vol.6, page 16.
- Muteea al-Rahman Muhammad & Eid Adel, 2007, al-Fahras al-Mukhtasar li-Makhtootat Maktabat al-Haram al-Makki al-Shareef, National King Fahd Library, Vol.4, page 1819.
- Muteea al-Rahman Muhammad, 1987, al-Fahrasa al-Tahliliya li-Makhtootat al-Tibb wal-Saydala wal-Baytara fi Maktabat al-Haram al-Makki al-Shareef, Arriasa alAamma li-Sho'oun al-Masjid al-Haram wal-Masjid al-Nabawi, (Manuscript), pages 302, 303.

- Razzouk Faraj Razzouk, 1975, Royal Library of Copenhagen and its Arabic Manuscripts, al-Mawrid magazine, Vol.4, No.2, page 260.
- Issa Ahmad, 1981, Moajam Asmaa annabat, 2nd edition, Dar arraid al-Arabi, Beirut, pages 185, 76.
- Sankary Natheer, 1991, Mufradat Dioscorides Kama Zhaharat Ind Ibn al-Beitar, Aleppo university press, Aleppo, pages 45, 121.
- Al-Shihaby Moustafa & al-Khateeb Ahmad, 1996, Moajam al-Shihaby fi Moustalahat al-Uloom al-Ziraieya, 4th edition, Lebanon Library, Beirut, pages 759, 224, 277, 230.
- Al-Holou Sameer Ismaeel, 1999, The New Dictionary of Medicinal Plants, 1st edition, Dar al-Manara, Jeddah, page 98, 44.
- Sweetman Sean C., 2009, Martindale: The Complete Drug Reference, Pharmaceutical Press, 36th edition, China, pages 2276, 2316.
- Biagioli Lydia F., 2000, PDR for Herbal Medicines, Medical Economics Company, 2nd edition, USA, pages 269, 409.
- Vaughan J. G. & Judd P.A., 2003, The Oxford Book of Health Foods, 1st edition, Oxford University Press, page 91.
- Al-Wareh Hassan Basheer & Kaff al-Ghazal Rami & Mouchantat Ahmad Haitham, 1997, Medicinal & Aromatic Plants, 1<sup>st</sup> edition, Aleppo University Publications, Aleppo, pages 108, 109.

# A Study of a Persian Manuscript 'Ilajul Atfal' written by a Deccan Physician 'Syed Fazl Ali Shifai Khan' and its Translation into English

# Ashfaque AHMAD

Research Officer (Unani), National Institute of Indian Medical Heritage (C.C.R.A.S.), 3rd Floor, Osmania Medical College building, Putlibowli, Hyderabad-500095, India.. India,

e-mail: drashfaq.ccras@gmail.com

# - Summary -

Ilajul Atfal is a Persian manuscript written on the topic of pediatrics by Syed Fazl Ali Shifai Khan. Copies of the manuscript are available in different libraries of the world.

Unfortunately Ilajul Atfal has not been published nor translated into any language so far. Therefore keeping in view the importance of this manuscript, I took a project from government of India to edit and translate it into English. Now the original Persian text of Ilajul Atfal is going first time to be published along with English translation from National National Institute of Indian Medical Heritage (C.C.R.A.S.), 3rd Floor, Osmania Medical College building, Putlibowli, Hyderabad-500095, India. The details of study and contents of the manuscript are pointed out in this paper.

Key Words: Ilajul Atfal, Pediatrics, Manuscript

### **Introduction:**

■ Name of the Mss: *Ilajul Atfal* 

• Author : Syed Fazl Ali Shifai Khan (d. 1841 AD)

• **Period** : 1836 AD (Paper Mss)

Language : PersianScript : Persian

• Source : NIIMH, Library, Hyderabad and GNTC

Library, Hyderabad

Subject: Pediatrics
Pages: 300
Chapters: 70

Collated, Edited and Translated into English by: Dr.

Ashfaque Ahmad

Ilajul Atfal (Pediatrics) is in Persian language written in 1836 by a distinguished Tabeeb Syed Fazl Ali Shifai Khan for his patron Maharaja Chandu Lal. It is great honor for the author that the book was written on this subject (diseases of children) when pediatrics as a subject was not yet developed (till the mid 1800s). The manuscript under study has not been published so far which has a historical value. In view of the importance, utility and world wide interest in pediatrics we thought it necessary to collate and edit this Persian treasure and to translate it into English. Another

source of inspiration was our endeavor to bring out the scientific and medial masterpieces of Indian *Tabeebs* into light.

Hakim Syed Fazl Ali Shifai Khan was a learned physician with a number of works to his credit. He was a native of Shahjahanpur (U.P.) India. Shifai Khan went to Madras to receive medical knowledge from Hakim Ahmadulla Khan a much knowledgeable physician. He stayed there for sometime and attained perfection in *Tib*.

He migrated to Hyderabad and joined the court of Maharaja Chandu Lal (Prime Minister of Hyderabad) who was a great patron of learned men. He also served as personal physician of Nawab Sikander Jah (Asif Jah III, 1829) and Nawab Nasiruddaula (Asif Jah IV, 1829-1856). The title of Motamadul-Mulook was conferred on him. Among his pupil was Hakim Mir Inayat Ali Khan a skillful physician of Hyderabad whose family was very well known on account of its medical services and held place of distinction in Hyderabad Deccan. Syed Fazl Ali Shifai Khan authored many books like Ilajul Atfal, Risala Quwat La Yamut, Risala Chob chini, Moalijat Chandulal etc. He gave a great impetus to the promotion of the Unani healing art in South India. Due to the royal patronage of the ruler of Deccan, distinguished physicians from other Indian cities migrated to Hyderabad to settle there.

The manuscript understudy has not been published so far, neither translated in any language. Unfortunately there is lot of Arabic and Persian manuscripts in Unani Medicine destined to this fate awaiting their beneficiaries who can care, study and translate it in other languages so that the valuable prescriptions can come into light.

Before taking up the translation of this work I had prepared its final edition after collation with the manuscripts extant in different libraries.

Copies of Ilajul Atfal are preserved in National Institute of Indian Medical Heritage (CCRAS), Hyderabad, Government Nizamia Tibbi College Library, Hyderabad, A. P. Government Oriental Manuscript Library and Research Institute, Hyderabad, Ibn Sina Academy Aligarh, Maulana Azad Library Muslim University Aligarh and National Museum of Pakistan, Karachi.

### I came across six copies of this manuscript:

- 1. 1st copy with Accession no. 439 at National Institute of Indian Medical Heritage (CCRAS), Hyderabad has diameter of 5.5" x 8.5" and contains 313 pages with 12 lines on each page and 10 letters in each line. The script is ordinary, the green fish made holes here and there, though it is complete and bound it is difficult in some places to read due to the tear and worm eating. Important points and headlines are marked by red inks. Date of scribe given in the colophon is *Zee Qada* 1265 *Hijri* (1848 AD)
- 2. 2<sup>nd</sup> copy with Accession no. 792 available at Government Nizamia Tibbi College Library, Hyderabad, contains 364 pages with 13 lines in each page and 10 letters in each line. Date of scribe given in the colophon is *Rabiul Awwal* 1252 *Hijri* (1836 AD).
- **3. 3**<sup>rd</sup> copy with Accession no. 2197/1392 available at Government Nizamia Tibbi College Library, Hyderabad, contains 197 pages with 17 lines in each page and 13 letters in each line. Date of scribe given in the colophon is *Safar* 1257 *Hijri* (1841 AD). This mss is complete but script is not good, very difficult to read
- **4. 4**<sup>th</sup> copy with Accession no. 951 available at Government Nizamia Tibbi College Library, Hyderabad, contains 43 pages with 23 lines in each page and 27 letters in each line. Date of scribe given in the colophon is 7 *Rajab* 1249 *Hijri* (1833 AD). Major portion of this Mss is absent especially initial three chapters were not found.
- 5. 5th copy with Accession no. 3250/2396 available at Government Nizamia Tibbi College Library, Hyderabad, contains 120 pages with 17 lines in each page and 19 letters in each line. Date of scribe is not given. Major parts of chapter one are missing, remaining parts are in good condition.

**6. 6**<sup>th</sup> copy with Accession No. 9022 available at A. P. Government Oriental Manuscript Library and Research Institute, Hyderabad. It contains 226 pages having 15 lines in each page with 13 letters in each line. Date of scribe given in the colophon is 9 *Rabiul Awwal* 1249 Hijri (1833 AD).

I have made 5<sup>th</sup> copy with Accession no. 3250/2396 of Government Nizamia Tibbi College Library, Hyderabad my base manuscript because it is nearly complete, script is excellent, easy to read and error is minimal.

The text has been compared and collated with the other four copies to find out the right words in case of torn, missing and faded folios and differences are clarified in foot notes of the Persian texts. Persons concerned in editing manuscripts know fully well that the variations in different copies however appear well in the footnotes and also point to the effort and endeavor of the editor to clarify the differences but the degree of satisfaction achieved after the different copies help each other in reading the complete text and removing the difficulty, none other than the editor can perceive it.

The translation is aimed to the persons who are unaware of Persian language and want to access the experiences and findings of learned Unani physicians who compiled their treasures in that language. Many parts of the Persian text were ambiguous so an effort has been done in the translation to make it nearer to the author's meaning.

This book contains following 70 chapters and mere looking the names of the chapters it gives the impression how detailed description of each kind of diseases in children is carried out.

- Tadbeer Hamila wa Nufasa (Management of pregnancy and Puerperium)
- 2. Tadabeer Kullia Atfal (General Care of the Child)
- 3. Reehus Sibyan (Infantile Convulsion)
- 4. Atas Mutwatir (Continuous Sneezing)
- 5. Atash (Thirst)
- 6. *Ijtima Aab dar Ras* (Accumulation of fluid inside the skull)
- 7. Waram kharij Qahaf (Swelling out side skull)
- 8. Sarsam (Meningitis)
- 9. Tashannuj wa Kazaz (Convulsion and Tetanus)
- 10. Girya Tifl Wa Sahr (Crying of child and insomnia)
- 11. Al-Faza fin Naum (Fear during sleep)
- 12. Al-Faza fil Yaqza (Fear during awakening)
- 13. Dard Gosh (Earache, Otalgia)
- 14. Kharish dar Gosh (Itching in the ear)
- 15. Sailanul Uzun (Otorrhea)
- 16. Insibab Mawad Raddia (Suppuration in the ear)

- 17. Intifakh Ain (Swelling in the Eye lids)
- 18. Ramad (Conjunctivitis)
- 19. Bayaz Ahdaq (Whiteness of the pupil)
- 20. Sulaq (Blepharitis, Tarsitis)
- 21. Iltisagul Jafan (Sticking of eye lids)
- 22. Kabudi Chashm (Blueness of the eye)
- 23. Ehtibas dar Anaf (Obstruction in nostril
- 24. Laza Liththa (Irritation of the gum)
- 25. Awram Liththa (Swelling of the gum)
- 26. Awram Halaq (Pharyngitis)
- 27. Waram Lauzatain (Tonsillitis)
- 28. Istirkha Luhat (Elongation of uvula)
- 29. Surfa (Cough)
- 30. Zukam Wa Nazla (Cold and Coryza)
- 31. Waram Shash (Pneumonia)
- 32. Qula (Stomatitis)
- 33. Su-e-Tanaffus (Dyspnoea)
- 34. Kharkhara Seena (Snoring in the chest)
- 35. Fawaq (Hiccup)
- 36. Qai ba Ifrat (Vomiting)
- 37. Zof Meda (Stomach weakness)
- 38. Tajabbun Laban (Caseation of milk inside stomach)
- 39. Takassur Laban (Excessive milk production)
- 40. Haiza (Cholera)
- 41. Ishal (Diarrhea)
- 42. Etegal (Intussusceptions)
- 43. Maghs (Cramp)
- 44. Su Ul Qinya (Anemia)
- 45. Aam Bad (Paleness)
- 46. Nutu us Surra (Umbilical Hernia)
- 47. Fataq Wa Qeel (Hernia and Hydrocele)
- 48. Zaheer (Dysentery)
- 49. Deedan (Worm infestations)
- 50. Khurujul Maqad (Anal Prolapse)
- 51. Hurgatul Baul (Burning micturition)
- 52. Baul Fil Farash (Bed welting, Enuresis)
- 53. Usrul Baul (Painful or difficult urination)
- 54. Ehtibasul Baul (Retention of Urine)
- 55. Advia Mudirrah (Diuretic drugs)
- 56. Judri wa Hasba (Small pox and measles)
- 57. Hummiat (Fevers)
- 58. Bathur (Papules eruption)
- 59. Safa (Favus, Mycosis)
- 60. Sahjul Fakhaz (Excoriation of the thigh)
- 61. Thulul (Warts)
- 62. Quba (Ring worm)
- 63. Ghudud Unuq (Mumps)
- 64. Khanazir (Scrofula)
- 65. Surkh Bada (Erysipelas)
- 66. Shara (Urticaria)

- 67. Awram (Swellings)
- 68. Jarb (Scabies)
- 69. Harqun Nar (Burn)
- 70. Marz Jild (Chronic Skin Disease)

There are several interesting findings in this text which need systematic exploration and scientific validation, some of them are cited here for example:

'A scorpion is taken and burnt with sting, and its ash is preserved. This ash is applied to the palate and uvula of the infant by finger just after birth. The treated child will not be affected by scorpion sting'.

Use of *Majun Hafizul Ajinna* for first forty days of pregnancy gives immunity to the infant from *Ummus Sibyan*. It is written '*Majun Hafizul Ajinna* was given to a woman at the time she conceived and continued for 40 days then all her children born healthy and never acquired the disease'. Also a live scorpion is killed and poured in the oil of a lamp, the lamp is placed before the child, the scorpion with oil remains in the lamp for six days. This act also gives immunity to the scorpion sting.

### The author writes his experience:

'A person told *Hakim Nawab Alvi Khan* that his children used to acquire infantile convulsion at the age of 2-3 years. He was advised for *Majun Hafizul Ajinna* to be given to his wife at the time she conceives and to be continued for 40 days. After ingestion of this drug all her children were born healthy and never acquired the disease. This *Majun* was given to many patients and was everywhere successful. Dose: it should be given for forty days in 1<sup>st</sup> trimester, for forty days in 2<sup>nd</sup> trimester and for forty days in 3<sup>rd</sup> trimester.

### Ingredients of Majun Hafizul Ajinna:

- 1. Marwareed (Pearl) Unpierced 10 gm
- 2. Kaharba Shamai (Vateria indica, yellow amber) 10 gm
- 3. Busud (Coral) burnt and washed 10 gm
- 4. White and red Sandal 10 gm
- 5. Tabasheer (Bambusa arundinacea) 10 gm
- 6. Mazu, Afis (Querius infectoria, Oak Galls) un perforated, 10 gm.
- 7. Darunj Agrabi (Doronicum hookeri) 10 gm
- 8. Wood Saleeb (Paeomia emodi) 10 gm
- 9. Abresham (Silk Cocoon) 10 gm
- 10. Root of Enjibar (Polygonum bistorta) 10 gm
- 11. Gil Armani (Arminina Bole) 10 gm
- 12. Seeds of Handuana (Water melon) 25 gm
- 13. Seeds of Khurfa (Portulaca oleracea, Parselane) 25 gm
- 14. Silver leaves 20 pieces
- 15. Gold leaves 20 pieces

- 16. Amber Ash-hab (Ambergris) 1 gm
- 17. Syrup of Ghorah (sour grapes) 750 ml
- 18. Sugar 1500 gm
- 19. Pure Honey 500 gm

In the Chapter of Management of the pregnant and puerperal women (*Tadbeer Hamila O Nufasa* قلمات ريبدت) the author has enumerated the precautions that can prevent the miscarriage during pregnancy, for example he has written:

The woman should avoid all factors which can aggravate the miscarriage such as:

- 1. Trauma or falling,
- 2. Excessive coitus against normal position,
- 3. Venesection and purging during 1st and 3rd trimester,
- 4. Shock, fear, anxiety, anger,
- 5. Lifting of heavy weight,
- 6. Insertion of any drug inside the womb,
- 7. Exposure to excessive heat or cold,
- 8. Eating of sour, pungent and bitter things,
- 9. Congestion and overfilling of the stomach
- 10. Ingestion of toxic and bitter medication
- 11. Excessive enema or diuresis
- 12. Excessive hunger or thirst
- 13. Severe pain, fever, illness or uterus disease.

The author has also mentioned the treatment of children for frightening during sleep and awakening as he writes:

Some children wake up from a frightening dream and start crying. One of these conditions is that child has seen some frightening thing during wakefulness and the shape of that thing fixed to the mind, during sleep it reappeared in the mind and caused frightening.

**Treatment:** Frightening object should be ascertained and the fear is removed from the mind of the child. He should be made brave and familiar to that frightening object and should be engaged with some types of sports.

Formulation: Initially pure and fine rice is soaked in the water, a little of this rice water is given to child. The bone of the crab is burnt into ash and mixed with the sugar is also useful.

Another Formulation:

- 1. Roasted dried coriander
- 2. Chashm Sartan (Crab's eye)
- 3. Tabasheer (Bambusa arundinacea)
- 4. Zahr Mohra Khatai (Benzoar stone)
- 5. Fad Zahr Buzzi (Goat antidote)

All these drugs are powdered, added with sugar and given to the child.

#### Another formulation:

- 1. Peeled dried coriander,
- 2. Maghz tukhm kaddu shiri (Pumpkin seeds)
- 3. Tabasheer (Bambusa arundinacea)
- 4. White Sandal (Santalum album)
- 5. Gaozaban (Borago officinalis) flower
- 6. Abresham (Silk Cocoon)
- 7. Pearl imperforated
- 8. Zahr Mohra Khatai (Benzoar stone)
- 9. Milk of Amla
- 10. Post bairun Pista (Pistachio nut shell)
- 11. Post Zard Atraj (Citron shell)

All these drugs are crushed, powdered and added with sugar equal amount of all drugs and given to the child. In case of infants the drug should be given to the mother. Efforts are made for strengthening of the stomach of the mother and child such as Unani formulations like *Jawarish Mastagi* and *Jawarish Uod Shiri* should be given to the mother earlier. Thick vapors due to indigestion ascend to the brains which lead to discomfort of the stomach and fear during sleep.

### **Conclusion:**

I hope the researchers in the subject of pediatrics will get benefits from Unani prescriptions of this book and new compounds will come into light by working on the exploration and research of Unani drugs mentioned in this book which will contribute for reduction of many diseases in children. We should try to be more productive, focused, intuitive, analytical and creative.

### Acknowledgement:

I am grateful to the Director General, CCRAS, New Delhi and Director, National Institute of Indian Medical Heritage (CCRAS), Hyderabad for creating good working environment in the institute where our latent capacities through innovation and excellence could flower, and also for providing the facilities for printing the original Persian text of the Mss along with English translation the first time ever.

Thanks are also due to the Principal, Government Nizamia Tibbi College Library, Hyderabad, who has given me access to the manuscript of *Ilajul Atfal*.

#### — REFERENCES –

- Manuscript of *Ilajul Atfal*, 1833 AD, available at A. P. Government Oriental Manuscript Library and Research Institute, Hyderabad, India with Accession No. 9022.
- Manuscript of *Ilajul Atfal*, 1848 AD, available with Accession no. 439
  at National Institute of Indian Medical Heritage (CCRAS), Hyderabad, India
- Four copies of Manuscripts of Ilajul Atfal available at Government Nizamia Tibbi College Library, Hyderabad, India

# Diagnosis of Mizaj - a Unique Tool for Treatment in Unani Medicine

Md. Nafis IQBAL\*, Anis A ANSARI\*\*, Khalid Z. KHAN\*\*

- \*PG Scholar D/o Kulliyat, AKTC, AMU, Aligarh, UP, India
- \*\*Prof. D/o Kulliyat, AKTC, AMU, Aligarh, UP, India
- \*\*\*Prof. & Chairman, D/o Kulliyat, AKTC, AMU, Aligarh, India

e-mail: nafisnium22@gmail.com

# - Summary ·

Health care practitioners are aware of general guidelines for the use of medication in patients, whether young or old male or female of different body masses and so on. Ancient physicians worked on the theory of Mizaj عزم (temperament) most assiduously and finally established it as a principle or norm of treatment. With their penetration, they succeeded in locating the relationship between disease, various humours and the disturbance of temperament. They emphasized that the true objective of treatment was the rectification of this disturbance of Mizaj عزم (temperament).

Unani Tibb بصل (Medicine) provides a great emphasis on prescribing Medicine as Unani system not treat the disease only but also the root cause must be kept in mind. For this we not only consider the Mizaj جازم of drug but also the Mizaj جازم of individual is considered. This is the reason we treat sometimes with ilaj bil zid خال (analogue) depending upon the involvement of abnormal qualities or matters.

Key Words: Mizaj, Humour, Unani Tibb, Ilaj bil zid

### Introduction

The Arab physicians described the concept of Mizaj in a universal manner as compared to the modern concept of temperament that is limited to the psycho – somatic behaviour only. Therefore, the word temperament does not hold the same meaning as Mizaj meant in Greeco Arab medicine rather Mizaj has broader meaning and application.

In this regard, Grunner says, "the word temperament is not satisfactory for the Arabic word *Mizaj* which contains the idea of mixture so the medieval translators used the word "commixtio" or "complexio" which carry the idea of mixing or blending and weaving. But neither words fit in with modern usage. The word constitution is more meaningful to layman as referring to the makeup of physical body temperament as applies to the mental makeup. The word constitution carries the idea of something stationary and unchanging. One has therefore to use the word temperament in a psychological sense and in the medical sense; it should imply a blend of humours, since all four are present in every individual."

Azmi explains further saying, "there is another word constitution which is used as an equivalent of Mizajəتازم

This word means the natural condition of the body and mind and when it is used in chemistry, it denotes not only kinds and number of atoms but also the way they are linked. This meaning is fully in accordance with the elemental concept of temperament which I hold correct."

But, Shah has a different opinion, he says, "in modern medicine the terms "constitution" and "temperament" are often used synonymously but not so in the cannon of Avicenna. Constitution is tabiyat ביב comprised of seven physical factors al umur al tabaiyah, ששישלו עפרולו עפרולו (נפרולו נפרולו (mizaj) ששישלו נפרולים is one."³

This concept of temperament was originally introduced by Hippocrates when he stated that:

"It is more important to know what sort of person has a disease then to know what sort of disease a person has". Later Galen (131-210 AD) described this concept as 'Temperament'.

The temperament of an individual is not an incidental phenomenon. One attains temperament while in the womb by hereditary from parents and intrauterine and after birth by extra uterine environment. Once a temperament is established during foetal life it will be modified by ambient environmental factor alone.<sup>4</sup>

# :جازم Uniqueness of Mizaj

Out of many fundamentals the most important one of Unani medicine is that it recognizes the uniqueness of an individual. Narain says:

"it is a matter of daily observation that scarcely two persons can be found, not even twins, who are exactly alike in body and mind, so that they cannot be distinguish from each other".

Even in one family we observe that one child is strong and muscular, another weak and slender. One is sharp another dull; one is excitable another calm. They are brought up under same regimen and diet even then it so happens that in one large amount of fat accumulates beneath the skin and the abdomen (belly) becomes prominent, while in the other, the muscle get firm. These differences in humans are attributed to certain constitutional peculiarities which are called as temperaments.<sup>5</sup>

The humoral doctrine explains health as the result of the harmonious balance and blending of the four humors. An excess of one of the humors results in a dyscrasia, or abnormal mixture. Particular temperaments were associated with a relative abundance of each humor. The sanguine, phlegmatic, choleric (or bilious), and melancholic temperaments are roughly equivalent to different personality types, and suggest vulnerability to characteristic disorders. According to Avicenna, Allah has made all kinds of people as well as all kinds of beasts and they can be roughly categorized into four types. In fact, Hippocrates idea that people could be categorized according to "types" was very popular and was used as key to health care and maintenance. Hippocrates, and later Avicenna, taught how each type could live a healthier and happier.

Central to the practice of Tibb بنا is the concept of Mizaj and its importance as part of the total diagnosis procedure. As such, Tibb attaches considerable importance to assessing a patient's authentic Mizaj as a precursor to a therapeutic approach based on his or her uniqueness.

### Objective of Diagnosis

- The objectives of the *Tibb* diagnosis are:
- To determine the temperament of the patient
- The qualitative frame the disorder falls into
- The nature of the humoral imbalance
- The body tissues or organs affected by the disorder
- The Pathway that the patient's disorder is following

### Method of diagnosis

Disease is an abnormal state of the human body which, primarily and independently but not secondarily, disturbs normal functions. Disease may, thus, be a disorder of temperament or structure.<sup>8</sup>

Causes of disease in Unani system are the same as in the Allopathic system, as internal and external corresponding to "Asbabe-Dakhila" عى لخاد بابس and "Asbabe-Kharjia"ىجراخ بابسا exciting and predisposing causes and "Asbabe Moid", عوم بابساء heredity corresponding to "Tawarus", ثراوت mechanical and physical causes to "Asbabe بابسار"and "Asbabe Mizajia" ایقرفت بابسار" بابسا"chemical causes to "Asbabe Sammiya" بابسا عمس and indigenous causes to "Asbabe Khiltiah." بابسا اىطلخ No cause is left out and even parasitic causes find place through not dealt in detail with individual parasites. Hence Unani is as scientific as Allopathy. Methods of diagnosis and treatment in Unani are also parallel. In Unani the symptoms are divided (i) Alamat-e-Munzir, رذن م تامال corresponding to precursory symptoms, (ii) Alamat-ezahirya,یر □اظ تامالع corresponding to direct or endopathic symptoms, (iii) Alamat-e-Shirkiya عكرش تامالع to sympathetic symptoms, (iv) Alamat-e-Makamiya,وتامال ع corresponding to local symptoms, (v) Alamat-e-ىماق Badaniyaعندب تامال عال to constitutional symptoms, (vi) to subjective symp\_ یصخش تامال *Alamat-e-Shakhsia* to objective عيبط تامال Alamat-e-Tabeyae عبط تامال symptoms or physical signs, (viii) Alamat-e-Mushakkhisa to pathognomic symptoms and many others peculiar to Unani.9 Any changes in the temperament bring about in the persons state of health. Thus disease is an expression of imbalance of humours. Human temperament is determined by the four humours found in the individual body and thus there are four types of temperament in all human beings.

Bhika and Haq observed that central to practice of Unani medicine is the diagnosis of temperament, rather than individual disease. It is the art of identifying an individual's authentic temperament and then serving their physic, in the process of preserving their peculiar ideal state of health. Although the number of possible temperaments is virtually infinite, for practical reasons, *Tibb* has narrowed them down to the four temperamental types as hypothesized by Galen: sanguineous, phlegmatic, melancholic and bilious, with each person having a dominant plus a sub-dominant temperament practice, a patient's dominant and subdominant temperament is identified by the response to a battery of empirically-derived questions.

Encompassing the biological, psychological, emotional and social dimensions. These assess a number of the patient's personal, constitutional and lifestyle factors:

There are ten parameters upon which a person is tested. Therefore, the signs and symptoms by which the temperament is diagnosed are classified into following ten divisions.

- 1. Malmasسمل (tactile sensation)
- 2. Lahm-wa-shahm מכוני פ מכן (flesh and fats)
- 3. Ashar راعش (Texture of hair)
- 4. Laun-e-badan ندب نول (colour of the body)
- 5. Hay'at-al-a'za □ئىى (stature of the organ)
- 6. Kaifiyat-al-infi'al اعفن تاىفى (quality of passiveness of the organs)
- 7. Naum-wo-yaqzah ظقى و مون (sleep and wakefulness)
- 8. Af'al al-a'za اضعال الاعف (bodily functions)
- 9. Fadhlat al-badan ندب تالض (excreta of the body)
- 10. Infi'alat nafsaniyah اعناسفن لاعفنا (psychic reactions)<sup>11,12</sup>

# Principle of treatment

In Unani system of Medicine the principle of treatment is quite different from that of the modern system of medicine. *Tibb* adopts a holistic approach to diagnosis, linking a number of empirical, time proven traditional techniques, so arriving at an accurate identification of the nature and cause of the disorder, within the context of the temperamental and humoural theory. Once this is achieved, the practitioner is in a position to understand the disorder, and adopt the appropriate healing strategies.

A lot was done and developed by Hippocrates and Galen, but the Arabs worked on the theory of temperament most assiduously and finally established it as a principle or norm of treatment. With their penetration, they succeeded in locating the relationship between disease, various humours and the disturbance of temperament. They emphasized that the true objective of treatment was the rectification of this disturbance of temperament.<sup>13</sup> Therapy in Unani medicine is based on the understanding that a particular illness has developed in the patient due to a disharmony in his/her temperament, which has deviated from ideal. Treatment is therefore aimed directly at restoring balance to patient's temperament or humours. Ranges of disease are specific to the particular *Mizaj* جازم person and a particular person has more tendencies to develop amraze تىساسح دوز ,shara عرش,zood hassasiyat راح ضارما paar تىساسح دوز و 🗆 دعم ضارما,amraze meda wa ama دلج ضارما,amraze jild -per جازم در اب etc.). Similarly barid Mizaj سرقن rigras عاعما

son are more prone to amraze barida دراب ضارما (waja'ul mafasil) دراب عجو, simne mufrat, طرفم نمس nazlae barid كراب □لزن etc.).

So by knowing their *Mizaj* خاخ we can easily design their life style, dietary habits and other regimens according to their needs to keep them healthy. *Mizaj* of a person is greatly influenced by *asbabe sittah zarooriya* بالب (six essential factors), occupation and environment etc. So if we succeed to make equilibrium between adaptation of healthy measures and avoiding harmful measures in respect to factors influencing *Mizaj* we can easily avoid the forthcoming health consequences.

The principle of treatment is to treat the disease with drugs of opposites. There are degrees prescribed to assess the quantum of the disease and there are similar methods to assess the quality of medicine.<sup>9</sup>

# **Therapeutics**

In Unani system of medicine diseases are treated by prescribing anti-temperament drugs. As human beings are endowed with different temperament drugs also have their own temperament or combination of temperament ranging from  $1^{st}$  to  $4^{th}$  degree. Therefore, a drug may be hot, old, moist or dry. The disease can be cured by administrating a drug having a temperament that is exactly opposite to the pathological shift in the Mizaj, to bring its normal position. This is a notion of great importance to clinician both from point of physiology and psychology as well as the diagnosis and treatment.

Choice of drug of specific quality depends upon the nature and type of the disease. The proper drug is that which is contrary to the nature and qualitative pattern of the disease. The treatment of disease is, thus 'Bilzid' دض لااب (allopathic), where as health is preserved by 'Bilshakal' لكش الله (analogue). If the normal and original temperament of the affected organ is known, it is easy for the physician to determine the extent of abnormality and

the proper dosage for its cure. Thus, if the affected organ is primarily of cold temperament but the disease is hot, it is a sign of gross abnormality necessitating strong cooling doses. When however the original temperament is hot and the disease is also of the same quality mild cooling doses will suffice. <sup>8</sup>

#### Conclusion

Mizaj אָלָס of a person and their tendencies to develop particular diseases may be a better and latest tool to tackle the various diseases prior to their onset hence to reduce the ever increasing mental and economical loads on medical fraternity and the health care system respectively. Proper and correct diagnosis of Mizaj אַלָּס of disease and correct selection of medicines which may lead to rational approach in the treatment of diseases and maintenance of health too, with least damage to human body.

### REFERENCES

- Gruner, O.C. "The four temperaments in Avicenna's Tract on Cardiac drugs and Essay on Arab Cardiopathy" IHMMR New Delhi, and IHTR Karachi Hamdard foundation press Pakistan 1983 p.119.
- Azmi, A.A. "Basic concept of Unani medicine a critical study, department of history of medicine", Jamia Hamdard, New Delhi, 1995, pp 57-58.

- Shah, M.H. "Temperaments Explanation and Interpretation in philosophy of medicine and science" compiled by department of philosophy, medicine and science, IHMMR, New Delhi 1972, p123.
- 4. Zaidi, I.H. "Introduction in Temperamentology, A Scientific Appraisal of Human Temperament", First edition, Aligarh, 1999, pp-6-8
- Narain, R. "Health care of temperament and constitutional defects", Second revised edition, Sri Satguru Publications, Delhi, 1996, pp. x, xi
- Magner, N. Lois. "A History of Medicine", Taylor & Francis Group, Second Edition 2005, p.99
- Burns, K. "The History and Theory of Temperaments in Islamic Medicine", 2001. [Cited from http://www.islamonline.net]
- Shah, M.H. "The General principles of Avicena's Canon of Medicine" Idara kita-ul-shifa, Darya ganj New Delhi, 2007, p 140, 361
- Naimatullah, S. "Theories and Philosophies of Medicine", IHMMR New Delhi, Second Edition 1973, pp.87, 88.
- Bhika, R and Haq, M.A, Tibb-Tradition Roots of Medicine in Modern Routs to health. Mountain of light, Johannesburg, South Africa, 2000, PP-54, 58-61.
- Ibn Sina, Abu Ali Husain bin Aabdullah, "Al Qanoon Fil-tibb", book
   I, English Translation of the critical Arabic text, Jamia Hamdard, New Delhi 1993 pp190-196.
- Ahmad, S.I. "Al umoor Al Tabiyah", Saini printer New Delhi, 1980 p.
   60
- 13. Aziz, M.A. and Hameed, A. "Arab Medicine and its revelence to Modern medicine", IHMMR, New Delhi 1977, p-20.
- Jurjani SI Zakhira Khawarizm Shahi (Urdu Translation by Hadi Hasan Khan) Vol I Lucknow: Munshi Nawal Kishore; 1996, pp.14-26
- Arora, B. R, "Proceedings of the symposium on dermatology and Unani system of Medicine" Hamdard National Foundation Monograph No. 4, New Delhi 1986, p.7

# **Graeco-Arabic Concept of Narfarsi (Eczema)**

Amjad ALI \*, M. A. SIDDIQUE\*\*, Tanzeel AHMAD\*\* and Ahsan ILAHI\*\*\*

- \* Deoband Unani Medical College, Deoband, Saharanpur, U.P. India. e-mail: amjadalimzn@gmail.com
- \*\* National Institute of Unani Medicine, Magadi Main Road, Bangalore, India.
- \*\*\* Ahsan Herbal Care, Venous Tower, Near Jamia Urdu, Medical Road, Aligarh.
- e-mail: ahsanilahiamu@gmail.com

# Summary ·

Narfarsi is a Persian term used to describe Eczema. The word "eczema" is derived from a Greek word "Ekzein" which means to boil out. Eczema is an inflammatory condition of skin, a form of dermatitis, marked by dryness, rashes, itching, the blister formation, and exudation of fluid.

Key Words: Narfarsi (Eczema), Graeco (Unani)-Islamic Medicine.

### Introduction

Narfarsi (Eczema) is a major health care problem and one of the most common skin disorders that affects a large chunk of population in today's world. Due to lack of availability of wholesome and safe medicine in the treatment of eczema, it has continuously been the thrust area for the researchers of different system of medicine. Unani system of medicine is a treasure trove for effective and innocuous drugs. Ancient Unani scholars have described the disease and recommended many drugs for its effective treatment in their respective manuscripts. In present paper, we have reviewed the Graeco-Arabic history of Narfarsi, definitions of Narfarsi by ancient scholars, pathogenesis of Narfarsi in Graeco-Arabic literature, etiology of Narfarsi in the light of Graeco-Arab Medicine, classification, principles of management and finally conclusion.

# **Graeco-Arabic history of Narfarsi**

There is much evidence that the skin diseases were recognized and therapeutic efforts were attended even when the first social structure of human evolved. The skin diseases have been documented in the mummies of ancient Egypt dating 5000 years ago. The Eber's and Edwin Smith's papyri of over 3000 years showed a lot of treatment of skin diseases including eczema. The Herbrew Bible, had described dermatological diseases and their therapy some 2700 years ago [1]. Zakaria Razi (850-923AD) an eminent Unani phy-

sician has described *Narfarsi* as a skin disease in which there is vesicles formation associated with intense itching and burning [2]. Ibne Sina (980-1037AD) a legendry Unani physician and author of famous book "*Al-Qanoon-Fit-Tib*" has given the detail description of the disease under the heading of *Jamra* and *Narfarsi*.

نامسا ناذه كلذ ريغوة ويسرافلا رانااو ميجلاب قرمجلات مشيركشخلل شدحم قرحم طفنم لاكا رشب لك على والحلا المبر مقرحم طفنم للكا رشب لك على والحلا المبر نم ويسرافلا رانال مسا قلطا المبرو يكلاو قرحلا شادح الحفنم قرحم للكا قلمنها سنج نم رشب كانه ناك الم على كك كلف عادوسها ليهلق قدالمها يوارفس نوكيو وبوطرو يعس ويف كانه ناك قريغص قريبك روشب عم نوكيو ريعقتها ليهلق الم على قرمحها مسا قلطاو رشبها و نايه على اريشك داح طلخ ريشك نوكيو قبوطر ريغ نم وضعا المحفيو ناكمها دوسي المبرو يسمرت محل اريبك ليهلق ورشبو الصاغ في وادوسها المبرو يسمرت محل اريبك ليهل ورشبو الصاغ في وادوسها عيم و قرم لوالها يف تأدسها له قتبها رشب كانه نكي المهنو ورمحها ويوكي قرحم يواكمها نع ليسي المك وي عيش منم ليسيو رمحها ويوكي قرحم يواكمها نع ليسي المك ويش منم ليسيو رمحها ونوكيو اليصاصر ناك المبرو دوساً منول يف يدامر عضومها على اليم عم لب قرم قدص ريغ نم مب الفيطم ديدشها بيمالها على نوناقها » (داوسها على المها يه نوناقها » (داوسها

Ibne Sina described "Jamra and Narfarsi sometimes used commonly for any blister having itching, irritation and burning. The burning of the lesion is as severe as the burning of fire. It is sometime used for a blister which is corrosive, burning and irritative that may spread with Damvi Madda (sanguineous substance) and very rarely with Sawdavi Madda (black bilious substance). It is usu-

ally caused by *Khilte Haad* which is bilious in nature" [3].

Similar description is present in the manuscripts of renowned Unani physician, like Abul Mansoorul Hasan Qamri (990AD) quoted:

يف ضرعت بي ملو قكح امن إف يسراف ل ران ال امأو" القيقر عام قى لتمم تاخاف امدعب شدحي قرحل اقديدش عاض عال القيقر عام قرثك مبسسو

"Narfarsi is a *Waram* (inflammation) associated with *Khujli* (itching) and *Sozish* (burning) on touching" [4].

Ahmad Al Hasan Jurjani (1200AD), Ibne Hubul Baghdadi (1234AD) and Ibnul Qaf Maseehi (1233AD), had also described the disease in their manuscripts [5,6,7].

Nafees Bin Auz Al Kirmani (1448AD), described the disease as:

لك لاقي نافدارتم نامسا اهنا بقيسرافلا رانلاو قرم جلا" ببسب قشيركشخلل شدحم قرحم طقنم لاكأل رشب امهنم سنج نم رشب وعم ناك امب قيسرافلا رانلا تصخ المبرو قرحلا نفعتلا قليلق قيوارفص قدام نم طيقنت يعس ويف قلمنلا ويسيفن تاجلاعم)" وادوسلا قليلقو

"Jamra and Narfarsi are often used as synonymous terms. The corrosive substance is supposed to cause itching and burning and hence it is termed as Narfarsi. Sometime there is formation of blisters which slowly spread and cause irritation. It is believed that there is involvement of such a Safravi Madda (bilious substance) that does not get infected" [8].

### As quoted by Dawood Antaki (1541-1599AD):

نال و سرفال یف مترشکل کلنب یمس بیسراف ران" قرمح رانل قرح مبشت میف قنئاکل روشبال راشتنال رمظو لکآت و انایح اردتساو اطوطخ لاطتسا امبرو ابملت قرکذت) «قیقر مد ریسی عم یوارفص طلخ متدامو قعرسب (بابلال علوا

"The name *Narfarsi* is given to this disease because it is more prevalent in Faras, and there is intense itching and burning in the lesion" [9]

Akbar Arzani (1721AD), Haider Ali Khan (1294Hijri) and Mohammad Azam Khan (1813-1902AD) also described the disease in their valuable texts [10,11,12].

Going through the manuscripts of the period after Ibne Sina, it can be inferred that most of the Unani physicians of the later period has followed the path of Ibne Sina and described the disease merely with little language difference.

### Definitions of Narfarsi by ancient scholars

The word "Eczema" is derived from a Greek Word "Ekzein" which means to boil out [13-15]. In Unani system of medicine, the eczema is known as "Narfarsi," "Chajan" and "Akota" [16].

Abul Mansoorul Hasan Qamri (990AD), author of "Ghina Muna" describes that Narfarsi is a Waram (inflammation) associated with Khujli (itching) and Sozish (burning) on touching" [4].

Ahmad Al Hasan Jurjani (1200AD), author of "Zakhirae Khawarizm Shahi" describes, that Narfarsi are the vesicles associated with intense burning and itching [5].

According to Abul Hasan Ahmad Bin Mohammad Tabri, Narfarsi is the disease in which large blisters are formed accompanied with severe burning and pain. In this disease, skin becomes *Ghaleez* (thick), disease does not spread itself in skin, rather it spreads locally at its own place. '*Raqeeq Khilt*' that is responsible for the causation of the disease becomes dissolve (*Tahleel*) and '*Ghaleez Khilt*' remain in the body [16].

Akbar Arzani, and Ahmad Al Hasan Jurjani, renowned Unani scholars described in their respective manuscripts that *Narfarsi* is a skin disease characterized by the appearance of vesicles formation associated with itching and burning [17].

Ghulam Jilani, defines *Narfarsi* (eczema) as a type of skin disease in which, there is burning sensation on the lesion as it is burning of fire [18]

# Pathogenesis of Narfarsi in Graeco-Arabic literature

There are so many pores in the skin through which dissolution occurs; therefore, whenever *Tabiyat* fails to find any normal route for elimination of wastes, it disposes the wastes towards the skin. Thus, the wastes appear in various forms, mostly in blisters and abscesses. Hence, the skin is a major organ to receive the wastes from muscles and vessels [19,20].

Narfarsi is a humoral disease in which "Lateef Safravi Mavad" are disposed of towards the skin which appear in the form of yellowish blisters with severe burning and itching. The itching and burning is due to "Laze aur Ha-d nature of Safra"; along with Safra, some 'Ghaleez Mavad' are also accumulated. Being Lateef Safra usually dissolute with ease leaving behind the 'Ghaleez Mavad' which are responsible for its chronicity and infectivity. Further 'Lateef Mavad' are thrown out more superficially, where as 'Ghaleez Mavad' are not thrown so superficial thus they stay in deeper parts of skin and disease process is continued. Putrefaction seldom occurs in the lesions of Narfarsi [3,8,13].

# Etiology of Narfarsi in the light of Graeco-Arab Medicine

Eminent Unani physicians gave detail description of etiology of the disease in their valuable texts. They have narrated the following causative agents for this disease.

Ibne Sina (980-1037AD), a legendary Unani physician and the author of the famous book, "Al Qanoon Fit Tib" has narrated that Narfarsi is caused by "Khilte Haad" which is Safravi (bilious) in nature [3].

Abul Mansoorul Hasan Qamri (990AD), the author of "Ghina Muna" describes that Narfarsi results from "Hiddat and excess of Dam (blood)" [4].

Ibne Hubul Baghdadi (1243AD), a well-known Unani scholar and author of "*Kitabul Mukhtarat Fit Tib*" describes that Narfarsi is caused by "*Raqeeq Khilt*" [6].

Another eminent Unani physician Ibnul Qaf Maseehi (1233-1286AD), stated in his book "*Kitabul Umda Fil Jarahat*" that *Narfarsi* is caused by the intermingling of abnormal *Safra* and *Sawda*, with dominance of *Safra* in *Narfarsi* [7].

Ghulam Jilani the author of "Makhzane Hikmat" has described the following predisposing factors which may be responsible to cause disease [18].

- 1. Zoafe Aam
- 2. Zoafe Aasab
- 3. Less excretion of waste metabolic products
- 4. Fasade Dam
- 5. Deedane Ama'a
- 6. Certain diseases like Nigras, Wajaul Mafasil etc.
- 7. Zamanae Hamal
- 8. Dentition Period

### Classification

The classification of eczema is difficult not only because nomenclature is controversial, but also because in many cases the precise cause is unknown. Multiple factors play the role in the etiology; however eczemas are classified as follows.

Unani physicians have classified eczema (*Narfarsi*) according to the characteristic features of eruption i.e. shape of rashes and presence or absence of fluid in them. Several types are described here [3,8,16].

- 1. According to appearance:
  - Aabledar
  - Yabis
- 2. According to colour:
  - Siyah
  - Rasasi
- 3. According to severity:
  - Haa'd
  - Muzmin

### **Principles of Management**

In Unani system of medicine, the management of eczema is quite effective. The eminent physicians like Abu Bakar Mohammad Bin Zakaria Razi, Ibne Sina, Akbar Arzani,

Ismail Jurjani, and many other legendary physicians have described the basic principles of treatment for *Narfarsi* (eczema) under the following headings [2,3,5,7].

- 1. Istifragh: It is the method of elimination of the 'Akhlate Fasida' from the body. These 'Akhlate Fasida' are harmful for body, and enhance the disease process if remain stagnant in the body. So there is the need of the elimination of these 'Akhlate Fasida' from the body. 'Nuzj' must be given before elimination by administering 'Munzije Safra or Sauda' as the case needed. After the appearance of features of 'Nuzj' in the respective 'Khilt', any of the following methods may be used for Istifragh in Narfarsi.
  - a) Fas'd
  - b) Hijamat
  - c) Irsale Alaq
- 2. Tabreed wa Tadeel: 'Tabreed' is mainly required for 'Khilt' which, is present in interstices and below the skin and responsible for 'Sozish and Laza' (burning and irritation). By 'Mubarridat' like Roghane gul and Kafoor breaks the 'Hiddat' of causative 'Khilt' and minimizes the symptoms arising from 'Hiddat and Laza'. Similarly 'Tadeel' is practiced with the objectives of normalizing the qualities of 'Safra'. Infact 'Tadeel' means to bring back the 'Mizaj of Khilt' towards normal and since in this disease, 'Haa'd and Laze Safra' is causative with excess 'Mizaji Hararat' so that excess 'Hararat' should be returned to normalcy. It is usually done to neutralize the small amount of 'Akhlate Fasida' that remains within the body after Istafragh. Here 'Tadeel wa Tabreed' are almost synonymous. And for this purpose various drugs have been mentioned in Unani text. Some of them are as under.
  - Gule Surkh (Rosa damascena)
  - Kafoor (Cinnamomum camphora)
  - Chiraita (Swertia chirata)
  - Chobchini (*Smilax china*)
  - Sirka (Vinegar)

### 3. Commonly used single Unani drugs

- a) Ushba (Smilax ornata)
- b) Shahtara (Fumaria parviflora)
- c) Unnab (Zizyphus sativa)
- d) Mundi (Sphaeranthus indicus)
- e) Sarphoka (Tefrosia purpurea)
- f) Neem (Azadirachta indica)
- g) Hina (Lawsonia inermis)
- h) Chobchini (Smilax china)
- i) Afsanteen (Artemisia absinthium)
- j) Red rose (Rosa damascena)

### 4. Commonly used compound formulations

- a) Arqe Mundi
- b) Arqe Chiraita
- c) Arge Shahtara
- d) Sharbate Musaffi
- e) Nuqoo Shahtara
- f) Sharbate Unnab
- g) Majoon Chobchini
- h) Habbe Musaffi
- i) Joshanda Musaffi
- i) Itrifal Shahtara

### 5. Local Application of Murakhkhi and Muhallil drugs

Many of Unani physicians emphasized the application of *Murakhkhi* and *Muhallil* drugs locally over the lesions frequently either in the form of ointment or oil for early healing. For this purpose following drugs may be used.

- a) Roghane Gul (Oil of Rosa damascene)
- b) Roghane Kamela (Oil of Mallotus philippinensis)
- c) Roghane Kunjad (Oil of Sesamum indicum)
- d) Roghane Zaitoon (Oil of Olea europea)
- e) Sufoofe Qooba (ingredients: Phitkiri birya, Suhaga birya)
- f) Sufoofe Hikka (ingredients: Barge Hina, Maghze Badam talkh, Kamela, Khashkhash, Gule Surkh, Nar mushk, Sange jarahat)
- g) Sufoofe Bars (ingredients: Babchi, Mundi ,Sarphoka, Halaila siyah, Barge hina, Barge Neem)
- h) Sufoofe Zimad (ingredients: Suhaga biryan)
- i) Marhame sada (ingredients: Bees wax ,Coconut oil, Suhaga biryan)

Moreover, they stressed to avoid food like sour, sweet, reddish in the diet of the patient.

#### **CONCLUSION**

The clinical study on *Narfarsi* (Eczema) and review of literature presented in this dissertation provide certain im-

portant and fruitful information regarding the usefulness of Unani formulation in the management of *Narfarsi*.

### REFERENCES -

- Bernhill, L. Raymond: Text book of Dermatopathology. Mac Graw Hill Publishing Division, New York; 1998:17-25.
- Khan SA, Khan I. K: Jahane Tib. Shumara 2. Vol. 6. Quarterly Journal of CCRUM. Ministry of H & FW, Govt. of India, New Delhi; 2004: 214.
- 3. Ibne Sina: Al Qanoon Fit Tib. Vol. 4. Jamia Hamdard, New Delhi; 169-170
- Qamri A. M. H: Ghina Muna Ma Tarjuma Minhajul Ilaj; A copy in Library of NIUM, Bangalore. 402.
- Jurjani I: Tarjuma Zakhirae Khuwarzam Shahi. Vol-8. Lucknow: Matabe Nami, Munshi Naval Kishore; 18.
- Ibne Hubul: Kitabul Mukhtarat Fit Tibb. CCRUM. Ministry of H & FW, Govt. of India, New Delhi; 2007: 178-179.
- Maseehi I. Q: Kitabul Umda Fil Jarahat. Vol. 1. CCRUM. Ministry of H & FW, Govt. of India, New Delhi; 175.
- Aouz N. B: Moalijate-Nafeesi. Matabe Nami Munshi Naval Kishore, Lucknow; 504.
- Antaki D: Tazkiratul Albab Wal Jame Lil Ajabul Oojab. Darul Qutub Al Ilmiyah, Lebanon; 1998: 66-67.
- 10. Arzani A: Meezanut-Tib. Faisal Publication, Deoband; 2001: 240-241.
- Khan M. A:Akseere Azam. Matabe Nami. Munshi Naval Kishore, Lucknow; 1298 AH: 512-513.
- Khan H. A: Majmaul Bahrain. Matabe Nami. Munshi Naval Kishore, Lucknow; 586.
- Behl P. N, Aggarawal A, Srivasatva G: Practice of dermatology.
   19th edition. New Delhi: CBS Publishers & Distributors; 2002: 126-130,139-140,146-149.
- Kumar V et al: Pathological Basis of Disease. 7<sup>th</sup> edition. Elsevier India Pvt. Ltd, New Delhi; 2005: 1254-1255.
- James E, Fitzpatrick, John LA: Dermatology Secrets in colour. 2<sup>nd</sup> edition. Jaypee Brothers Medical Publishers Pvt. Ltd. New Delhi; 2001: 49.
- Tabri M. A: Moalijate Buqratia. Vol. 2. CCRUM. Ministry of H & FW, Govt. of India, New Delhi; 1997: 221.
- Arzani A: Tibbe-Akbar. (Urdu translation by Hakim Mohd Hussain), Deoband: Faisal Publication; 700.
- Jilani G: Makhzane Hikmat. Vol-2. 1stedition. Aijaz Publishing House, New Delhi; 1996: 693-698.
- Kabeeruddin M: Tarjuma Wa Sharah Kulliyate Nafeesi. Idarae Kitab Al Shifa, New Delhi; 135-136.
- Ibne Zoher: Kitabut Taiseer Fil Madawa Wal Tadbeer CCRUM. Ministry of H & FW, Govt. of India, New Delhi; 1984: 193-194.

# The Tangiers School of Medicine and its Physicians: A Forgotten Initiative of Medical Education Reform in Morocco (1886-1904)(x)

Francisco Javier MARTÍNEZ-ANTONIO

Instituto de Historia, CCHS-CSIC, Madrid (Spain) Instituto de Historia, CCHS-CSIC, c/Albasanz, 26-28 28037 Madrid (Spain)

e-mail: ahsanilahiamu@gmail.com

e-mail: franciscojavier.martinez@cchs.csic.es

### Summary

In 1886, the Spanish army medical officer Felipe Óvilo Canales (1850-1909) opened up a school of medicine in the Moroccan city of Tangiers. This school was originally sponsored by the Spanish government and intended to provide a number of Spanish Franciscan priests and young upper-class Moroccans a basic education in Western medicine. Later, with support from Sultan Hassan I, it was transformed into a training centre for Muslim military doctors for the Moroccan army. My paper will try to present a brief perspective of the creation and teaching method of the School, as well as of its first graduating class of physicians, in an attempt to rescue a forgotten initiative of medical education reform in Morocco.

Key Words: Spanish-Moroccan relationships, late 19th century, medical education reform, Tangiers School of Medicine, Dr. Felipe Óvilo Canales, Moroccan physicians.

### Introduction

On the 15<sup>th</sup> June 1886, the Spanish army medical officer Felipe Óvilo Canales (1850-1909) was appointed to a post in the Spanish diplomatic Legation in the Moroccan port city of Tangiers to start up what was officially designated as a "school of medicine".

x) Institutional acknowlegments: This paper has been written with the support of a grant from the "Juan de la Cierva" programme of the Spanish Ministry of Science and Innovation, ref. number JCI-2007-123-287.

This school was initially sponsored by the Spanish government and intended to provide a number of Spanish Catholic missionaries and those young Moroccans "who demand it" an "elementary and practical" education in Western medicine<sup>2</sup>. A cherished initiative of Spain's late 19<sup>th</sup> century "Africanism", the School also owed much to the general impulse of administrative, economic, military or educational reforms promoted by Sultan Hassan I (1873-1894) in the country<sup>3</sup>.

In relation to this, from 1890 on, the School became an institution mainly devoted to the training of physicians for the Army and thus similar to the Schools of Military Medicine of Cairo (*Abu Zabal*, 1827), Istanbul (*Mekteb-i* 

*Tibbiye-i Adliye-i Şahane*, 1827-1839) and Teheran (*Dâr al-Fonun*, 1851)<sup>4</sup>. In this paper, I will briefly outline the creation and teaching method of the School, as well as the identity and trajectory of its first graduating class of physicians in an attempt to recover a forgotten initiative of medical education reform in late 19<sup>th</sup> century Morocco.

# OPENING, METHOD AND EVOLUTION OF THE TANGIERS SCHOOL OF MEDICINE

Shortly after arriving at Tangiers, on the 3<sup>rd</sup> September 1886, Dr. Felipe Óvilo received the teaching material, the medical and laboratory instruments, the drugs and the furniture he had asked the Spanish ministries of War and Foreign Affairs for the School. With them, he set up the lecture room and the little dispensary which his project needed<sup>5</sup>. Before the end of October 1886, he had managed to install everything in the former Girls' School run by the Spanish Franciscan missionaries, which served as provisional premises for two years. The School was officially opened on the 23<sup>rd</sup> November and Óvilo started his classes with two Franciscans (Anselmo González and Daniel Devesa) and a Spanish civilian as students<sup>6</sup>. In a report he sent to the Min-

x) Institutional acknowlegments: This paper has been written with the support of a grant from the "Juan de la Cierva" programme of the Spanish Ministry of Science and Innovation, ref. number JCI-2007-123-287.

istry of Foreign Affairs a year and a half later, he commented how he also had "let it be known with the greatest discretion" that those young Muslim Moroccans who showed interest in "acquiring some medical knowledge" would be accepted at the new institution. As a result, a number of them "with or without talent" applied and six of them were taken in between December 1886 and June 1887.

The School's method always had a strong focus on a practical teaching of medicine. A student's notebook which has been preserved shows how Óvilo gave very condensed theoretical lessons using a method of short questions and answers9. For example, the fourth lesson, on the spine, started like this: "What is the spine? It is a bony stalk composed of 24 bones"; "How are those bones called?" Vertebrae"; "How many parts is the spine composed of? Three parts. The cervical spine with seven vertebrae, the dorsal spine with twelve, and the lumbar spine with five", and so on<sup>10</sup>. Óvilo combined this basic conceptual teaching on anatomy, physiology and therapeutics with the use of wax models, two skeletons (bones and muscles), wallpapers (plants, minerals, animals, body parts), a Zeiss microscope, autopsy instruments and laboratory equipment<sup>11</sup>. Besides, students were quickly integrated in the clinical and surgical work of the dispensary<sup>12</sup>. We have not been able to fix how many years this training was supposed to last, but around 1890 its first students were already being referred to as doctors in the press and publications, as will be shown later.

A general account of the School's method was directly given by Óvilo in an interview for the journal *Archivo Político-diplomático de España* in 1888:

"The teaching method followed by Mr. Óvilo, the School Director, is, as it has been said, practical; his disciples learn from patients while the unavoidable theoretical lessons are supported by posters, models, instruments, etc., which make oral explanation easier. With this method, which was followed in Arab schools of the 10th century, but with the most modern knowledge of science, the students of the Tangiers School of Medicine learn all subjects at the same time but in a progressive manner; general ideas in the beginning, specific details later and a thorough study in the end, when they are ready and prepared for it. Such is the plan we have heard from Mr. Óvilo and it must not be mistaken since Professors from the Faculty of Medicine and from the Military Hospital of Madrid, who have had the chance to listen to the [Moroccan] students with more competence than ourselves, have publicly and warmly praised the state of their education"13.

This might not seem a proper medical education anyway and would confirm the views of those who have described the School as a place for the training of "medics", "nurses" or "aux-

iliaries"14. However, its unconventional teaching method was derived from the valid experience of Óvilo himself. Shortly after beginning his medical studies, the Queen Isabel II was ousted from Spain and a revolutionary republican period developed between September 1868 and December 1874. During those years, a profound transformation of higher education took place which, in the field of medicine, was characterised by a rise in the number of cities which offered medical studies and by the creation of "Free Medical Schools" that replaced the traditional Faculties of Medicine<sup>15</sup>. In those schools, great emphasis was given to clinical and experimental practice and to disciplines hitherto absent or undervalued in the syllabus, such as physiology, histology, hygiene or toxicology. Teaching and learning had to take place in the dissection theatre, the laboratory, the museum and the hospital and should last one or two years less than usual. Óvilo was essentially trained as a doctor in the Free Medical School of Madrid, located in the Provincial Hospital of Spain's capital city, and graduated in October 1870 when he was only 20 years old, a fact that did not prevent him from attaining a solid prestige as physician and hygienist<sup>16</sup>. In my opinion, he successful.

A first substantial change took place in the Tangiers School in 1888. The relevance attributed by the minister of Foreign Affairs, Segismundo Moret, to Spanish activities in Morocco led to the creation of a new Spanish Hospital in Tangiers (opened on the 25th November 1888), designed and administered by the Franciscan missionaries, but staffed by military doctors<sup>17</sup>. The School moved there and benefited from better facilities and more resources. Another important change occurred in 1889-1890. In the first year, Óvilo had an audience with Hassan I in Tangiers during the visit of the sultan to the city in September-October<sup>18</sup>. He informed Hassan I about the School and as a result the sultan publicly expressed his wish that the institution became a place for training military doctors for his army19. Some months later, in May 1890, Óvilo travelled to Fez to remind the sultan of his promise and, after another personal audience, Hassan I decided to send six new students to the School to be trained as military doctors<sup>20</sup>. In the following years and until its closure, most if not all students of the centre were Muslim Moroccans who received "accommodation and a suit" from the Sheriffian government during their studies and were expected to serve in the askar (modern army) units after their training21.

The last years of existence of the School, between 1896 and 1904, are uncertain. Its founder and director, doctor Óvilo, was sent to Cuba on the 14<sup>th</sup> December 1896 to take part in the last war of Cuban independence that ended with the defeat of Spain by the United States in 1898<sup>22</sup>. He was so disappointed at this decision, which ignored and interrupt-

ed his manifold activities in Morocco at a crucial moment, that immediately after returning to Spain because of a disease he resigned from the army and never took up his post in Tangiers again<sup>23</sup>. After his departure, the School was directed in succession by Óvilo's former colleagues in the city Ramón Fiol Jiménez, Severo Cenarro Cubero and Joaquín Cortés Bayona and kept a seemingly sombre existence until at least 1904<sup>24</sup>. In a report dated 14<sup>th</sup> October 1899, the Spanish Minister in Tangiers Emilio de Ojeda spoke about "three or four students who languish in its deserted rooms" and the "absenteeism and insubordination" they usually showed towards the School and their teachers<sup>25</sup>.

# THE FIRST MOROCCAN PHYSICIANS OF THE TANGIERS SCHOOL OF MEDICINE: IDENTITY, FAMILY BACKGROUND, MEDICAL EDUCATION, PROFESSIONAL PRACTICE

We have not yet been able to identify all the young Moroccans that studied medicine in Óvilo's school in Tangiers. In any case, there existed two groups for sure, the classes of 1886-1887 and 1890-1891, each one of them composed of six students<sup>26</sup>. Óvilo himself wrote down the names of the first six in a report: Mustapha al-Zaudi, Mohammed Dukkali, Hamed Romani, Hamed ibn al-Hasmi, Mohammed al-Awami and Hamed Ahardan<sup>27</sup>. Not all of them completed their studies. For example, al-Awami died in October 1887, to Óvilo's despair because he thought that "due to his spirit and perseverance, he would have honoured the institution most"28. Ahardan "did not show enough skills" and left the school very soon, while al-Hasmi could not regularly attend classes in some periods due to family affairs, though he probably resumed his studies later<sup>29</sup>. Zaudi, Dukkali and Romani were the most regular and diligent students and they were usually referred to as Óvilo's "disciples"30.

These first six students belonged to the upper or upper-middle class of Tangiers or Northern Morocco in general. For instance, the Ahardans were considered part of the "Muslim aristocracy of Tangiers" and one of the richest families of the city, where there even existed a neighbour-hood named after them<sup>31</sup>. Mohammed Ahardan was the son of Abdesselam Ahardan, "agent" of Sultan Hassan I in the city, *amin* (secretary, administrator) of the port customs and closely allied to the Abdessadaq family which occupied the posts of *bascha* of Tangiers and *kaid* of the Riff several times during the 19<sup>th</sup> and early 20<sup>th</sup> century<sup>32</sup>. The Dukkalis were also a traditional Tangerine family, though its influence spread throughout Morocco. The grandfather, Musta-

pha ibn Djilali Dukkali, had been granted by sultan Mulay Abderrahman ibn Hicham (1822-1859) the monopoly of animal skins commerce in the country and also the right of exploitation of an important antimony mine located in the qabila (tribe) of Andjera, between Tangiers and the Spanish enclave of Ceuta<sup>33</sup>. His son, Mohammed Dukkali became an important government official and also an Italian protégée, escorting the Italian embassy to Fez in 1873 as shown in the book *Marocco* first published by the famous Italian writer Edmundo de Amicis in 1876. Despite this, he was closely associated later to Spanish activities in Tangiers, as member of the Board of the Spanish Chamber of Commerce (1887) and by giving the Spanish government the land where the new Spanish hospital was built in 1888, sometimes known as the "hospital of Ducali [sic]" or the "hospital of Ducali's [sic] orchard"34.

The Zaudi were not a family as rich and powerful as the former two, but they were genuinely Tangerine, as their last surname Tandjaui indicated (the Ahardan and Abdessadaq originally came from the Riffian qabila of Temsamam; the Dukkali from the Atlantic region of Dukkala). Mustapha al Zaudi was the son of the fqih (expert in Islamic law) Si Abdesselam al-Zaudi and his older brother had become the amin of Sidi Mohammed Torres, representative of the sultan in Tangiers to deal with foreign consuls (this post was called naib and his office, the Dar al-Niaba)35. Finally, we have managed to find some uncertain data about the families of al-Hasmi and al-Awami. The first could have been the son of an important army general, Mohammed ibn al-Hasmi, whom the Spanish military engineer and explorer Julio Cervera Baviera considered a very influential man within the Makhzen (power elite)36. In 1891, the general took part of the embassy sent to Spain and was described as being the commander of the army units at the Sus, the southernmost province/kingdom of Morocco<sup>37</sup>. But Óvilo's student could have also been a member of one of the several relevant families of that name that lived in dchoûr (villages) around Tangiers38. The name al-Awami could also be found in similar villages around the city<sup>39</sup>.

Going back to medical education, the three "disciples" of Óvilo, Zaudi, Dukkali and Romani, soon embarked on an initiative that was never again to be repeated in the short history of the Tangiers School of Medicine. In the beginning of 1888, Óvilo asked and was given permission by the Spanish Legation and Ministry of Foreign Affairs to take the three of them to a study trip in Spain<sup>40</sup>. Between March and April, they travelled via Cádiz and Sevilla to Madrid, where they visited some of the most important medical, hygienic and intellectual institutions of the city, with which Óvilo himself had been closely involved before being appointed

to Morocco. They included the Provincial Hospital, the Military Hospital, the Spanish Society of Hygiene and the *Ateneo* of Madrid. The students took some exams at Madrid's Faculty of Medicine, which they passed "with the best results", and showed their skill to physicians of the Military Hospital, as seen in the interview to Óvilo we mentioned before<sup>41</sup>. They were even given a reception by Spain's Regent Queen, María Cristina of Habsburg, at the Royal Palace<sup>42</sup>. This was not their first royal audience, at least for Zaudi, who had met Hassan I in 1887, during a Spanish embassy to Rabat, and in 1889, during the visit of the sultan to Tangiers, on both occasions in the company of Óvilo<sup>43</sup>.

As we said before, it was from 1890 onwards that these three students probably started working as doctors. That year, Romani was supposedly allowed to work on a ship of Moroccan pilgrims travelling to Mecca, on a trip organised by a member of Tangiers' upper class<sup>44</sup>. In 1892, the three doctors were involved in their first military medical work outside Tangiers. A harsh conflict had arisen at that time between Andjera tribesmen and the Moroccan regular army, which caused a substantial number of casualties among both parties. The Spanish dispensary provided medical care to everyone diseased or injured while Óvilo and his disciples also travelled to the regular army main camp to assess its sanitary condition and assist those who needed it<sup>45</sup>. The following year, two of the three Moroccan physicians probably joined doctor Severo Cenarro in a hurried trip to the Mogador Island lazaretto (in front of the city of Mogador, nowadays Essauira), where he had to supervise the organisation of a quarantine for several thousand pilgrims returning from Mecca that were suspected of being affected by cholera<sup>46</sup>. The Sanitary Council of Tangiers (in operation since 1840 and similar to those of Istanbul, Alexandria or Tunis) had ordered the pilgrims to be sent there with two Spanish civil doctors, Gustavo Prieto and Sotero García de Mayoral. But following the news of a small cholera outbreak, the Council decided to send its medico de sanidad or medico consultor (medical consultant) himself, doctor Cenarro, in order to avoid the spread of the epidemic throughout the country, as what happened for the last time in 1878 (Óvilo had been the medical consultant at that moment but his suggestions had been rejected)<sup>47</sup>.

We do not know for certain, even if we consider it highly possible, that the three Moroccan physicians helped in the assistance of choleric patients and in the display of sanitary measures against the cholera epidemic that affected Tangiers in 1895. Dr. Cenarro, as head of the Tangiers Hygiene Commission (founded in 1888) and medical consultant of the Sanitary Council, as well as Dr. Óvilo, in that occasion acting as commissioner appointed by the Spanish govern-

ment to study the epidemic, led the fight against cholera in the city and it would have been normal that the Moroccan physicians took part in it in one way or another<sup>48</sup>. After that date, we have found only scarce data about Zaudi, Dukkali and Romani, who were never mentioned by their names (actually, they could have been other late students of Óvilo). In 1899, the French doctor based in Algeria Louis Raynaud, in a mission of the Sanitary Council of Tangiers to assess the condition of the Mogador Island lazaretto, found in that city one of the Moroccan physicians whom he could never assess his medical knowledge as he was always "drunk with wine and absinthe and intoxicated with kif (hashish)"49. On the contrary, Raynaud had heard of three "very reliable" of his colleagues who worked as military doctors in "Tangiers or Marrakech" where they "practised their science with proficiency"50. In 1902, in a guide of Tangiers, reference was made within the city's medical corps to "three Arab physicians, old students of doctor Óvilo"51.

### **CONCLUSION**

The growing weakness of the Moroccan government, the disorientation of Spanish initiatives in Morocco after the loss of Cuba and the Philippines in 1898, the French ascendant on Morocco after the Algeciras Conference of 1906 and the uncertainty surrounding the destiny of Tangiers after the establishment of the French and Spanish Protectorates in Morocco in 1912, all these circumstances contributed to make the future uncertain for the first Moroccan modern physicians trained at the Tangiers School of Medicine. As an example, the Spanish physicians who followed Óvilo in the Tangiers Legation forgot about the School and seemed not to count on the existing Moroccan physicians for any help in the competition to colonise the country<sup>52</sup>. On the other hand, the French authorities issued a dahir (decree) on the 12th April 1916 which actually limited the exercise of modern medicine in French Morocco to French doctors or to those trained in European universities, while accepting the right of "natives" to practise "Arabic medicine, save for vaccine procedures"53. Following this dahir, the Direction Générale du Service de Santé du Maroc (French Morocco's Central Board of Health Services) affirmed in 1919 that a diploma of the Tangiers School had nothing but "the value of a certificate issued to a nurse"54.

It is not unusual then that most of the first six modern Moroccan physicians trained at the Tangiers School did not continue practising medicine. The exception was probably the least expected, Hamed ibn al-Hasmi, whom we have found as a local informant of the Spanish army pharmacist Joaquín Mas-Guindal in the Atlantic town of Larache

(within the Spanish Protectorate) at the end of the 1920s. However, Mas-Guindal did not give any information about the profession of al-Hasmi at that time and just included him among the "Hebrew and Muslim element" which provided him with precious data about Moroccan pharmacology and botany<sup>55</sup>. Apart from this, we have just found a mention to Mohammed Dukkali in 1916 in the Spanish newspaper *La Época*, where he was said to have studied medicine with Óvilo and to have become an Italian national, as his father had been<sup>56</sup>. Nothing was said about his profession too. Finally, a 1921 French publication on Tangiers mentioned Mustafa al-Zaudi and affirmed that he had studied medicine in Tangiers "but has never practised"<sup>57</sup>.

The last comment exemplarily shows how the evolution of historical circumstances in Morocco had a lasting negative impact on the historical account of the Tangiers School of Medicine, its first class of physicians and Óvilo himself. Even such an exhaustive study of military reform in 19th century Morocco as that of the American historian Wilfrid J. Rollman did not say a word about any of them<sup>58</sup>. The prestigious French historian Jean-Louis Miège included a picture of Óvilo in his classic multi-volume opus Le Maroc et l'Europe but made no reference to him or to his activities. For the Moroccan historian Abdelhak el Merini, "in 1889, a Spanish medical mission arrived at the country but it lacked any use, apart from some health care provided [to the population] by the physician in charge"59. And the rigorous Spanish historian (recently deceased) Ramón Lourido attached most of the merit for the School's opening to the Franciscan missionary José Lerchundi<sup>60</sup>. I hope that this brief paper helps begin to put an end to the oblivion and distortion which have surrounded the history of this important initiative of medical education reform in late 19th century Morocco.

### - REFERENCES -

1. Some of my publications which include data on this topic are MARTÍNEZ ANTONIO, Francisco Javier. «Higienismo, regeneracionismo, africanismo. El doctor Felipe Óvilo Canales y la Escuela de Medicina y el dispensario de Tánger (1886-1899)», en Thierry Desrues, Ferrán Izquierdo (coords.) Actas del I Congreso del FIMAM, Barcelona, FIMAM, 2005; MARTÍNEZ ANTONIO, Francisco Javier. «Regeneracionismo, sanidad y discurso racial: Felipe Óvilo Canales y la confluencia entre España y Marruecos a finales del siglo XIX», en Dynamis, 29 (2009a), pp. 73-96; MARTÍNEZ ANTONIO, Francisco Javier. Intimidades de Marruecos. Miradas y reflexiones de médicos españoles sobre la realidad marroquí a finales del siglo XIX, Madrid, Miraguano Ediciones, 2009b; MARTÍNEZ ANTONIO, Francisco Javier. «Dos dedos de una misma mano». Propuestas para un nuevo análisis de las relaciones entre España y Marruecos a finales del siglo XIX. En: Francisco Javier Martínez Antonio, Irene González González (eds.) Regenerar España y Marruecos. Ciencias y educación en las relaciones hispano-marroquíes a finales del siglo XIX. Madrid, CSIC, in press.

- 2. Despacho del Director General de Sanidad Militar al Ministro de Estado. Madrid, 15 de junio de 1886. Archivo del Ministerio de Asuntos Exteriores y Cooperación, Fondo Histórico, Personal. Expediente de Felipe Óvilo Canales. P-237. LOURIDO, Ramón. El padre Lerchundi y los centros médico-sanitarios en Tánger y Chipiona. En: Ramón Lourido (coord.) Marruecos y el padre Lerchundi. Madrid, Mapfre, 1996, pp. 201-231; LÓPEZ GARCÍA, Bernabé; RAMÍREZ, Ángeles. Felipe Óvilo: testigo del cambio en el Marruecos de fines del siglo XIX. En: Ángeles Ramírez, Bernabé López García (eds.) Antropología y antropólogos en Marruecos. Homenaje a David M. Hart. Barcelona, Bellaterra, 2002, pp. 157-170; MARTÍNEZ ANTONIO, 2005.
- On the question of Moroccan reforms, see MIÈGE, Jean-Louis. Le Maroc et l'Europe (1830-1894), 4 vols., Paris, PUF, 1961-1963; ROLL-MAN, Wilfrid J. The "New Order" in a Pre-colonial Muslim Society: Military Reform in Morocco, 1844-1904, 2 vols., Unpublished PhD Thesis, 1983; LAROUI, Abdallah. Esquisses historiques sur le Maroc d'aujourd'hui, Casablanca, Centre Culturel Arabe, 1993; LAROUI, Abdallah. Les origines sociales et culturelles du nationalisme marocain (1830-1912), Casablanca, Centre Culturel Arabe, 2001; SIMOU, Bahija. Les reformes militaires au Maroc de 1844 à 1912, Rabat, Université Mohammed V, 1995; MENNOUNI, Mohammed. Mazahir Yakadat al Magreb al Hadiz, Tomo I, Casablanca, Almadaris, 1999; MERINI, Abdelhak el. L'armée marocaine à travers l'histoire. Rabat, El Maarif Al Jadida, 2000; PENNELL, Charles R. Morocco since 1830. A History. London, Hurst & Company, 2000; MOREAU, Odile, EL MOUDDEN, Abderrahman (eds.) « Reforme par le haut, reforme par le bas: la modernisation de l'armée aux 19e et 20e siècles ». Quaderni di Oriente Moderno, XXIII (LXXXIV), 5 (2004). Monographic issue; BEN SHRIR, Khalid. Britain and Morocco during the Embassy of John Drummond Hay, 1845-1886. London and New York, RoutledgeCurzon, 2005; MARTÍNEZ ANTONIO, in press.
- 4. Studies on some aspects of these institutions in KUHNKE, Laverne. Lives at Risk. Public Health in Nineteenth Century Egypt. Berkeley, University of California Press, 1990; EL-AZHARY, Amira. The creation of a medical profession in Egypt, 1800-1922. Syracuse, Syracuse University Press, 1991; LONGUENESSE, Elisabeth (dir.) Santé, médecine et société dans le monde arabe. Paris, L'Harmattan, 1995; ANASTASIADOU-DUMONT, Méropi. Médecins et ingénieurs ottoman à l'âge des nationalismes. Paris, Maisonneuve & Larose, 2003; MOREAU, Odile. L'empire ottoman à l'âge des réformes. Les hommes et les idées du nouvel ordre militaire, 1826-1914. Paris, Maisonneuve & Larose, 2007; EBRAHIMNEJAD, Hormoz. Medicine, Public Health and the Qajar State. Patterns of Medical Modernization in Nineteenth Century Iran. Leiden, Brill, 2004; EBRAHIMNEJAD, Hormoz (ed.) The Development of Modern Medicine in Non-Western Countries. London and New York, Routledge, 2009.
- 5. MARTÍNEZ ANTONIO, 2005.
- El Ministro Plenipotenciario de España en Marruecos al Ministro de Negocios Extranjeros de S.M. Jerifiana Sid Mohammed el Torres. Tánger, 23 de noviembre de 1886. Archivo de la Misión Franciscana en Tánger, Legajo V, B-239.
- Escuela de Medicina y Dispensario español en Tánger. Reseña de su organización y trabajos. Informe del Dr. Felipe Ovilo y Canales al Ministro de Estado. Tánger, 31 de marzo de 1888. Archivo General de la Administración, Fondo Histórico de Marruecos, Caja M-310.
- 8. Ibídem.
- Prontuario médico, sin fecha. Archivo de la Misión Franciscana de Tánger.
- 10. Ibídem.
- Escuela de Medicina y Dispensario español de Tánger. Gastos pagados desde la instalación hasta el día 31 de marzo de 1888. Tánger, 14 de abril de 1888. Archivo General de la Administración, Fondo Histórico de Marruecos, Caja M-310.

- 12. MARTÍNEZ ANTONIO, 2005.
- 13. "Escuela española de Medicina en Tánger", Archivo Político-diplomático de España, 30th March 1888.
- 14. On the Tangiers School of Medicine as a place for training "medics", "nurses" or "auxiliaries", see LOURIDO, 1996, p. 212; ROLLMAN, 1983, pp. 717-718; DEL PINO, Domingo. La primera escuela de medicina de 1886. *Tánger y otras utopías*, 16 de agosto de 2009. [http://www.tangeryotrasutopias.com/2009/08/la-primera-escuela-de-medicina-de-1886.html Date of consultation: 5th October 2010]
- 15. On medical education in 19th century Spain, see DANÓN, Josep. La enseñanza de la medicina en la Universidad española. Barcelona, Fundación Uriach 1838, 1998. On Madrid's "Free School of Medicine", see PORRAS GALLO, María Isabel. Buscando la renovación de la enseñanza médica en la España decimonónica: La Escuela Teórico-Práctica de Medicina y Cirugía del Hospital General de Madrid y la Escuela Práctica de Medicina y Cirugía de Pedro González de Velasco. Medicina e Historia, 1 (2002), pp. 1-15.
- 16. Cuerpo de Sanidad militar. Hoja de servicios de D. Felipe Óvilo y Canales. Archivo General Militar de Segovia, 1ª sección, O-25.
- 17. LOURIDO, 1996, pp. 216-228.
- 18. El Director de la Escuela de Medicina de Tánger al Ministro Plenipotenciario de España en Tánger. Tánger, 20 de octubre de 1889. Archivo General de la Administración, Fondo Histórico de Marruecos, Caja M-310.
- 19. Ibídem
- FERNÁNDEZ RODRÍGUEZ, Manuel. España y Marruecos en los primeros años de la Restauración (1875.-1894). Madrid, CSIC, 1985, pp. 242, 259-264.
- El Ministro Plenipotenciario de España en Tánger al Ministro de Estado. Tánger, 20 de septiembre de 1899. Archivo General de la Administración, Fondo Histórico de Marruecos, Caja M-310.
- 22. MARTÍNEZ ANTONIO, 2005.
- 23. Ibídem.
- 24. Dr. Cortés was appointed for the post on the 22<sup>nd</sup> January 1898 and kept his post until the 26<sup>th</sup> September 1904. Cuerpo de Sanidad Militar. Hoja de servicios del doctor Joaquín Cortés Bayona. Archivo General Militar de Segovia, 1<sup>a</sup> sección, C-3535.
- Informe del Ministro Plenipotenciario de España en Tánger al Ministro de Estado. Tánger, 14 de octubre de 1899. Archivo General de la Administración, Fondo Histórico de Marruecos, Caja M-310.
- The second group of students arrived at Tangiers on the 16<sup>th</sup> December 1890, so they probably started their lessons in January 1891. *El Liberal*, 27<sup>th</sup> December 1890.
- 27. Escuela de Medicina y Dispensario español en Tánger. Reseña de su organización y trabajos. Informe del Dr. Felipe Óvilo y Canales al Ministro de Estado. Tánger, 31 de marzo de 1888. Archivo General de la Administración, Fondo Histórico de Marruecos, Caja M-310.
- 28. Ibídem.
- 29. Ibídem.
- See, for example, "El Imparcial en Marruecos", El Imparcial, 17th August 1887; El Liberal, 5th April 1888; BOADA Y ROMEU, José. Allende el Estrecho. Viajes por Marruecos (1889-1894). Barcelona, Seix, 1895, pp. 26-29.
- 31. "Desde Tánger. Los derechos de España", La Libertad, 18th March 1921; RÉSIDENCE GÉNÉRALE DE FRANCE AU MAROC. Villes et tribus du Maroc. Vol. VII. Tanger et sa zone. Paris, Éditions Ernest Léroux, 1921, pp. 197-198.
- 32. Ibíd., pp. 196-198.
- 33. Ibíd., p. 203; "Un documento curioso", El Día, 15th February 1907.

- 34 "Cámaras de Comercio", El Día, 20th March 1887; "El padre Lerchundi", El Día, 15th November 1887. On the "hospital of Ducali" (Dukkali was spelled Ducali, Dukaly or Doukkali, depending on the language or publication), see "El padre Lerchundi", El Día, 15th November 1887, "África: su reparto y colonización", El Día, 18th December 1893.
- RÉSIDENCE GÉNÉRALE DE FRANCE AU MAROC, 1921, pp. 201-202; "El Imparcial en Marruecos", El Imparcial, 17th August 1887.
- 36. "Una conferencia sobre Marruecos", *La Época*, 18th December 1890.
- "Noticias. La embajada marroquí", Diario Oficial de Avisos de Madrid, 22nd July 1891.
- There were al-Hachmi moqqadems and notables in the villages of Ziaten, Djebila, Mediouna, Fraihin, Bougdour and Sania. RÉSIDENCE GÉNÉRALE DE FRANCE AU MAROC, 1921, pp. 380, 382, 385, 394, 396.
- 39. Ibíd., p. 379.
- Despacho del Ministro de Estado al Ministro Plenipotenciario de España en Tánger. Madrid, 3 de marzo de 1888. Archivo General de la Administración, Fondo Histórico de Marruecos, Caja M-310.
- El Director de la Escuela de Medicina de Tánger al Ministro de Estado. Tánger, 23 de mayo de 1888. Archivo General de la Administración, Fondo Histórico de Marruecos, Caja M-310.
- El Liberal, 5th April 1888; El Liberal, 17th April 1888; "Escuela española de Medicina en Tánger", Archivo Político-diplomático de España, 30th March 1888; FERNÁNDEZ RODRÍGUEZ, 1985, p. 242.
- 43. "El Imparcial en Marruecos", El Imparcial, 17<sup>th</sup> August 1887; El Director de la Escuela de Medicina de Tánger al Ministro Plenipotenciario de España en Tánger. Tánger, 20 de octubre de 1889. Archivo General de la Administración, Fondo Histórico de Marruecos, Caja M-310.
- El Ministro Plenipotenciario de España en Tánger al Ministro de Estado. Tánger, 28 de junio de 1889. Museo de Pontevedra, Colección Solla, T. Caja 233.
- "Marruecos", El Día, 31st August 1892; LAREDO, Isaac. Memorias de un viejo tangerino. Rabat, Éditions La Porte, 1994, p. 170.
- 46. "Mogador Island lazaretto", Al Moghreb al-Aksa, 2nd September 1893.
- "Weekly Notes", Al Mogreb al-Aksa, 25<sup>th</sup> July 1893; ÓVILO, Felipe. De l'influence des pèlerinages marocains à la Mecque sur la propagation du choléra. Madrid, Tipografía de Manuel G. Hernández, 1882.
- 48. MARTÍNEZ ANTONIO, 2009a, pp. 91-92.
- RAYNAUD, Louis. Études sur l'hygiène et la médecine au Maroc. Alger, S. Léon, 1902, p. 60.
- 50. Ibídem.
- 51. COUSIN, 1902, p. 79.
- TRIVIÑO, Francisco. Del Marruecos español. Melilla, Tipografía de El Telegrama del Rif, 1920, p. 131.
- Direction des Affaires civiles a Direction des Affaires Chérifiennes. Rabat 8 octobre 1919. Objet: Professions médicales. A.s. Ahmed Temsamami et Salomon Cohen. Centre des Archives Diplomatiques de Nantes, Fonds Maroc, Carton 84, O XII 2.
- Ibídem. In the French original: « la valeur d'un certificat délivré à un infirmier ».
- MAS-GUINDAL, Joaquín. Medicamentos marroquíes. Farmacognosia y terapéutica musulmana-hebraica. Madrid, Unión Poligráfica, 1934, p. 8.
- "La actualidad que pasa. Los moros en Madrid", La Época, 21st May 1916.
- 57. RÉSIDENCE GÉNÉRALE DE FRANCE AU MAROC, 1921, p. 202.
- 58. ROLLMAN, 1983.
- 59. MERINI, 2000, p. 160.
- 60. LOURIDO, 1996.



Image 1. A portrait of Dr. Felipe Óvilo Canales dressed in Moroccan fashion. Source: *La Ilustración Española y Americana*, XXXVIII (1894), IX.



Image 2. Photograph of the lecture room of the Tangiers School of Medicine (1892) Source: Archivo de la Misión franciscana en Tánger

# Islamic Medicine and Future Western Biomedicine: Potential Areas of Integration

### **Arthur SANIOTIS**

Doctor of Philosophy (PhD) Social Anthropology The University of Adelaide e-mail: saniotis@yahoo.co.uk.es

# - Summary -

While the evolution and growth of Western biomedicine has been influenced by Islamic medicine, Islamic medicine in the West is still viewed as an artefact of a former golden Islamic age. Islamic medicine is a holistic system which views the human being as comprising biological, psychological and spiritual elements. Any healing must consider these human dimensions. My paper explores the historical and theoretical elements of Islamic medicine and potential areas of integration with future Western biomedicine.

Key Words: Medicine, Western Biomedicine, Integration

### Introduction

Over the last two decades there has been increasing interest in Islamic medicine (1) (2) (3) (4) (5) (6) (7) (8) (9) (10) (11) (12) (13) (14). Many of these authors examine the historical, philosophical and sociological elements of Islamic medicine as a significant branch of Islamic science. Islamic medicine is a body of medical knowledge and practice which began in the 8th century within and which is currently being practiced by Muslim physicians in Islamic and Western countries. Elkadi states that Islamic medicine is "The most up-to-date medical science and technology combined and conforming with the Divine teachings of Islam" (15). Islamic medicine incorporates modern medical technologies and techniques in the service of healing. While Islamic medicine provides a holistic medical system, Muslim physicians acknowledge that the ultimate cure for all disease comes from Allah (16). As I will show, Islamic medicine developed into a body of medical knowledge over centuries. However, it must not be conflated with Prophetic medicine which (Tibb an-nabawi), which was developed during the life time of the Prophet Muhammad and which discusses dietary and hygiene practices, herbal lore and exercise regimes.

As a healing science Islamic medicine offers peculiar insights into the human condition and its relationship to health and illness. While Islamic medicine is still being practiced in the Muslim world it is tempting to wonder to

what extent Islamic medicine may inform future Western biomedicine. This is an important question due to the advent of new diseases in the 21<sup>st</sup> century and increasing vectors and deleterious bacteria as a consequence of climate change that will have major public health impacts (17) (18) (19) (20). Although, the philosophical tenets of Islamic medicine and Western biomedicine differ, I argue, that there are common points of meeting between the two systems which may lead to their possible integration in the future. I also contend that the unique religious tenets which ground Islamic medicine such as the Tawhid (Divine Unity), may act to further refine the scope of future Western biomedicine.

This paper is organised in three sections. The first section provides a historical overview of Islamic medicine, its development in the Islamic world, and some of its noted adherents. The second section discusses the notion of Tawhid as a central concept for understanding the theoretical underpinnings of Islamic medicine. Tawhid promotes an understanding of the human body as a miniature of the cosmos. With this understanding Islamic medicine views the human being as a composite of psycho-physical-spiritual elements. The third section will examine possible areas of future integration between Islamic medicine and Western biomedicine. It will also present a case for the viability of non-local mind techniques which are part of the Islamic medical therapy.

### **Historical Overview of Islamic Medicine**

The rudiments of Islamic medicine began in 7<sup>th</sup> Arabia with the inception of Islam. Both the Qur'an and the Prophetic traditions encouraged hygiene, health and public health. The Prophet Muhammad promoted the use of prayer and diet to improve and maintain health. Knowledge of medicine was particularly encouraged by the Prophet as it fostered physical and spiritual well-being. The Qur'an was viewed as a text par excellence for healing as illustrated in the following Quranic verses.

O mankind! There has come to you a good advice from your Lord (i.e. the Qur'an), and a healing for that which is in your hearts (Qur'an 10:57).

And We send down from the Qur'an that which is a healing and a mercy to those who believe... (Qur'an 17:82).

The use of special Quranic verses and prayers eventually became amalgamated into Prophetic medicine (Tibb an-nabawi), that is still used throughout the Muslim world. Muslim onus in pursuing medicine is encapsulated by the famous saying attributed to the Prophet Muhammad where he states:

Allah has not sent any disease without sending a cure for it (al-Bukhar $\bar{1}$ ).

Sayings like this fostered in early Muslims an attitude towards learning the medical sciences since it was believed that all illnesses except death could be cured. The Prophet also informed Muslims how to eat in order to maintain health. He taught Muslims the correct dimensions of satiation, that is, the stomach should be filled with food by one-third, water by one third, and air by one third. Commensality was also encouraged in order to check against over-eating. The Prophet also recommended the use of the mishwak (a twig from Salvadora persica tree) to clean the teeth. The Prophet also discussed the benefits of exercise such as swimming, archery and horse riding. According to the prophetic traditions (hadith) the Prophet liked walking and manual labour. The hadith also state that the Prophet advised Muslims to eat wholesome foods and how to combine certain foods. For example, the Prophet forbade mixing unripe dates with dried dates, and never combined milk with fish. The Qur'an and hadith mention the use of dates, honey, olive oil, black seeds and vinegar as medicinal treatments. In addition, the Qur'an recognised the importance of logical thinking and describes the use of various techniques for accessing knowledge of the natural world and the psychological realms (21) (22) (23). The Qur'an also drew attention to the organisational features of the universe and nature and how they comprise meta-patterns on a kaleidoscopic scale and proportion. The Qur'an challenged those individuals who believed in nature as a stochastic process without a telos via an analysis of the symmetrical and harmonious phenomena in nature.

Within a hundred years after the Prophet's death (632 C.E), Islam had rapidly expanded to western Asia, North Africa and the Iberian peninsula. The early Bedouins were amazed by the new cultures and civilisations they had confronted and made steps towards learning their knowledge as a way of advancing Islam. Guided by the Qur'an and the hadith which encouraged the attainment of knowledge and understanding of other cultures, early Muslims made a concerted effort in accessing the knowledge of ancient civilisations. It was during the Abbasid dynasty (750-1258 C.E) that the real thrust of Islamic knowledge become expedited. During this period the caliphate shifted from Damascus to Baghdad. Under the Abbasid rulers men of learning were encouraged to access all the ancient texts of the known world and translate them into Arabic. This movement was called the "translation revolution." Within a century Muslims had libraries of translated works. The Abbasid has been referred to as the "Golden Age of Islam" due to its unheralded achievements in science, philosophy and art. As AbdelHalleem states: "It was during the early periods of the Abbasids Empire that progression in the arts and sciences such as medicine, astronomy, optics, mathematics, and calligraphy reached high scholarly levels" (24). The Abbasids' scientific momentum was also influenced by their need to become technologically superior. Early Muslims worked assiduously in translating works from Greek, Syriac, Persian, Aramaic, Indian, Chinese and even Coptic into Arabic. The translation revolution had far reaching results such as globalising the Muslim world from Khorasan to Spain (25).

Muslims of this period were also acutely aware how ancient knowledge could be lost as was the case of the Alexandrian library and others. For this reason, all knowledge merited translation. Ebrahimnejad quotes that in Islam "all human knowledge belongs to God and therefore the sciences are the manifestation of divine wisdom" (26). The translation revolution eventually led to Europeans being re-introduced to the works of Plato and Aristotle among other Greek thinkers. The new sociological conditions in which Muslims found themselves in spurred the develop-

ment of new ways of learning and understanding different cultures. Muslims also believed that their political and military power should be complemented with scientific knowledge in order to foster mature authority (21). Moreover, for Muslims a sound scientific base would prove beneficial as a method of protecting Islam against other ideologies. Therefore, the appropriation of science was a way of strengthening faith amongst Muslim lay and expanding the theoretical scope for Muslim philosophers.

The basis of Islamic philosophy and medicine was largely informed by the Greek scientific and philosophical traditions. Muslims found in the Greeks ideas and methods that promoted logic and science through investigation and analysis. An understanding of Greek knowledge also gave Muslims an ideological bulwark against Christians where the former found themselves in Hellenised countries (27). Galenic and Aristotelian ideas were incorporated in Islamic philosophy and medicine. The Aristotelian model proved significant as it provided an explanatory tool for the separation of the soul from the body after death (26). Aristotelian logic and taxonomy of natural phenomena also provided a viable analytical and experimental method for Muslim scientists. Muslim philosophers like Al-Kindi (800-870 C.E) and Al-Farabi (d. 950) attempted to merge Platonic and Aristotelian lore with Quranic revelation, thereby providing an ideological bridge between faith and reason (28). Al-Farabi had attempted to demonstrate that the correct use of logic could assist in explaining religious ideas (29).

Galen's medical ideas which used Hippocratic concepts, as well as, his own innovations elucidated a humoral theory of the body which was taken up by Muslim physicians. Furthermore, Galenic medicine proposed an explanatory model of body, spirit and soul that melded with Islamic theology to the production of a religious based model of medicine (26). For this reason many Muslim physicians excelled at both medicine and philosophy as befitted by the term 'hakim' (Arabic: 'wise') which was conferred on physicians (30). According to Elkadi, Islamic medicine should comprise the following criteria: It must adhere to Islamic teaching; must be comprehensive and benefitting society; utilise logic in practice through scientific analysis and experimentation; be universal in its approach; be superior as a healing art by observing a holistic approach (13).

It would be a misnomer to suggest that Islamic science and medicine was a copy of previous and extant civilisations. Muslim science and medicine excelled at re-synthesising ideas into a comprehensive system that was based on religion. Religious based Islamic medicine further refined Hippocratic and Galenic ideas as characterised by Islamic medicine's major figures: Al-Razi (865-925 C.E), Al-Zah-

rawi (936-1013 C.E), Ibn Sina (980-1037 C.E), Ibn Rushíd (1126-1198 C.E), and Ibn Nafis (1213-1288 C.E). Each of these physicians created specialisations including surgery, epidemiology, virology, orthopaedics, ophthalmology, psychology, pharmacology, public health, anatomy and physiology. For example, Al-Zahrawi developed over 200 surgical instruments and expedited various surgical techniques and understandings of the body. Similarly, the polymath Ibn Sina (Avicenna) wrote a fourteen volume medical treatise called 'The Canon of Medicine' (Al-Qanoon fi al-Tibb), a masterful compendium of medical lore that was a principle medical text for Muslim and European physicians for six hundred years. Some of the key areas of Ibn Sina's Canon included experimental and clinical trials, the concept of quarantine, evidence based medicine, clinical pharmacology and neuropsychiatry (31) (32) (33). Al-Razi was a pioneer of experimental medicine and ophthalmology, and made substantial contributions towards understanding smallpox, measles, and immunology. He also instructed in medical ethics and advised physicians to advance their medical knowledge and making medical improvements. Al-Razi continued the Hippocratic tradition in benefitting patients and practising beneficence.

# *Tawhid*: The Central Principle of Islamic Medicine and Concept of Health

Islamic science and medicine are based on the concept of Tawhid. Contained in this concept is the absolute oneness of God as expressed in the first half of the shahadah (testament of faith) (Lā 'ilāha 'illā Allāh: there is no god but God). Tawhid is the underlying basis of all universal phenomena since cosmic space and time submit to the Divine being. Islamic cosmology emphasises that the hierarchy of existence is dependent on the One by His command ('kun' Arabic: 'be'). The Divine command interconnects all levels of time/space that contains the phenomenal, angelic and archangelic realms (34). Creation is an act of Divine mercy (rahma) and is characterised by al-fitra (natural order) which is composed of the illimitable metapatterns reflecting symmetry, harmony and beauty. All existence possesses al-fitra in various levels and stages. For example, the fitra of the human body alludes to its beauty and perfection. Fitra also alludes to natural processes such as blood flow in human and animal bodies and how certain actions befit a 'natural state' such as circumcision, correct parenting and showing proper respect to elders.

In Islam, nature is considered to be book of majestic and wondrous design based on universal laws which underlie Tawhid. Closely associated with Tawhid is the

Quranic encouragement for Muslims to discover the signs (ayat) or meta-patterns of unity and interconnectedness that are immanent in nature. Islamic cosmology views creation as being replete with multitudinous signs awaiting to be revealed to those individuals who have the appropriate level of spiritual maturity. This notion of nature as book of signs was a major reason for fostering Islamic inquiry and experimentation. Both the cosmos and nature manifest Vestigio Dei (34).

We shall show them our signs upon the horizons and within their souls until it becomes manifest to them that it is the truth (Qur'an 41:53).

It should be understood that Tawhid became a Muslim leitmotif for understanding creation as a unified and interconnected field. As Nasr explains:

The question of the Unity of the Divine Principle and the consequent unicity of Nature is particularly important in Islam where the idea of Unity over-shadows all others and remains at every level of Islamic civilization the most basic principle upon which all else depends....The formula of Unity is the most universal criterion of orthodoxy in Islam; that doctrine may be said to be Islamic that affirms this unity in one way or other (35).

In this way, Tawhid became a basis for describing the 'natural' principle for forming unities, inter-relationships, mutuality and symbiosis. In scientific terminology, Tawhid may be expressed as the holon principle which in nature can be observed by the relational unities of parts/wholes and their "dynamic constellations" (36). The cosmic compulsion towards creating and maintaining unities is evident from atomic and molecular levels to the formation of galaxies. In Batesonian terms, holons are meta-patterns that exhibit cybernetic processes immanent in nature; a "vast, interconnected whole" that is the totality of all mental, organic and cosmic systems (37). The biological phenomenon of symbiosis is an aspect of tawhid as is the formation of human collectivities in all of their diversity, beginning with familial units. The concept of unity is central to the Muslim religious imagination such as praying towards the direction of the Ka'aba in Mecca five times a day. The Muslim principle of sharing and treating Muslims as a single collective is another way in which tawhid may be used in a sociological sense (38).

Early Muslim physicians were guided by Tawhid in understanding the human body and the notions of health and

illness. In Islamic medical theory, every human being represents a unicity of psycho-physical energies. Ill health is due to a loss of internal equilibrium of these energies which compromises the body's wholeness. For example, the human body comprises approximately ten trillion cells of two hundred types. While differentiated, the body's cells work in maintaining bodily equilibrium. Similarly, the brain which is composed of one hundred million neurons and one hundred trillion synaptic connections work as a unicity to produce different kinds of conscious and unconscious states. The 'flowing' nature of ordinary consciousness is due to the interactivity of neurons and the neuro-hormonal system.

Again using the Tawhid analogy, medieval Islamic medicine viewed the human being (al-insan) as a microcosm ('alam saghir). The body was essentially a miniature of the cosmos (al-'alam), wherein its corporeal structure and organisation correlated with those parts which "make up the wholeness of the universe" (39). According to a Sufism, "the Cosmos is like a big man and man is like a little cosmos" (40). According to this microcosm/macrocosm schema the body consists of four humours (black bile, yellow bile, phlegm, blood) which are connected to the four basic elements (earth, water, fire, air) and the four seasons. These four humours result in the four human temperaments (sanguine, choleric, melancholic, phlegmatic). According to ibn Sina, "From mixture of the four [humors] in different weights, [God the most high] created different organs; one with more blood like muscle, one with more black bile like bone, one with more phlegm like brain, and one with more yellow bile like lung" (41). Moreover, the body contains twelve orifices which correspond with the twelve zodiacal signs (42). In addition, the number of veins in the body are equivalent to the number of solar days (42).

The microcosm/macrocosm analogy should be viewed as an attempt by Muslim philosophers, past and present, to maintain connectivities with the natural world. Such an attempt works within the ambit of Tawhid as an organising principle of human health. In similitude with traditional Chinese medicine, Islamic medicine seeks to draw a connection between the body and nature, and that harmony in one produces the same in the other. For this reason, Islamic medicine can be viewed as an ecological medical approach. True human health is not simply the avoidance of disease but the equilibrium between physical, psychological and spiritual states. Such a balance enables the human being towards attaining a refined understanding of Tawhid as it operates in nature and the cosmos and to live accordingly.

# Islamic Medicine and Western biomedicine: Ways to Integrate Both Approaches

From the outset it may problematic to consider a future integration between Islamic medicine and Western biomedicine. While Islamic medicine is religious based and Western biomedicine is non-religious this difference discounts the similarities of both approaches. For example, both medical approaches rely on empiricism and experimentation. As suggested earlier, Islamic medicine heralded an evidence based approach which still exists. Islamic medical physicians have never been averse to evidence based medicine since such an approach adheres to logic and precision, both hallmarks of Islamic medicine. Second, Islamic medicine like Western biomedicine is open to new medical knowledge. Both approaches have borrowed from various arenas of medical knowledge in the past, and this process continues till the present. Western biomedicine is at a pioneering stage in relation to new therapeutic interventions such as gene therapy, stem cell therapy, nanotech medicine, cosmetic neurology and brain-machine prosthetics. During the next few decades there will be major improvements in anti-aging and augmentation interventions which will change common notions of the human body. On this note Saniotis and Henneberg claim that current Western biomedicine with its staunch mechanistic approach has shifted to corrective medicine (43). The exponential growth of cosmetic surgery and cosmetic neurology are indicative of this shift towards corrective and augmentation procedures in western countries. Transhumanists like Kurzweil (44) (45), Bostrom (46), and Stock (47) claim that the human body and mind are heading towards a singularity where immortality will be possible as well as an eradication of disease. Kurzweil even professes that in the future nanotech brains will be engineered which will be superior to the organic brain (44). For transhumanists humanity is moving towards a post-human future where the body will be radically transformed. Western biomedicine will presumably be at the vanguard of this transformation. Nagamia asserts that current Western biomedicine is becoming increasingly commodified, a factor which has led to diminishing levels of public respect for physicians (48). The popularisation of alternative and complementary medicine in the West may also be a protest against the Cartesian and atomistic biomedical approach. Epperly contends that Western biomedicine needs a radical shift from its Cartesian inspired model, to include spiritual factors (49). A major dilemma of Western biomedicine is its seeming failure to account for patients' personal beliefs and experiences which influence one's state of health or illness. Furthermore, Western biomedicine is informed by various assumptions such as the

division between body and mind (Cartesianism), the belief in the insentience of the human body, the dismissal of techniques linked to non-local mind such as spiritual practices (i.e. intercessory prayer), and Western biomedicine's "denial of the role of spirituality" (49).

There are a number of studies linking the benefits of prayer with health and well being, thereby challenging Western biomedicine's rebuff of religious beliefs. The use of intercessory prayer is a technique of non-local mind which means the notion that an individual's consciousness can affect matter (i.e. a person's body). In a 1996 American national survey found that 82% of Americans believed in prayer's ability to heal, and that 64% believed that physicians should pray for their patents upon request (50) (51). A women's survey of the American Cancer society found that 88% of women found consolation in spiritual or religious practice as a way of coping with their illness (50) (52).

Research of non-local mind started in the 1960s with Bernard Grad's seminal experiment using 300 mice which had been given wounds. The mice were divided into three groups; one hundred mice were given to students, one hundred mice were given to a healer, and one hundred mice did not receive any treatment. After two weeks the mice that had been given to the healer had significantly faster healing rates of their wounds than mice in the control and student groups (53). In another study, Grad gave surgical incisions on the backs of 48 mice. During this experiment one third of the mice acted as a control group, one third of the mice were given to a healer, and one third of the mice were left in a cage with same temperature as the mice that were treated by the healer. The healer's group of mice were held by the healer for fifteen minutes twice daily. After two weeks, the healer's group of mice showed significantly higher healing rates than the other two groups of mice "with less than one chance in a thousand that the results were due to chance" (54) (55). Other studies have been conducted on distance healing intention that were double blinded and randomised on non-human life forms such as yeast, fungi, bacteria, enzymes and cancer cells (50) (56) (57) (58). Further distance healing intention (DHI) research has been conducted by Watkins & Watkins (59), on anaesthetised animals rapid recovery after receiving distance healing that was further replicated by a study conducted by Schlitz (60). Other animal studies include amyloidosis on hamsters, and rats injected with ascites tumour cells and treated by distance healing (61). Radin claims that over post war period there have been approximately 900 experiments conducted on non-local mind techniques and how observers may influence matter (62). Collectively, these experiments provide

"independently replicable evidence that observers can affect the behaviour of physical systems" (63).

The use of spiritual based methods is well established in Islam as indicated in Prophetic medicine. Using Quranic passages for curing various psychological and physical illnesses is a time honoured tradition (64). My own fieldwork in India during the 1990's where I examined the healing complex of Sufis saw at first hand the regular use of Quranic passages in the form of verbal prayers and talismans (tawiz). Moreover, numerical correspondences of Quranic passages were regularly used in healing designs (puleeta) during exorcisms. The use of breath was also used by Sufis and ordinary Muslims for healing purposes, a tradition going back to the Prophet Muhammad.

Already, in Saudi Arabia hospitals spiritual based techniques are being used for people with substance abuse problems (65). Spiritual based techniques include Quranic recitations (listening and reading), prayer, contemplation, meditation, fasting, and performing umra in Mecca. The success rate of such treatment is reflected in low dropout rates (2.8%) and relapse after two years (25%) (65).

The spiritual based healing techniques of Islamic medicine may be utilised by future Western biomedicine. Islamic medicine's holistic model which views the body as an integration of biological and spiritual elements may assist Western biomedicine's analytical scope. The correct inclusion of Islamic medicine to future Western biomedicine concurs with Dossey's vision of Era III medicine which will recognise non-locality as characterised by intercessory prayer, long distance healing and transpersonal imagery (54). Islamic medicine's concept of tawhid in relation to the body/mind unity is further being recognised by the noted psychoneuroimmunologist Candice Pert. In her seminal book Molecules of Emotion, Pert explains how the body is a complex network of floating neuropeptides. Neuropeptides live in bodily fluids and lock onto specific receptors. Neuropeptides are involved with chemical changes in the body that affect the immune system. Pert believes that the communication between neuropeptides form the basis of emotion (66). A documentation of emotions and their biochemistry aids in a more informed understanding of how emotions are linked to health and illness. Thus, neuropeptides and their receptors offer a key to understanding how mind and body are interconnected and how emotions can be manifested throughout the body.

Another important area of possible integration is Islamic medicine's considerable pharmacopeia for the treatment of many ailments and diseases. Ethnopharmacologists have recorded 250-290 medicinal plants that are still in use by

Muslims in the Middle-east and North Africa (67). The use of pharmacological substances was conducted by Ibn Sina where he prescribed four ways to treat cancer which included diet improvement for cancer prevention. Promising data has shown that Salgraviolide A derived from the Lebanese indigenous plant Centairea ainetensis causes exhaustion and cell death in skin cancer cells (67). Thymoquinone, a compound found in black seeds which is mentioned by the prophet Muhammad for its health benefits inhibits the proliferation of various kinds of cancer cells including ovarian and breast adenocarcinoma (68), human osteocarcinoma (69), and colorectal cancer (70) (71). Islamic medicine is replete with chemo-protective drugs and foods which stimulate the immune system and have antioxidant, anti-bacterial, anti-viral, anti-inflammatory, anti-cancer and anti-mutagenic properties (72) (73) (74) (75). The use of natural foods, spices and herbs such as olive products, tumeric, bread wheat, black seed, pomegranate, melon, dates, figs, garlic, onion, ginger, some of which have been mentioned by the prophet Muhammad and used widely by Muslims, are believed to have anti-cancer properties (74) (76). A major effort to revive Islamic medicine will also be important to restore the ecological habitat where medicinal plants derive. As a result of ecological degradation and possible climate change, medicinal plant species in the Middle-East may diminish or disappear. Thus, the restoration of the natural habitat is vital for the continuation of Islamic medicine.

Thirdly, Islamic medicine's respect for dying and death juxtaposes current Western biomedicine which dismisses metaphysical beliefs surrounding death. Islamic medicine's "catering for spiritual aetiologies" accommodates with the worldview of many non-westerners who are living in secular countries (77). This is tied to Islamic medicine's holistic approach which takes into account a person's biological, emotional, spiritual, historic and environmental influences that affect health (77).

#### Conclusion

While there are some dis-similiarities between Islamic medicine and Western biomedicine in relation to how the human body is conceptualised, there are some elements where the two approaches can be integrated. Kiyimba makes a poignant point that Islam can offer an appropriate stimulus in relation to scientific observation and demonstrable objectivity as was evident throughout the history of Islamic medicine (78). Islamic medicine's holistic model based on Tawhid can expand the theoretical, aetiological and ethical scope of Western biomedicine. The large

amount of double-blind studies on non-local mind techniques which are used in Islamic medical therapy need greater acknowledgement by the scientific community.

#### - REFERENCES —

- Conrad LI. Arab-Islamic medical tradition. In L.I. Conrad (Ed.), The Western Medical Tradition 800 BC to AD 1800. Cambridge, U.K.: Cambridge University Press, 1995.
- Dols MW. Majnūn: The Madman in Medieval Islamic Society. Oxford: Clarendon, 1992.
- Attewell G. Islamic Medicines: Perspectives on the Greek legacy in the history of Islamic Medical traditions in West Asia. In H. Selin (Ed.), Medicine Across Cultures. Dordrecht: Kluwer Academic Publishers, 2002. Pp. 325-350.
- Rahman F. Health and Medicine in the Islamic Tradition. New York: Crossroads Publishing, 1989.
- 5. Yacoub AAA. The Figh of Medicine. London: Ta Ha Publishers, 2001.
- Nagamia HF. New definitions of Islamic medicine: Neo-Islamic medicine. JIMA 1996; 28:100-101.
- Bouzenita AI. Formulating an Islamic model of science and bioethics. JIMA 2009; 41(3):114-121.
- 8. Sardar Z. Explorations in Islamic Science. London: Mansell, 1989.
- Abouleish E. Contribution of Islam to Medicine. In S. Athar (Ed.), Islamic Perspectives in Medicine. Indianapolis: American Trust Publishers, 1993. Pp. 15-43.
- Syed IB. Medicine and medical education in Islamic history. In S. Athar (Ed.), Islamic Perspectives in Medicine. Indianapolis: American Trust Publishers, 1993. Pp. 45-56.
- 11. Bakhtiar L. The Canon of Medicine. Avicenna. USA: Great Books of the Islamic world, Inc, 1999.
- 12. Suyuti JA. Medicine of the Prophet. London: Ta-Ha Publishers, 1994.
- Elkadi A. Contemporary definition of Islamic medicine. JIMA 1996; 28:163-167.
- Farooqi MIH. Medicinal Plants in the Traditions of Prophet Muhammad. Lucknow: Sidrah Publishers, 1998.
- 15. Elkadi A. Islamic medicine in North America. JIMA 1984;16:8-10.
- Fadel HE. What is Islamic Medicine? How Does It Relate to Contemporary Medicine? JIMA 2008;40:57.
- 17. Keatinge WR. Donaldson GC.The impact of global warming on health and mortality. South Med J, 2004; 97(11):1093-1099.
- Harley D. Sleigh A. Ritchie S. Ross River virus transmission, infection and disease: a cross-disciplinary review. Clinical Microbiology Reviews 2001; 14:909-932.
- Fleury M. Charron D. Holt J. Allen O. Maarouf A. A time series analysis of the relationship of ambient temperature and common bacterial enteric infections in two Canadian provinces. International J of Biometeorology 2006; 50:385-391.
- Costello A. Abbas M. Allen A. Ball S. Bell S. Bellamy R. et al. Managing the health effects of climate change. The Lancet 2009; 373(9676):1693-1733.
- Ashey MA. Health and illness from an Islamic perspective. Journal of Religion and Health 1999; 38(3).
- Rabie M. The Psychological Heritage among Muslim Scientists. Alexandria: Dar Al-Marifa, 1993.

- 23. Najaty M. The Quran and Psychology. Cairo: Dar Al-Shurook, 1982.
- AbdelHaleem T. The characteristics of the Abbasid Empire. Dar Al-Arqam Islamic Centre. History of Islamic State, 2004. http://www.learndeen.com/docs/research/Characteristics\_of\_the\_Abbasid\_Empire\_doha.pdf
- Khan FA. Approaching modern technological challenges through the traditions of Ibn Sīnā (980-1036). JIMA 2008; 40(1):15-22.
- Ebrahimnejad H. What is 'Islamic' in Islamic Medicine? An overview.
   Boston Studies in the Philosophy of Science, 1, 2011; Volume 275,
   Science between Europe and Asia, Part 4:259-270.
- Cohen HF. The Scientific Revolution: A Historiographical Enquiry. Chicago, London: University of Chicago Press, 1994.
- Faruqi YM. Islamic view of nature and values: Could these be the answer to building bridges between modern science and Islamic science. International Education Journal 2007; 8(2): 461-469.
- Armstrong K. Islam: A Short History. New York: Modern Library, 2000.
- Nasr SH. Science and Civilization in Islam. Cambridge, Massachusetts: Harvard University Press, 1968.
- Eldredge JD. The randomised controlled trial design: Unrecognized opportunities for health sciences librarianship. Health Information and Libraries Journal 2003; 20: 34–44.
- Safavi-Abbasi S. Brasiliense LBC. Workman RK. The fate of medical knowledge and the neurosciences during the time of Genghis Khan and the Mongolian Empire. Neurosurg Focus 2007; 23(1): E13, p. 3.
- Brater DC. Daly WJ. Clinical pharmacology in the Middle Ages: Principles that presage the 21st century. Clinical Pharmacology & Therapeutics 2000; 67(5): 447-450.
- 34. Nasr SH. Islamic Art and Spirituality. Suffolk: Golgonooza Press, 1987.
- Nasr SH. An Introduction to Islamic Cosmological Doctrines. Boulder: Shambhala, 1978.
- Cranwell C. Embracing Thanatos-in-Eros: Evolutionary Ecology and Panentheism. SOPHIA 2010; 49:271–283.
- Charlton NB. Understanding Gregory Bateson: Mind, Beauty, and the Sacred Earth. Albany: State University of New York Press, 2008.
- Shari'ati A. On the Sociology of Islam. Oneonta, New York: Mizan Press, 1979.
- El-Bizri N. The microcosm/macrocosm analogy: A tentative encounter between Graeco-Arabic philosophy and phenomenology. Islamic Philosophy and Occidental Phenomenology on the Perennial Issue of Microcosm and Macrocosm 2006; Section I:3-23.
- Burckhardt T. Concerning the "Barzakh" Studies in Comparative Religion 1976; 10(2): 1-6.
- 41. Ibn Sina. The canon of medicine. Encyclopædia Britannica, 2008. http://www.britannica.com/eb/topic-92902/The-Canon-of-Medicine
- Ardalan N. Bakhtiar L. The Sense of Unity: The Sufi Tradition in Architecture. Chicago: University of Chicago Press, 1971.
- 43. Saniotis A. Henneberg M. Medicine could be constructing human bodies in the future. Medical Hypothesis 2011; 77(4):560-564.
- Kurzweil R. The Age of Spiritual Machines: When Computers Exceed Human Intelligence. New York: Penguin, 2000.
- Kurzweil R. The Singularity is Near: When Humans Transcend Biology. New York: Viking, 2005.
- Bostrom N. Why I want to be a posthuman when I grow up. In B. Gordijn R. Chadwick (Eds.), Medical Enhancement and Posthumanity. New York: Springer, 2008. Pp. 107-137.

- Stock G. Redesigning Humans: Our Inevitable Genetic Future. New York: Houghton Mifflin Company, 2002.
- Nagamia HF. New definition of Islamic medicine: Neo-Islamic medicine. JIMA 1996; 28:100-101.
- 49. Epperly BG. Prayer, process, and future of medicine. Journal of Religion and Health 2000; 39(1): 23-37.
- Schlitz M. Radin D. Malle BF. Schmidt S. et al. Distant healing intention: Definitions and evolving guidelines for laboratory studies. Alternative Therapies in Health and Medicine 2003; 9(3):A31-A43.
- 51. Wallis C. Faith and healing. Time, June 1996; 24:58-64.
- Johnson SC. Spilka B. Coping with breast cancer: the roles of clergy and faith. Journal of Religion & Health 1991; 30(1): 21-33.
- Grad B. Cadaret RJ. Paul G.I. The influence of an unorthodox method of treatment of wound healing in mice. International Journal of Parapsychology 1961; 3:5-24.
- Dossey L. Reinventing Medicine: Beyond Mind-Body to a New Era of Healing. New York: Harper Collins, 1999. Pp. 44.
- Grad B. Some biological effects of laying-on of hands: A review of experiments with animals and plants. Journal of the American Society of Psychical Research 1965; 59a, 95-127.
- Barry J. General and comparative study of the psychokinetic effect of a fungus culture. J Parapsychol 1968; 32:237-243.
- 57. Snel FW. Hol PR. PK influence on malignant cell growth. Res Lett Univ Ultrecht 1980; 10:19-27.
- Bunnell T. The effect of healing with intent on pepsin enzyme activity. J Sci Explor 1999; 13(2):139-148.
- Watkins SK. Watkins AM. Possible influence on the resuscitation of anaesthetized mice. J Parapsychol 1971; 35:257-272.
- Schlitz M. PK on living systems: Further studies with anaesthetized mice. In D.H. Weiner (Ed.), Report of the 1982 SERPA conference. Parapsychology Review 1982; 13(4):13-17.
- Snel FW. Van der Sjide PC. Psychokinensis experiments in caseininduced amyloidosis of the hamster. J Parapsychol 1995; 59(1):51-76.
- 62. Radin D. The Conscious Universe. New York: Harper Collins, 2007.
- Radin D. Testing nonlocal observation as a source of intuitive knowledge. Journal of Science and Healing 2008; 4:25-35.
- Rahman HT. Kareem JBA. Guidelines in Islam for healthy living. J Islam Med Assn 2007; 39(4):158-167.
- Salem MO. Ali MM. Psycho-spiritual strategies in treating addiction patients: experience at Al-Amal Hospital, Saudi Arabia. JIMA 2008; 40(4):161-165.

- 66. Pert C. Molecules of Emotion. New York: Scribner, 2003.
- Azaizeh H. Saad B. Cooper E. Said O. Traditional Arabic and Islamic medicine: A re-emerging health aid. eCAM 2010; 7(4):419-424.
- Shoieb AM. Elgayyar M. Dudrick PS. Bell JL. Tithof PK. In vitro inhibition of growth and induction of apoptosis in cancer cell lines by thymoquinone. Int J Oncol 2003; 22:107-113.
- Roepke M. Diestel A. Bajbouj K. Walluscheck D. Schonfeld P. Roessner A. Schneider-Stock R. Gali-Muhtasib H. Lack of p53 augments thymoquinone-induced apoptosis and caspase activation in human osteosarcoma cells. Cancer Biol Ther 2007; 6(2):160-169.
- Gali-Muhtasib H. Diab-Assaf M. Boltze C. Al-Hmaira J. Hartig R. Roessner A. Schneider-Stock R. Thymoquinone extracted from black seed triggers apoptotic cell death in human colorectal cancer cells via a p53-dependent mechanism. Int J Oncol 2004; 25(4):857-66.
- Ali-Shtayeh MS. Jamous RM. Al-Shafie' JH. Elgharabah WA. Kherfan FA. Qarariah KH. Khdair IS. Soos IM. Musleh AA. Isa BA. Herzallah HM. Khlaif RB. Aiash SM. Swaiti GM. Abuzahra MA. Haj-Ali MM. Saifi NA. Azem HK. Nasrallah HA. Traditional knowledge of wild edible plants used in Palestine (Northern West Bank): A comparative study. J Ethnobiol Ethnomed 2008; 4:13.
- Saad B. Azaizeh H. Said O. Arab herbal medicine. Botanical Medicine in Clinical Practice 2008; 4:31.
- Cragg GM. Newman DJ. Plants as a source of anti-cancer agents. J Ethnopharmacol 2005; 100:72-79.
- Cragg GM. Grothaus PG. Newman DJ. Impact of natural products on developing new anti-cancer agents. Chem Rev 2009; 109: 3012-3043.
- Al-Johar D. Shinwari N. Arif J. Al-Sanea N. Jabbar AA. El-Sayed R. Mashhour A. Billedo G. El-Doush I. Al-Saleh I. Role of Nigella sativa and a number of its antioxidant constituents towards azoxymethaneinduced genotoxic effects and colon cancer in rats. Phytopher Res 2008; 22(10):1311-1323.
- Zaid H. Rayan A. Said O. Saad B. Cancer treatment by Greco-Arab and Islamic herbal medicine. The Open Nutraceuticals Journal 2010; 3:203-212.
- di Sarsina PR. Iseppato H. Why we need integrative medicine. EPMA Journal 2011; 2:5-7.
- Kiyimba A. Islam and science: An overview. In A. Ünal (Ed.), Islamic Perspectives on Science, Knowledge and Responsibility. New Jersey: Light, 2007. Pp. 1-27.

# Procedure of Manuscript Study in Post Graduate Education of Unani Medicine: A Reappraisal

Ashfaq AHMAD \*, Ala NARAYANA\*\*

\*Research Officer (Unani), \*\*Director, National Institute of Indian Medical Heritage (C.C.R.A.S.), 3rd Floor, Osmania Medical College building, Putlibowli, Hyderabad-500095, India.

e-mail: rounaniccras@gmail.com

# – Summary –

Unani Tib as the active representative of a great historical medical traditions remains an important subject for medical historians as well as contemporary practitioners

It is well known fact that a vast literature of Unani system of medicine is lying unexplored in the form of manuscripts which were written and transcribed through various eras and years in India and abroad in different languages many of which are still unpublished.

Many of the glorious creations of these manuscripts have already been lost through the passage of times, human vandalism and neglect, therefore it is imperative that we consolidate our efforts and consult together to conserve the material remains of our cultural heritage. Besides representing the achievements of the past Unani scholars, they primarily reflect the urge of man to lead a higher life. It is a source of great inspiration to those of us living in modern times that even when the facilities have not been generous, life was still lived with full cure and prevention. 1

The situation is gloomy and much needs to be done to create more interest in the study of Unani manuscripts.

All Unani post graduate departments should grant a top place of priority to the science of manuscriptology, because all the early literature that is now available in printed form originally are hand written, so manuscript is the basis for the learning of science today and manuscriptology can be considered as 'science of sciences'. Collection and digitization of manuscripts and to make them available on website for easy accession is utmost need of the hour.

Available post graduate Unani scholars across the country should be made engaged in these manuscripts and treasures for exploration, deep study and preparation of subject wise compilations. There is also an urgent need of bringing out ancient classics with commentaries by famous authors. New literature produced on account of these studies should be made available to the people at large.

A discussion about importance, scope, procedure etc is presented in the paper in detail.

Key Words: Manuscriptology, Digitisation, Unani Literature, Medical History

### Introduction

Unani system of Medicine derived its basics from the great Greek physicians of yore and evolved steadily and gradually in western Asia, withdrew from the region of its birth, first expanded and then shrank into the Indian subcontinent. It transmitted in India through Arabic and Persian sources and is practiced alongside Ayurvedic and modern western medicine. 9 India became the centre for rebirth of Greco-Arab Medicine where it is preserved in its classical form, overhauled and revamped drastically on scientific lines and patronized by the state. A self reliant and self propelling system in the domain of Unani Medicine is evolving. Now it stages a comeback in the region of its birth, expands extensively in its present habitat and wins acceptance in western countries. Erudite scholars of India are engaged in abiding contribution to the evolution of Unani System.

The ancient traditional knowledge of healing art is hidden in the form of manuscript which is practiced since centuries by thousands of practitioners in different parts of the world based on the fundamental principles laid down by the ancient scholars in classics. There is no change in philosophical background, fundamental principles and concepts, only applied aspects have not been static. Pattern of diseases, form of treatment, number of drugs, method of application and many others recorded by ancient physicians scholarly are lying unrevealed in the form of manuscript.

The form of the book is ever changing; neither its physical shape nor its materials are in any way fixed. India possesses a rich and enormous cultural heritage of manuscript since the ancient period. India probably has the largest number of manuscript in the world mainly due to its centuries old prosperous literary traditions and late arrival of printing press.

# Manuscriptology (Ilmul Makhtutat)

**Definition**: The word *manuscript* derives from the Latin *manuscriptum*, literally, "written by hand".

A manuscript is a recording of information that has been manually created by someone or some people, such as a hand-written letter, as opposed to being printed or reproduced. The term may also be used for information that is hand-recorded in other ways than writing, for example inscriptions that are chiselled upon a hard material or scratched as with a knife point in plaster or with a stylus on a waxed tablet, or in cuneiform writing, impressed with a pointed stylus in a flat tablet of unbaked clay.

In publishing and academic contexts, a "manuscript" is the text submitted to the publisher or printer in preparation for publication, usually as a typescript prepared on a typewriter, or today, a printout from a PC, prepared in manuscript format.<sup>4</sup>

Manuscripts may be in the form of scrolls or in book form, or codex format. Illuminated manuscripts are enriched with pictures, border decorations, elaborately engrossed initial letters or full-page illustrations.

In the context of library science, a manuscript is defined as any hand-written item in the collections of a library or an archive; for example, a library's collection of the letters or a diary that some historical personage wrote.

The traditional abbreviations are **MS** for manuscript and **MSS** for manuscripts; it doubles the last letter of the abbreviation to express the plural, just as *pp.* means "pages".

### Education in Unani Tib

Medical education in the classical tradition of Unani medicine followed a model common to the pre modern eras. Students learned from a teacher, preferably a well renowned physician. The physician might be a family member, father, grand father or uncle and hence develop family traditions of medicine and then *madrasa* became a centre of learning throughout the country. The structure and direction of Unani medical education has followed that of biomedicine since the turn of last century. Now in 21st century a well recognized bachelor degree is offered by over forty well established colleges of Unani medicine and post graduate degree is granted by over ten Unani institutes in specialties of not less than ten departments.

It is a matter of great concern and regrets that in post graduate research schemes due attention and emphasis is not given to the study of the vast manuscripts and rare books scattered in Unani medicine across the Indian subcontinents in various libraries and institutes. More than hundred post graduate research scholars take admission every year in Unani Colleges, but neither their guides nor they themselves inspire postgraduate students to integrate and co-relate manuscriptology with the post graduate studies and take in their research program.

The colleges also don't care about caring and preservation of these precious treasures. Once we officers of N.I.I.M.H., Hyderabad under the project of 'Collection and Digitization of Medical manuscripts' from D/O AUSH, GOI, visited a prestigious Unani College for digitizing the manuscripts. We astonished to see that almost all collections of manuscript were haphazardly kept in a cornered dark room like a collection of waste paper. We were shocked to see the pathetic treatment of these rare and precious treasure of our yore, like great poet Iqbal when he said after visiting Cordoba, Spain "magar wo ilm ke moti kitabain apne aba ki, jo dekhen unko Europe me to dil hota hai seepara". We collected and digitized more than four hundred Unani manuscripts. Even now our Unani patrons intend firmly to engage the post graduate scholars in the preparation and editing of various texts no manuscript would be left untouched and great work will be done

# **History of Manuscript**

Before the invention of woodblock printing in China or by movable type printing press in Europe, all written documents had to be both produced and reproduced by hand. Historically, manuscripts were produced in form of scrolls (volumen in Latin) or books (codex), on vellum and other parchments, on papyrus, and on paper. In Russia (Betula utilis) birch bark documents as old as from the 11th century have survived. In India the Palm leaf manuscript, with a distinctive long rectangular shape, was used from ancient times until the 19th century. Paper spread from China via the Islamic world to Europe by the 14th century, and by the late 15th century had largely replaced parchment for many purposes.

Originally, all books were in manuscript form. In China, and later other parts of East Asia, Woodblock printing was used for books from about the seventh century. In the Islamic world and the West, all books were in manuscript until the introduction of movable type printing in about 1450. Manuscript copying of books continued for a least a century, as printing remained expensive. Private or government documents remained hand-written until the invention of the typewriter in the late nineteenth century. Because of the likelihood of errors being introduced each time a manuscript was copied, the filiation of different version of

the same text is a fundamental part of the study and criticism of all texts that have been transmitted in manuscript.

The study of ancient forms of writing (and the deciphering of them) in surviving manuscripts is termed palaeography. In the Western world, from the classical period through the early centuries of the Christian era, manuscripts were written without spaces between the words (scriptio continua), which makes them especially hard for the untrained to read. <sup>4</sup>

# Role of 'National Institute of Indian Medical Heritage', Hyderabad

National Institute of Indian Medical Heritage was started earlier as Department of History of Medicine in 1956. Dr. D.V. Subba Reddy the then Prof. of Physiology, Madras Medical College who played a key role for the establishment and development of this department was selected as the founder Director. In view of the National importance of the Department of History of Medicine, it was handed over to Indian Council of Medical Research (ICMR). Subsequently it was transferred to Central Council for Research in Indian Medicine and Homeopathy (CCRIMH) in April 1970. The Institute was renamed as Indian Institute of History of Medicine on 04-08-1973. Thereafter, the CCRIMH was divided into four separate Councils and the Institute came under the control of Central Council for Research in Ayurveda and Siddha (CCRAS) from January 1979. Keeping in view of the Institute's achievement and capability, the Government of India has upgraded the Institute on 15-12-2009 as "National Institute of Indian Medical Heritage" (NIIMH).3

Now NIIMH is the pioneer institution in South & East Asia, dedicated to literary research. It is deeply involved in the literary research of all systems of medicine including AYUSH Systems with Ayurveda, Siddha and Unani as the main thrust. This institute is recognized by NTR University of Health Sciences, Govt. of AP, Vijayawada for conducting the PhD. Programme in History of Medicine.

Late Dr. D.V. Subba Reddy, the founder director initiated in 1958 AD to catalogue the exclusive Indian Medical literature which is the first work of its kind in the world, published in 1972 AD. The NIIMH has felt its urgency to document the India's precious cultural heritage. <sup>6</sup>

It is great privilege that the institute since its inception has at least one Research Officer Unani to promote the research work in Unani Medicine along with Ayurveda and Siddha. The present director of the institute, Ala Narayana, (being Ph.D. in History of Medicine) has the equal enthusiasm for history of all system of medicine

including Unani system also to be given equal opportunities

The institute has the collection of more than hundred Unani manuscripts in Arabic/Persian/Urdu languages and more than four hundred Unani manuscripts are preserved in digitized form, the effort is on to collect more Unani treasures as much as possible. The access to these treasures and manuscripts will provide researchers and practitioners of Unani system of medicine much valuable knowledge that also can be applied in the contemporary research. A journal is also published bi-annually from the institute. Now the NI-IMH is acknowledged globally as referral center for many researchers and scholars for the source material available with the Medico-Historical Library and Museum of the Institute

# Role of Ibn Sina Academy of Medieval Medicine and Sciences, Aligarh

Hakim Syed Zillur Rahman, a great bibliophile, philanthropist, a diligent explorer of the Unani manuscripts of Arabic and Persian classics and an erudite scholar in Unani Medicine founded the institution 'Ibn Sina Academy of Medieval Medicine and Sciences' in 2000 in Aligarh to carry forward the works of ancient physicians to generation next. He is performing a 'Farz Kifaya' on behalf of all Unani scholars. The academy has the ample collection of manuscripts and rare books, dedicated in research in history of medicine and sciences, editing, translation and publication of rare manuscripts.

# Other Institutes in India where Unani Manuscripts are extant

- 1. A.P. Government Oriental Manuscript Library and Research Institute, Hyderabad
- 2. Salar Jung Museum Library, Hyderabad
- 3. Government Nizamia Tibbia College, Hyderabad
- 4. Moulana Azad Library, AMU, Aligarh
- 5. Khuda Bakhsh Library, Patna
- 6. Raza Library, Rampur
- 7. Jamia Hamdard Library, New Delhi
- 8. Indological Research Institutions
- 9. University Libraries
- 10. Private Libraries
- 11. Religious Institutions- Mosques And Madrasas
- 12. Archeological Departments
- 13. Individual Collections

### Study of Unani manuscripts

There exist vast literatures of Unani system of medicine in manuscript form in India and abroad in different languages. A large collection of manuscripts from medieval period in Arabic/Persian languages are also preserved in El-Escorial library (Spain). They need exploration, deep study and preparation of subject wise compilations, dictionaries, monographs, text books and reference books and publication with proper editing. There is also an urgent need of bringing out ancient classics with commentaries by famous authors. New literature produced on account of these studies should be made available to the people at large. <sup>5</sup>

Though a large section of people are aesthetically aware of the value and utility of the manuscript but lesser and lesser number of serious scholars is taking interest in manuscript studies. The reasons are many:

- Knowledge of a classical language helps while referring to original documents as almost all Unani treasures are in Arabic/Persian/Urdu languages, but interest in learning these languages through conventional educational programs is not there. Those who join Unani courses are not taking them as their first or second choice of language either unlike earlier period when it was preferably for Arabic/Persian scholars.<sup>2</sup>
- The opportunities for students from Arabic and Persian Madrasas are denied by the establishment to take direct admission in Unani Medical colleges so number of Arabic and Persian scholars is also diminishing, but the price the Unani system is paying and will have to pay would be colossal in the sense that a large part of Unani manuscripts collection full of traditional knowledge of healing and medicinal value will remain buried and ultimately perish as there would be less and less number of Arabic/Persian Unani scholars who could identify, catalogue, publish and translate these manuscripts.

# **Life Cycle of Manuscripts**

- Identification of sources of mss and unpublished rare works and consideration for further work (Translation and Publication) needs collaboration with institutes like Central Institute for Modern Indian Languages, Mysore (CIIL), English and Foreign Language University, Hyderabad (EFLU) for foreign languages
- To develop centralized repository of medical manuscripts either by collection of MSS or digitization of MSS or by collection of digital copies of mss.

- To develop mss information system/comprehensive digitized inventory of MSS
- Metadata: To prepare a descriptive catalogue on digitized MSS

### Preservation

There is a large number of manuscript and other documents in India written during the last several centuries and now available in different institutions like museums, libraries and in private hands. The problems are more acute because the materials on which the manuscripts and documents are written are extremely delicate and prone to deterioration. As a result it is common observation that a very dismal picture is presented by the collections in these institutions. Insect attack, growth of fungus, dust, acidity in paper, lack of proper storage and other ills can be seen.

- For the conservation of all such materials constant efforts to use modern technology are required for maintenance and preservation.
- Such as regular cleanliness, control of light, humidity and temperature, prevention from fungal and insect attack, control of air pollution as much as possible, repair and lining the manuscripts, de-acidification of manuscript paper and its lamination, encapsulation, proper maintenance by using modern gadgets.<sup>1</sup>

# Cataloguing:

The manuscript should be catalogued in the following manner.

- 1. simple index
- 2. alphabetical index
- subject wise index
- descriptive catalogue <sup>6</sup>

# **Collation and Editing:**

Unlike the sciences and arts of present day, the traditional system of medicine like Ayurveda, Unani and Siddha are based on the literature written centuries ago. Any research conducted on the principles of these systems is to be based on the interpretations of the classics or treatises. These interpretations are to be studied considering various aspects involved such as different regions, times, traditions practices, languages or scripts. Comparative study of original texts and its translation

into other languages throws considerable light on the chronology of the original as well as on the text. <sup>7</sup> Various copies of a manuscript should be compared and collated to find the right word in case of torn, missing and faded folios and differences should be clarified in foot notes. Persons concerned in editing manuscripts know full well that the variations in different copies however appear well in the footnotes and also point to the effort and endeavor of the editor to clarify the differences but the degree of satisfaction achieved after the different copies help each other in reading the complete text and removing the difficulty, none other than the editor can perceive it. <sup>8</sup>

### **Publication**

The manuscripts are to be published in print media for application of ancient knowledge of healing in present scenario for future generation.

- 1. The text of the manuscript should be published as such without any alteration after collation and comparison and noting down the mistakes found in the text.
- 2. The critical edition of the manuscript can be published after confirming the confusion, misinterpretation of the writer, omission in the subject and reconstruction by adding missing folios and their parts.

# Problems for the study of manuscript

It is necessary to know the sources of the documents for historical development and improvement in the science relating to drugs, diseases, method of treatment and so on.

- Study of manuscripts in Unani Medicine is quite different from other field of research
- Problem of handling since the manuscript are centuries old
- 3. Scholar should satisfy about the authenticity of the manuscript.
- 4. Major information and interpretation of the language and script will depend on the perfect understanding of the individual scholar
- 5. Conclusions and views may differ from scholar to scholar
- 6. Drugs and diseases mentioned in the manuscript vary from region to region
- Without knowing the technical terms and perfectly the language of the script may mislead the scholar for understanding
- 8. Identification of nomenclature of drugs and diseases transformed during the course of time
- 9. Faded, torn, insect bitten and lost folios may need special attention for correct meaning. <sup>6</sup>

# Proforma for Collection and Information on Manuscripts <sup>3</sup>

### **Example:**

Introductory		
Mss No	25	
S. No		
State Code	AP	
Library Code	GNTC	
Acc. No	3282	
Source of Collection	Government Nizamia Tibbia College, Hyderabad	
Date of Collection		
Record No		
Bundle No		
Publication Status	Published	
TECHNICAL		
Title	Sharah Al qanun fit Tib vol. 1	
Other Titles	(Sharh Glani)	
Author	Ibn Sina (Avicenna)	
Co-Author		
Redactor		

Author Date		980-1037 AD
Subject		Principle of medicine
Language		Arabic
Script		Arabic
Commentary		Ali Gilni (1554-1609)
Commentary Language		Arabic
Commentator		Ali Gilni (1554-1609)
Commentary Date		Anonymous
Scribe		
Scribe Date		
Scribe Place		Anonymous
Period of Compilation		(1554-1609)
Other Details		Written in clear hand writing, head lines and important points are marked red.
Other Details		written in creat hand writing, nead intestand important points are marked red.
TEXTUAL		
Authors Beginning Sentence		Qal shekhur rais 'lltamasa minni bazo khass ikhwani an usannif fit tib kitaban mushtamilan ala qawaneenihil kullia al juzia'
Scribes Beginning Sentence		
Authors Ending Sentence		Fal yakun hazel qadr min kalaminal mukhtasar fil usul al kullia li sana atit tib kafian wal nakhuz fil advia al mufrada
Scribes Ending Sen	tence	
Colophon		Tamma sharhul kitab al awwal min kutub al qanun be hamdillah ta'ala wa husn taufeeqihi wa yatluho insha allah sharahul kitab althani
Chapterisation		Chapterized
Completeness		Incomplete
Remarks		There are only two complete commentaries written on Al- Qanun in Arabic language and India has the honour that one of these was written in this country by Hakim Ali Gilani under the patronage of Mughal Emperor Akbar. Unfortunately only its first volume has been printed and the remaining ones are extant in manuscript form in various libraries of this country.
PHYSICAL		,
Material ID		Paper
	Length	25
Size	Width	12
	Unit	centimetre
No of Folios		304
No of Pages		608
No of Lines Per Folio		58
No of Lines Per Page		29
No of Letters Per Line		18
Missing Folios		Folios are missing in the middle
Illustrations		Illustrated red
Condition		Good and readable, some pages are missing
Compiled By		Dr Ashfaq Ahmad
Data Entered By		Dr Ashfaq Ahmad
About the book		This Mss is the commentary of Al Qanun, book 1 by Ali Glani, deals with principle of medicine.
		> Al Qanun (considered a medical bible) contains the all aspects of medicine.

#### Conclusion

There are hundreds of manuscript in Arabic/Persian languages in good conditions but still remain unpublished. The following Steps should be taken for the betterment of Unani system.

- Critical editions of valuable and popular works like Firdausul Hikmat, Kitab al-Tasrif of Zahravi, works of Galen (Jaleenus), Alvi Khan, Hakim Ahmadulla Khan, Fazl Ali Shifai Khan, etc should be edited, translated into English and published.
- 2. Glossary of Unani terms used in different classics should be provided in English with works of different period with references
- 3. A detailed survey and scrutiny of the manuscript would help to tell the history of Unani medicine.
- 4. The scientific documentation of Unani Drugs will prevent other countries from patenting of our ancient herbs of healing.
- 5. Inheritors of valuable manuscript to be motivated and educated for proper utilization, efforts should be made to procure from private collections
- Digitization of all manuscripts scattered across the Indian sub continent and creation of a central data bank for accession should be done for researchers because it is very difficult to handle deteriorated manuscript manually.
- Preparation of E-Book of all digitized manuscript and to make it available on the website that accession becomes easy.
- 8. Efforts should be done to develop a centralized Repository of Unani Medical Manuscripts and rare books.
- Providing the training to Unani technical persons for Unani texts, different scripts, preservation etc in the institute where highly professionals in the field with modern gadgets are available.
- 10. Multidisciplinary research should be carried in the study of manuscript for validating the old concepts, drugs diseases and treatment on the basis of modern sciences.

- Work shops and campaigns may be organized for acquainting with the experts in the field of manuscriptology.
- 12. Translation of valuable manuscript into English in recent period is utmost important to make Unani system a global art of healing, for this purpose Unani scholars with knowledge of Arabic, Persian and English languages should be selected and appointed in Unani research institutions. Otherwise translation in Urdu is like *khud hi padh lo aur khush ho lo*.
- 13. One separate Department of Manuscriptology should be created in all Unani post graduate institute for medico-historical research in Unani system of Medicine.
- 14. In this age of software technology, research data base of all Unani published research papers and articles with full text made instantly accessible on the internet on the line of ICMR.

#### - REFERENCES -

- Agrawal, O.P., 1972, Conservation in the tropics, C.S.L., National Museum, New Delhi, India. Pp 1-3.
- Agrawal, O.P., 1992, Conservation of Manuscripts and Documents, INTACH, Indian Conservation Institute, Lucknow, India. Pp 15-18.
- Anonymous, 2010, Annual report 2009-2010, National Institute of Indian Medical Heritage (NIIMH), Hyderabad, India, Pp 1-2
- 4. Anonymous, Wikipedia org./wiki/manuscript
- Momin Ali, 1995, 'Research Methodology in Indian System of Medicine' paper, National seminar on research methodology, Jamia Hamdard, New Delhi, India. Pp 20-21
- Narayana, A, 2005, History of Manuscriptology, BIIHM, Vol. xxxv, NIIMH, Hyderabad, India Pp. 60-63
- Rama Rao, B, 1995, 'Significance of study of source material' paper, National seminar on research methodology, Jamia Hamdard, New Delhi, India. Pp 23-24
- 8. Rahman, S.Z., 1995, 'Advia Qalbia of Avicenna' Publication Division, A.M.U. Aligarh. India. Pp 27-28
- 9. Shaheen, H.E., Husain, S.J., 2002, 'Unani Tib: History...' The Annals of the American Academy, Sep. 2002, Pp 122-124
- Ullmann, M, 1978, 'Islamic Medicine', Edinburgh University Press, Edinburgh, Scotland

## The Developments on the Use of Misvaque in the Turkish History of Dentistry

#### Ayşegül DEMIRHAN ERDEMIR

Prof. Dr. Uludağ University Medical Faculty Deontology Department, Bursa/Turkey e-mail: aysegul.erdemir@yahoo.com

#### **Summary**

Misvak is the name of an instrument used as toothbrush in the Islamic world of the middle ages and the tradition of using it to clean teeth has survived since then In this paper, the place of misvak is specified and some results are obtained.

Key Words: Misvak, Turkish Medicine, Toothbrush

"Misvak" is a word in Arabic and it means toothbrush or toothpick. Its form that is used most frequently is "sivak and its plural form is "suvuk". Neither of the words can be found in the holy Koran. "Sivak" is used instead of "misvak" in the prophet Mohammad's sayings. AbdAllahb.Mas'ûd, the assistant of Mohammad, is known as "sâhib al-sivâk" (the protector of the misvak) for taking great care of the prophet's misvak. Misvak is "arak" or "diş paklayıcı (tooth cleaner)" in Turkish, "tooth-brush-tree" in English, "Sefkom" in German and "arac" or "Msuak" in French.

Misvak (stipites, Salvadorae) is produced from a dried piece of the trunk, branches or root of a Salvadora persica L (Salvadoraceae) plant. It is in the form of a stick with silvery dusky color. It is as thick as a finger and 10-20 cm long. The plant (Salvadora persica L) misvak is produced from is a small tree with no thorns. The leaves have symmetrical edges looking like skin. The flowers have four pieces and the fruits have the shape of a tiny cherry. It grows in northern Africa, Iran and India.



Misvak is used instead of toothbrush to clean teeth. It is still popular among Muslims. The Islamic world had already been using misvak centuries before the modern toothbrushes were produced in the 18th century, which demonstrates the importance Muslims attached to teeth cleaning. However, some other methods have been determined to be used in several civilizations in the ancient times. Two of such methods are using toothpicks and rubbing teeth with some drogs. Assyrians of the ancient Mesopotamia took great care of teeth cleaning. Some Mesopotamian tablets say: "If a person's teeth are yellowish, they are cleaned with Akkad Salt turpentine and the mouth is washed with honey and beer" (2). Mesopotamians knew how to use toothpicks too. Excavations have revealed that kings had toilet sets including thin sheets of gold and silver used as toothpicks. In some excavations carried out in northern Italy, Switzerland and France, it was found many strings of toothpicks made of bronze, iron and silver. The rings those strings were bound around had a tool to clean ears, a small fork to scratch head or clean nails and a thin lancet with a sharp point thought to be used as a toothpick. Thus, it is possible to claim that oral health maintained with toothpicks dates back to 3000 years ago (3). In the Hallstatt region of Austria, it was found two rings carrying four toilet tools made of bronze. Ancient Egyptians used acacia coal to clean their mouths and whiten their teeth. Oral care was important in Israel of the ancient times too. According to Talmud, the holy book of the country then, a cane should be minced into thin slices and each piece should be used as a toothbrush. Salomon ben Isaac, who lived in the 12th century, recommended the same method. Moshen ben Maimon (Maimonides) (1135-1204) stated that teeth should be brushed after having bath with powdered cinnamon, rose barks, salt and cuttlefish bones and after that, mouth should be washed with vinegar. In the ancient Greek civilization, Docies (4th century) recommended cleaning teeth with glue. In Europe, Desidarius recommended in his work "De Civilitate Morium, Basil" (1530) that food remnants between teeth should be taken out using hedgehog spines or thin chicken bones. John Arderne (1307 - ?), who was an English surgeon, recommended mastic for teeth cleaning. Toothpick became popular in Europe in 1400s and English people began to use it in 1488.

The first modern toothbrush was made in 1780s in England by William Addis. It was made of a bone stick with holes at one of its end in which wisps of hair stabilized with wires were inserted. Toothbrush spread in Boston in 1796. It began to be produced in France in 1840 and later in Germany and Japan. Pig hair was used in the earlier times, but nylon was preferred after 1888. Foot bones of sheep were

the first material used for the handles of the toothbrushes. Handles made of celluloid were produced in 1900s and they were replaced by handles made of celluloid acetate in 1930s. However, celluloid acetate handles required high costs to produce, which caused the production of handles made of plastic. In our day, electric toothbrushes are sold everywhere. Japanese people have used some small sticks for tooth health until the recent times. They were called "koyoji" and used like misvak ripping fibers off one of the ends. Today, very modern toothbrushes are produced in Japan. In Africa, toothpicks called "msuaki" are popular all around the continent (12).

The Islamic world was already using the technique of brushing teeth with toothbrushes in the Middle Ages, a long time before the 18th century when Europeans began to use them (16). As a matter of fact, the prophet Mohammad emphasized the importance of tooth cleanliness and he used misvak as toothbrush. He liked brushing his teeth with it a lot (15). He has nearly 40 sayings about it. He brushed his teeth with misvak when he came home and woke up and before he performed his ablution, worshipped and fasted (4). He used it when he woke up at night to perform his ritual prayers too. He said "Use misvak! It will clean your mouths. If it did not bother the believers much, I would order them all to use misvak before every ritual of worshipping. Two complete acts of worship in the prescribed postures performed after using misvak are more acceptable than seventy acts performed not using it before" (9, 18). Besides this, Mohammad liked misvaks made of olive trees best. Although misvak is mainly produced from Salvadora Persica plant, pieces of the trunks, branches and roots of 17 kinds of plant are used for the purpose. Senna and peach tree are amongst those plants. His misvaks were among Mohammad's personal possessions left after his death. Today, his two misvaks are exhibited in Topkapı Palace together with the other holy relics. One of them was made of misvak tree and the other one is of senna.

Turkish medical history suggests that the Turks of the middle Asia knew about oral hygiene even in the middle ages. Rubbing teeth with brushes, washing mouth and using toothpicks called "hilal (crescent)" were all in the traditions a long time before the adoption of Islam (8). After Turks converted to Islam, they began to use misvak in dentistry. Some medical manuscripts in Turkish give information about oral health and misvak (13). For instance; Germiyanlı Ozan, an eminent Turkish physician of the 15<sup>th</sup> century, translated Ahmed-i Dâî Ebu Nuaym Hâfız Isfahanî's "Eş-Şifa fi ahadis al-Mustafa" into Turkish and called it "Kitâb-al Şifa fi ahadis al-Mustafa". In this translation done in the name of Timurtaş Paşazade Umur Bey, one of the vi-

ziers of Murat II, the tenth chapter gives some information about misvak. In the historical Egytian bazaar in Istanbul, misvak was sold in herbalist shops in the  $17^{\text{th}}$  centurv. A book in Arabic called "Risâlât al-Misvâk" written by the theologian Abd Allah b.Abi Said Muhammed b. (? -1771) in 1752 gives detailed information on misvak (1). Hadimî tried to attract attention to when to use misvak saying "I wrote this manuscript seeing that people have some conflicts over using misvak before worshipping". According to him, using misvak is necessary. In his manuscript, he refers to the views of those who accepted and refused to use misvak to worship and arrives at the following conclusions considering the Prophet Mohammad's sayings as well: "The reason why misvak is acceptable is that it cleans mouth and repels bad smells. Besides, it is expectorant. It would be entirely appropriate to use misvak when one wakes up to worship. Misvak should be used softly so that tongue and teeth are not irritated. In terms of ritual ablutions, using misvak is a practice and rule deduced from the Prophet's own habits and words. People can look neater and cleaner brushing mouth with misvak before ablutions and worshipping. If mouth is cleaned with a misvak performing an ablution, it should be washed up with that water used for the ablution. If a misvak is used in a mosque, it should be washed up after the prayers."

As is seen, misvak is a widely-known instrument of oral hygiene used for centuries by Turks as well (5, 17). Misvak is prepared in a special way for teeth cleaning. The bark of a stick is peeled off 1cm long from one of the ends and the stick is softened in water for 24 hours. After that, it is battered softly to reveal the fibers at the end and teeth are cleaned with the brush made in that way. In the Islamic world, using misvak is now considered to be a "sünnet", which means an arbitrary religious practice deduced from the rumors about the Prophet's own habits and sayings. When misvak is to be used for oral hygiene, teeth are clenched, lips are opened a little and the drog is moved sideways on teeth. In Islamic theology, using misvak is recommended before ritual prayers, ablutions, Koran reading, sleep and whenever mouth goes dry. According to the Shafi school of Islam, misvak cannot be used in Ramadan and between mornings and evenings.

According to the Islamic traditions, oral hygiene should not be neglected even when a misvak or toothbrush cannot be found and teeth should be cleaned with the thumb and index finger of the right hand. Misvak can be used with powdered compounds as well. Equal amounts of pearl, mastic (gum), liquorice root and deer horn ashes are mixed and the compound is ground into a fine powder before pressing on a misvak to be rubbed on teeth and gums. Peo-

ple use misvak for other purposes than oral hygiene as well. They boil each one of seven misvaks in 1kg water until the water is left as much as a glass of it. The water is left in frost at night and drunk in the morning before eating anything to drop the stones in kidneys. This treatment is administered for seven days. Besides this, misvak roots are boiled and drunk also to treat gonorrhea and spleen aches. There are some reasons for the fact that misvak has been used for hundreds of years for oral hygiene. Rubbing it on teeth creates a mechanical effect and the sodium bicarbonate and oily sap in the fibers cleans mouth (6).

In the modern medicine of our day, using toothbrushes is the best way to repel food remnants out of mouth. However, it is significant in terms of showing the importance Muslims placed on oral health that they were brushing their teeth with misvak back in the middle ages when toothbrushes had not been produced yet.

#### - REFERENCES -

- Abd Allah b.Abi Said Muhammed b.Mustafa (1752). Risâlât al-Misvâk. (Arabian Manuscript) Süleymaniye Küt. Denizli Kısmı. No.389/4.
- Abdul Wahid, H. (1957). A Survey of Drugs, Delhi: Hamdard Research Institute Press.
- 3. Abu Yusuf Ya'qub Ibn Ishak al-Kındi (1965). *The Medical Formulary or Aqrabadhin of Al-Kındı*, London: The University of Wisconsin Press, p.56.
- Ataseven, A. (1968). Bir Hadisin Düşündürdükleri. Misvak Diş Fırçası. İslam Medeniyeti Derg. 1(1): 40-43
- 5. Turkish Republic Prime Ministry Ottoman Archives:
  - Ali Emirî, II.Süleyman Def, No. 1351, H. 1103/M. 1690-1691.
  - M.Tip Dosyasi, H. 1188/M. 1774.
- Demirhan, E.A. (1975). Mısır Çarşısı Drogları. Istanbul: Samet Press, pp.1-170.
- 7. Denizkuşları,M. (1990). Kuran'ı Kerîm ve Hadislerde Tıp. Istanbul, pp.
- 8. Efeoğlu, A., Demirhan, E.A., Öncel, Ö. (2000). Geçmişten Günümüze Türk Dişhekimliği. İstanbul, pp. 1-110.
- 9. Elhâc Hâlid (1927). Hikmet-i Sıhhiye. İstanbul, p.7.
- Hakim Hafiz Mohammed Said (1956). Pharmacy Through the Ages, Karachi
- Heilbronn, M. (1959). Eski Mısır Çarşısı Hakkında. Türk Eczacılar Birliği Mecm. 2(3).
- 12. Ilgaz, M. (1971). Kürdan ve Diş Fırçası. Deontoral 3(2): 21-26.
- Kahya, E., Demirhan, E.A. (1997). Medicine in the Ottoman Empire. Istanbul: Nobel Tip Kitapevi, pp.1-160.
- Kahya, E., Demirhan, E.A. (2000). Bilimin İşığında Osmanlıdan Cumhuriyete Tıp ve Sağlık Kuruluşları. Ankara, pp.1-460.
- Koryak, U. (1966) İslâm Dünyasında Misvak. Ankara Diş Hekimliği Bült. 1(1): 34-35.
- Levey, M. (1966). The Medical Formulary or Aqrabadin of al-Kındî, U.S.A.: The University of Wisconsin Press.
- Mehmed Refi (1906). Fenn-i Tertib-i Edviye, Istanbul: Mekatib-i Tibbiye-i Şahane Press.
- Özönder, H. (1974). Peygamberimizin Sağlık Öğütleri. İstanbul, pp. 333-339.

### Views of Ibn Sina (Avicenna) on Ifraat Haiz (Menorrhagia)

Arshiya SULTANA(x), Khaleeq ur RAHMAN(xx), Mazherunnisa BEGUM(xxx), Shafeeq ur RAHMAN(xxxx)

x)Lecturer, Dept. of Obstetrics and Gynecology, National Institute of Unani Medicine,

Bangalore - Karnataka (India)

Email: drarshiya@yahoo.com

xx)Reader, Dept. of Pharmacology, H.M.S Unani Medical College,

Tumkur-Karnataka (India)

Email: r.khaleeq@yahoo.com

xxx)Resident Medical Officer, National Institute of Unani Medicine,

Bangalore, Karnataka (India)

Email: mazher\_uzma@yahoo.co.in

xxxx)Reader, Dept. of Pharmacology, Al-Farooque Unani Medical College,

Indore-Madhya Pardesh (India) Email: drsrgs@ yahoo.com

#### **Summary**

Ibn Sina (Avicenna) has greatly contributed to science and art of medicine. He completed medicine at the age of sixteen and started writing at the age of twenty one. His "Al Qanoon Fit Tibb" (Canon of Medicine) is a famous medical book regarded as the 'Bible of Medicine'.

Ibn Sina gave detail description of female diseases in Vol. III of "Al Qanoon Fit Tibb" and ifraat Haiz (Menorrhagia) has been mentioned in the chapter second of amraz rehm (uterine diseases). He said that ifraat haiz or sailan khoon or kasrate tams is excessive menstrual flow in duration or amount. He had discussed etiology, symptoms, sign, diagnosis, complications and management of this disease in detail. He said that if ifraat haiz is due to imtela badan or dafe tabiyat then treatment is not needed. Likewise he had very well discussed the treatment of this disease according to the cause. In treatment, compound formulation orally and locally has been mentioned. It can be concluded that the causes, symptoms and complications of ifraat haiz described by him can be correlated with causes, symptoms and complications mentioned in books of western medicine.

Key Words: Ibn Sina, Avicenna, Menorrhagia, Ifraat haiz, Kasrate tams, Canon of Medicine,

#### Introduction

The full name of Ibn Sina is Abu Ali al Hussain Ibn Abd, Allah Ibn Sina (980-1037 AD). Avicenna is the Latinized form of his name Ibn Sina. His contemporaries gave him the title of '*Rais-al-Atibba*' (Prince of Physicians). <sup>1, 2, 3</sup> He was born around 980 AD in Afshan, near Bukhara, which was his mother's hometown, in Greater Khorasan, to a Persian family. <sup>4</sup> His father name was Abd, Allah and his mother name was Sitara. At the age of ten he was a perfect master of the Quran.

Ibn Sina started writing at the age of twenty one. He created an extensive corpus of works during what is commonly known as Islam's Golden Age, in which the translations of Graeco-Roman, Persian and Indian texts were studied

extensively. In his ninety nine works, sixty eight are on Theology and Metaphysics, eleven on Astronomy, Philosophy and Physics, four on Poetry and sixteen on Medical Science. He wrote mainly in Arabic but two of his works are in Persian and of these one is the *Danish Namahi Alai*. He had written other books like *Adwiyate al qalbiyya*, small treatise *Qawanin* (Laws), treatise on colic and *Hududut tibb* (Medical Definitions). There is enough evidence to show that Ibn Sina had an amazing power of observation and analysis and devotion to both theoretical study and experimentation. <sup>3</sup>

In his autobiography he says "Medicine is not a difficult subject and in short space of time, I excelled in it so that the master of Physic, came to read with me and I began to visit the sick.... I was then about sixteen years of age." <sup>3</sup> In medicine he wrote several works of which, Al Qanoon,

the Canon of medicine continued to be printed and read into the second half of the seventeenth century and still in use in the Orient. The synonym of "Canon"- Qanoon-are: code of laws; series of principles. It was printed in Arabic for the first time in Rome in 1593 and in Cairo in 1874. This book is a logical and systematic work of his that provides a complete system of medicine according to the principles of Galen and Hippocrates.<sup>5, 6</sup> It was the first book dealing with experimental medicine, evidence-based medicine, randomized controlled trials, <sup>7, 8</sup> and efficacy tests, <sup>9, 10</sup> and it laid out rules and principles for testing the effectiveness of new drugs and medications, which still form the basis of clinical pharmacology and modern clinical trials:<sup>11</sup>

Al Qanoon (Canon of Medicine) is composed of five volumes. Vol. 1, The general principles of medicine; Vol. II, Simple Drugs; Vol. III, Description of internal and external diseases of individual organs, from head to foot; Vol. IV, Description of general diseases which are not connected with any special organ, and beauty culture; Vol V, The Compounding of drugs-formulary. <sup>3, 12</sup>

The literature of this manuscript was reviewed in Urdu version (translated by Ghulam Hussnain Kantoori) of Al Qanoon. Ibn Sina had described diseases of female genital organs in Vol. III. Menorrhagia is discussed in *amraze rehm* under the heading of *Ifraat haiz*. <sup>13</sup>

Views of Ibn Sina about Menstrual Cycle: Ibn Sina mentioned normal menstruation according to duration, quality and quantity indicates the healthy condition of women and helps in maintaining tabayi mizaj (normal temperament) of the human body. Normal menstruation occurs once in a month that helps in tangiya badan from fasid mawad (harmful substances) that are harmful to the body. Duration of normal menstrual cycle is 30 days. Abnormality in menstrual cycle can occur depending upon the duration of cycle or duration of flow of menstruation. The duration of cycle can be prolonged that exceed by 15 or 16 days (oligomenorrhoea) or the duration of flow of menstruation can be more than 7 days (menorrhagia). Increase or decrease in days of menstrual cycle is abnormal that can lead to different diseases like uqr (infertility), samanae mufrat (obesity), zouf aam (weakness), sueul quinya (anaemia), ishqat (abortion), zouf janeen (weak fetus), etc. Ithebas haiz (Amenorrhoea) causes imtela badan, (congestion in the body) headache, generalized body pain, fever, etc. Ithebas haiz leads to hysteria, palpitation and shock. It can also cause nasfuddam (heamptysis) and qai uddam (haematemesis). According to respective mizaj the women will develop that type of diseases like safravi mizaj women will have safravi diseases, damvi mizaj will have damvi diseases, saudavi mizaj will have saudavi diseases and balghami mizaj will have balghami diseases. *Inqatae tams* (menopause) is seen in women of 35 or 40 years and in some women it can be observed after 50 years of age. In *sine yaas* (menopause) milk is produced from the breast. Obesity and bulky uterus can also cause *ithebas haiz*.

#### Ifraat haiz (Menorrhagia)

#### **Definition:**

*Ifraat haiz* or *kasrate tams* or *sailan haiz* is increase in menstrual flow either in amount or duration of blood loss.

Etiology: The causes of Ifraat haiz are

1. *Imtela badan* (plethora) means excessive quantity of blood in the body; hence the body expels excessive waste matter through menstruation for *tanqiya badan*.

Sometimes *ifraat haiz* is caused due different type of *marz* (disease) or *amraz rehm* (diseases of uterus) <sup>12</sup>

- 2. Amraz Rehm (Uterine Diseases):
  - Zouf rehm (weakness of uterus) and zouf urooq rehm (weakness of uterine vessels). The causes of zouf rehm are sue mizaj rehm, zouf urooq rehm (weakness in the uterine vessels), and as a complication of previous diseases in uterus.<sup>3</sup>
  - ❖ *Sue mizaj* (abnormal temperament)
  - ❖ Aakal rehm (rodent Ulcer)
  - ❖ Bawaseer rehm (polyp of uterus)
  - \* Kharishe rehm (pruritus of uterus)
  - Shiqaqur rehm that leads to Inshiqaq urooq rehm (uterine rupture)
  - Quroohe rehm (ulcer of uterus)
  - Abila rehm
  - ❖ Dilatation, fragility and rupture of uterine vessels are caused by asbaab dakheeli (internal) and asbaab khariji (external factors). The asbaab khariji (external factors) are trauma and injury that can also lead to ifraat haiz. The asbaab dakheeli (internal factors) like sue mizaj make the vessels delicate and soft thereby causing rupture of uterine vessels and leads to menorrhagia.
  - Difficulty in labour, leads to weakness of uterus and rupture of uterine vessels. Intrauterine death or stillbirth can also lead to *ifraat haiz*.
- 3. Due to *riqqat* and *latafat khoon*, blood will become *raqeeq* and *taez* leading to excessive bleeding from uterine vessels.

- Ghalbae khilt safravi (dominance of bile humour) gives rise to vascular fragility, which causes opening of sphincters of uterine vessels, thereby leading to excessive menstrual blood.
- 5. Hiddat and lazae dam leading to infatahe urooq (vaso-dilatation). Ibn Sina said that the causes for the infatahe urooq (dilatation of channels) are feebleness or weakness of the quwate masika (retentive faculty), excessive force of the quwate dafiya (expulsive faculty) and cleansing and relaxing medicines.
- 6. Ghair Tabayi Khoon Haiz (abnormal menstrual blood loss):
  - ❖ Kasrate (Excessive) and Quwate khoon: Excess of blood in the body and qawi badan patients can have ifraat haiz. Though the quality and quantity of blood is normal but due to weakness in the body, it is not able to utilize the total blood, hence the excess quantity of blood is menstruated.
  - Excess of hiddat khoon and tazi khoon
  - There can be abnormality in riqqat, (decrease in viscosity) qiwam (consistency) and latafat of khoon due to hararat (heat) or kasrat mahiyat or ghalbae rootubat (dominance of liquid) that can lead to ifraat haiz.
- 7. Nasfe ddam can also be caused due to excessive rain. 12

#### **Pathogenesis:**

In *ifraat haiz*, initially vasoconstriction leads to dilution and expulsion of small quantity of blood. This phase is followed by vasodilatation, which is associated with thick and excess quantity of blood being menstruated. This phase persists for few days. Again due to vasoconstriction the blood quantity and viscosity will be reduced.

#### **Symptoms:**

- 1. When Sailan haiz is due to dafe tabiyat, it will not cause any harm to the woman but it is useful to the body and quwat is also not changed. This type is seen in obese woman.
- 2. Imtela aam: If sailan haiz is due ghalbae khoon, there will be imtela (congestion) of face and body, sometimes it will be with or without pain, prominent vessels with other symptoms of imtela. This bleeding should not be stopped unless there is weakness. Patient is comfortable with heavy menstrual flow, belongs to higher class, well nourished with least involvement in exercise and physi-

cal activities. Usually this type of menstrual blood loss can be associated with *ghalbae khilt* (dominance of humours).

The method to diagnose the dominance of *khilt*, patient shall be advised to keep sterile cotton gauze in the vagina for the whole night. Next morning it is dried in shade and the colour of the stain should be observed. If it is yellow, it indicates dominance of *khilt safra* (bile), if whitish, it is *balgham* (Phlegm), if greenish black or *banafshi*, it is *sauda* (black bile) which is dominant in blood. According to *ghalbae khilt* (dominance of humours), *istrefagh* (elimination) should be done.

- 3. *Sailan khoon* caused due to *zouf rehm*, the menstrual flow will be clear without pain
- 4. Sailan khoon due to hiddat khoon is identified by its colour and intensity of flow. As there is reduced viscosity, the menstrual flow is raqeeq, there will be early stoppage.
- 5. Due to *riqqat* and *latafat*, blood will be *raqeeq* and *zard*, comes out quickly with burning sensation and leaving the body weak and yellow coloured.
- 6. Due to *ghalbae rutubat mayi*, blood will be *raqeeq*, there will be weakness in the sphincters of uterine vessels. Qabiz drug should be given as it will cause warmth. All symptoms of dominance of *balgham* will be present.
- 7. Due to ghalbae safra blood will be raqeeq and taez.
- 8. If sailan haiz is due to rupture of uterine vessels caused by sue mizaj, respective signs and symptoms of the sue mizaj will be present. If sailan haiz is due to wounds, psychological stress or difficult labour, respective signs will be present.
- 9. Sign and symptoms of ghalbae khilt will be evident.

#### Differential diagnosis:

**Bawaseer rehm:** In bawaseer rehm, the women will have intermenstrual bleeding and sailan haiz. Black coloured menstrual blood flow. If the bleeding is from artery then the colour of blood will not be black. It is associated with giddiness, headache, hepatic and splenic pain, which subsides with the menstrual blood flow.

**Zouf rehm** and *infatahe urooq:* Painless fresh bleeding associated with nausea and headache, indicating the relation between uterus, brain and stomach. If blood comes from *saakin vessel* (venous); it will be black in colour. The red, hot and shining blood indicates the arterial blood.

**Quroohe rehm:** Ifraat haiz due to quroohe rehm will be purulent and painful menstruation associated with burning sensation.

**Quroohe akkali**: In this disease, black coloured, dribbling menstrual blood flow will be seen. If *akkala* is in neck of *rehm* (uterus) then black colour will be less. The *akkala* of *fam rehm* can be palpated.

Complications: *Ifraat haiz* causes complications like indigestion, weakness, abortion, and defect in implantation, intrauterine growth retardation, and change in the colour of face, convulsions, diarrhoea, urticaria, back pain, pedal oedema and anasarca. It also causes *safravi humiyat*, backache. It leads to *saqoot ishtah* and this leads to *zouf meda*.

## Ilaj (Treatm+ent): Usoole Ilaj:

- If sailan haiz is caused due to imtela badan, (congestion in the body) dafe tabiyat and giraniya khoon the menstrual blood loss should not be stopped until there is a chance of weakness. It is important that fasd (venesection) of basaleeq (basalic vein) should be done before the patient develops weakness as fasd (venesection) decreases imtela madda.
- If sailan haiz is caused due to hiddat (excessive of heat) or safraviat khoon, istrefagh safra (elimination of bile) should be done with drugs like shahrtrah (Fumeria officinalis), halila (Terminalia chebula) as these two drugs have quwate qabiza in it.
- If it is caused due to mayihat khoon, hiraar has to be done and then divert the blood towards the skin. For this purpose simagh arabi (Acacia arabica) and kateera (Cochlospermum religiosum) are to be given.
- If the cause is *zouf rehm*, *advia qabiza* (astringent drugs) along with aromatic *advia muqawwia* (tonic drugs) are to be given.
- If the cause is *quroohe rehm*, *advia murrakab al asar* i.e., *advia muqarriya*, *qabiza* and *muqadara* are to be used for the treatment.
- Ifraat haiz due to bawaseer rehm can be treated with tukhm katan (Linium usitatissimum) plus ab garam (luke warm water).
- Mujahim (Dry Cupping) is done below the breast. The
  cups are to be applied from the below the breast along
  the line of vessel that runs to uterus and then they are
  sucked. Cups should be big size. Cupping will stop the
  excessive menstrual bleeding immediately. Sometime
  menstrual bleeding will be stopped by this treatment
  and if it does not work then cups can be applied between the buttocks.

- If ifraat haiz is due to riqqat khoon, mushil (purgatives) or tariq (diaphoresis) or mudir (diuretic) drugs are to be given for expulsion of madda. For this purpose karafs (Apium graveolens), majeet (Rubia cardifolia), asaroon (Valeriana wallichii) like drugs are to be given.
- Massage is also done in cases of sailaan haiz.
- If ifraat haiz is due to quroohe rehm, gulnar (Punica granatum), murdarsang (Plumbi oxidum) and wax pessary is very useful and it should be kept in the vagina with roghan gul (oil of Rosa damascene Mill).<sup>12</sup>

#### **Conclusion:**

Ibn Sina was a renowned physician of Islamic period. His book 'Al Qanoon Fit Tibb' is a logical and systematic work that provides a complete system of medicine. It can be concluded by this review, that it enlightens many of the causes, symptoms and complications of menorrhagia that be correlated with recent literature present in western medicine.

#### - REFERENCES —

- Major Ralph H. History of Medicine. Vol.II. USA: Thomas Publisher; 1954:240, 241, 1001.
- Leonardo R A. History of Gynaecology. New York: Froben Press; 1944: 53,60.
- Shah MH. The general principles of Avicenna's Canon of Medicine.
   Vol. I. New Delhi: Idara kitabus shifa 2007: 440-445.
- Avicenna", in Encyclopaedia Britannica, Concise Online Version, 2006 ([2]); D. Gutas, "Avicenna", in Encyclopaedia Iranica, Online Version 2006, (LINK); Avicenna in (Encyclopedia of Islam: © 1999 Koninklijke Brill NV, Leiden, The Netherlands). In Avicenna. http:// en.wikipedia.org/wiki/Avicenna last modified on 9 August 2010 at 01:22. Accessed on 9-8-10
- Edwin Clarke, Charles Donald O'Malley (1996). (The human brain and spinal cord: a historical study illustrated by writings from antiquity to the twentieth century. Norman Publishing. p.20. ISBN 0930405250. In Avicenna. http://en.wikipedia.org/wiki/Avicenna last modified on 9 August 2010 at 01:22. Accessed on 9-8-10
- Iris Bruijn (2009). "Ship's Surgeons of the Dutch East India Company: Commerce and the Progress of Medicine in the Eighteenth Century". Amsterdam University Press. p.26. ISBN 9087280513). In Avicenna. http://en.wikipedia.org/wiki/Avicenna last modified on 9 August 2010 at 01:22. Accessed on 9-8-10
- Jonathan D. Eldredge (2003), "The Randomised Controlled Trial design: unrecognized opportunities for health sciences librarianship", Health Information and Libraries Journal 20, p. 34–44 [36]. In Avicenna. http://en.wikipedia.org/wiki/Avicenna last modified on 9 August 2010 at 01:22. Accessed on 9-8-10
- Bernard S. Bloom, Aurelia Retbi, Sandrine Dahan, Egon Jonsson (2000), "Evaluation Of Randomized Controlled Trials On Complementary And Alternative Medicine", *International Journal of Tech*-

- nology Assessment in Health Care 16 (1), p. 13–21 [19]. In Avicenna. http://en.wikipedia.org/wiki/Avicenna last modified on 9 August 2010 at 01:22. Accessed on 9-8-10
- Walter J. Daly and D. Craig Brater (2000), "Medieval contributions to the search for truth in clinical medicine", *Perspectives in Biology and Medicine* 43 (4), p. 530–540 [536], Johns Hopkins University Press. In Avicenna. http://en.wikipedia.org/wiki/Avicenna last modified on 9 August 2010 at 01:22. Accessed on 9-8-10
- D. Craig Brater and Walter J. Daly (2000), "Clinical pharmacology in the Middle Ages: Principles that presage the 21st century", Clinical Pharmacology & Therapeutics 67 (5), p. 447-450 [448]. In Avicenna.
- http://en.wikipedia.org/wiki/Avicenna last modified on 9 August 2010 at 01:22. Accessed on 9-8-10
- David W. Tschanz, MSPH, PhD (August 2003). "Arab Roots of European Medicine", *The Journal of The Gulf Heart Association* 4 (2): 69-81.
   In http://en.wikipedia.org/wiki/Avicenna. last modified on 9 August 2010 at 01:22. Accessed on 9-8-10
- 12. Avicenna. last modified on 9 August 2010 at 01:22. Accessed on 9-8-10 http://en.wikipedia.org/wiki/Avicenna
- Ibn Sina. Al Qanoon. Vol. II (Translated by Husnain G). Delhi: Idara Kitabul Shifa; 2007.p.331–337.

## Genetic Recessiveness and Genetic Counseling and their Application in Islam

### مالس إلا يف ام مت اق ي بطت ويثارول اداش رال او قي حن تمل قث ارول ا

Associate professor in molecular biology and biotechnology, Arab American University (www.aauj.edu).

B. Sc., M. Sc., Ph. D. in Molecular Biology and Physiology (Animal Biotechnology) from Paris University and INRA de Jouy-en-Josas-France (1st Honor Degree)

Multi-European post-doctoral fellowship at INRA d'Avignon (France) in Plant Biotechnology.

Department of Biology and Biotechnology

Arab American University-Jenin (AAUJ)

P.O. Box 240 Jenin-Palestine

E-mail: bghareeb@aauj.edu - bilalghareeb@yahoo.com

#### - Summary -

The Sayings of Prophet Mohammad (PBUH) were surveyed for relevant links with genetic recessiveness and genetic counseling. Important and interesting understandings of these concepts are found in the Prophet's Sayings depicting the recessive genes that disappear in one generation and appear in another (Skipping of generations):

. (1970 شيدح 633 ص 1 عزج مجام نبا ننس) ساسد ساسد قرعلا ناف مكفطنل اوريخت

Islam predates, therefore, the new discoveries of genetics by some 1400 years! The traditions of the Prophet enabled at that time to practice genetic counseling and resolve a social problem based on an insightful understanding of the recessivenes mode of inheritance. In fact, a man was furious about a black child born to him even though his wife and himself were non-black! The total story is detailed in this paper but to resume, the Prophet said: Possibly it is "قرع عَيْنَ نَ نُودِع عَيْنَ نَ نُوكِي عَيْنَ عَنْ عَيْنَ عَنْ عَالَى الله years! The total story is detailed in this paper but to resume, the Prophet said: Possibly it is a fully accepted possibility. This is an example of the scientific miracles (Ijaz) that strengthens faith in God who revealed the religious texts to his Prophet and therefore, demonstrates the ideological and scientific strength and authenticity of Islam. Marvelous social consequences on traits as skin color are evoked like fighting against color racism since black children can be born to non-black parents. Furthermore, compatibility of science and religious texts (The Glorious Quran and Honorable Hadith), directly opens the possibility of further investigations based on the religious citations which prove more and more to be full of merit and worthy of studying! Scientific inquiry is a religious manner to attain high degrees in the estimation of God:

O you who believe! when it is said to you, Make room in (your) assemblies, then make ample room, Allah will give you ample, and when it is said: Rise up, then rise up. Allah will exalt those of you who believe, and those who are given knowledge, in high degrees; and Allah is Aware of what you do. Al-Mujadila (She That Disputeth, The Pleading Woman, Qur'an Chapter 58, Verse 11).

َني ِذَكَاءَ وْ مُكْنَ مِ اوُنَ مَا َني ذَكَا 'هَاللا عَفْرَي اوزشرناف اوزشنا ليوق اذاو مِكل طلا حسفْي اوحسفاف سلاجملا تيف اوحسفت مِكل ليوق اذا ونمآ نيذلا اهياً اي (عَالله عَلَى الله عَلى الله عَلَى الله عَلَى الله عَلَى الله عَلَى الله عَلَى الله عَلَى الله عَل (الله عَلَى الله عَلَى الله عَلَى الله عَلَى الله عَلَى الله عَلى الله عَلَى الله عَلى الله عَلى الله عَلى الل

At the end of this paper will be cited conclusions and recommendations...

Key Words: Honorable Hadith (Prophet Mohammad's Sayings), Ijaz (scientific miracles in Hadith), genetics, recessiveness and genetic counseling.

#### \_\_\_\_\_ :ة ي برعل ا فغل اب ص خل م \_

يوبنالا معضا على ريش تهم ن عارق تدج و دقو بني يشارولا داشر الاو يحن تلاب قلعت ن عارق لل عدم لوسرلا شيداحاً قورولا هذه يف تعلط تسا يوبنالا معضا على المنه التناوي على المنه ال

ةيمل علىا شاحبالًا نم ديزمل ميعارصم يلع بابل احتفت ،ماع محام عبر أو فـلأ نم بـرقت ،توقبساًب تشيدحلا تيمل على اسافستكملل مالس إلى اقتباطم ن! بتاجرد مب طل عفري المراد مب طل عفري امم اذهو ،شاحبالًا هذه لشم يف ةيمل على امتناصر تشعبث أيستلا ،ةحي حصل اصوص نل الحل ع

َن يِ ذَلَا َو مُكُن م او ُنَ مَا َن ي ذَلَا ا ُ هَالِلا عَ فُ رَ ي اوزشناف اوزشنا ليق اذاو مكل طل احسفي اوحسفاف سل اجملا يف اوحسفت مكل ليق اذا اوزشناف اوزشنا العيق اذا و مُك مل العرب العرب العرب الله على الو تتوالًا الو تتوالًا الو تتوالًا الو تتوالًا

بتاي صوت و "تاجات نتسا ققرول اهذه قمت اخو

: قل ادل ا ت املكل ا

#### Introduction

We can define genetics as the science of studying genes and modes of inheritance or transmission of traits between generations (Glanze, 1996). This is relatively a new science founded by the «Father of Genetics», Gregor Mendel (1822-1884) who discovered the laws of inheritance following his insightful investigation on peas. The first law of segregation of alleles and second law of independent assortment of alleles represent the basis for a tremendous number of research papers and fundamental basis of understanding of life and of innumerable applications as well (Griffiths *et al.*, 2007).

The ancient understanding of genetics was vague. However, Prophet Mohammad (PBUH) shows an understanding of genetics and its newly discovered concepts like dominance and recessiveness of paternal and maternal alleles. This can be understood from the following Saying of the Prophet (Hadith):

مللا لوسر علا معلس مأتءاج قيماً عباً تنب دن قملس مأن ع ل مف ، ق حل انم ي ي حسسي ال مللا ن إ ، مللا لوسر اي : تلاقف المحلف المار الله عن الله

Based on this understanding, a child might resemble more his or her paternal or maternal uncles. Actually, the term employed by the Prophet ((1000)) is an accurate translation of the new Mendelian term (dominate), the dominated trait (recessive) is the one that is masked under the effect of the dominant trait.

In this paper, the Islamic religious texts in Quran and Hadith will be investigated conceptually vis-à-vis recessiveness versus dominance. Applied understanding of genetic recessive mode of inheritance will be extracted notably in the field of genetic counseling.

Through this paper, It will be demonstrated how the Prophet practiced genetic counseling based on extrapolating on similar cases (to the one that faced him). Genetic counseling is advising about characters, possibilities of contracting caracters or diseases based on the family pedigrees and available date on the character under advising. It is a service to help individuals and families translate scientific knowledge into practical information. A genetic counselor works with a person or family that may be at risk for an inherited disease or abnormal pregnancy outcome, discussing their chances of having affected children. It was a premier to practice genetic counseling some 14 centuries ago!

#### Methodology

The Glorious Qur'an and the authentic Sayings of the Prophet are screened for insightful and applied aspects of recessiveness mode of genetic transmission and genetic counseling. Actually, investigations took place in two directions: genetics with its newly discovered concepts are screened in holy texts and religious understandings are explored in genetics as a relatively new science. These are parallel lines supportive of each other and should aim at unique goals. Few Hadiths cited in this paper are weakly attributable to the Prophjet Mohammad (PBUH). Such Hadiths are not necessarily that they are wrong but that their credibility is not absolute! Citation of Hadiths weakly attribuable to the prophet is conditioned by a convincing support by other more credible Hadiths and or scientific facts. Such Hadiths can be considered and cited but with conditions put by many Islamic scholars and well reviewed (http:// www.binatiih.com/go/forum.php?action=view&id=2081). These conditions are respected in this paper.

#### **Results and Discussion**

Recessiveness is a condition that appears only in individuals who have received two copies of a mutant gene, one copy from each parent. The individuals with a double dose of the mutated gene are called homozygotes. The individuals with a single dose of the mutated gene appear normal and are called heterozygotes, or gene carriers (Reece *et al.*, 2010).

Genetic counselling or counseling is the process by which patients or relatives, at risk of an inherited disorder, are advised of the consequences and nature of the disorder, the probability of developing or transmitting it, and the options open to them in management and family planning in order to prevent, avoid or ameliorate it. This complex process can be seen from diagnostic (the actual estimation of risk) and supportive aspects (Sequeiros and Guimarães, 2008).

Phenotypic traits of offspring can reflect directly the parents' traits and genotypes. This meaning is depicted from the following Hadith in which Mohammad (PBUH) practiced genetic counseling:

انشدح يرصمل حرسال نب رهاطل يباً نب ورمع انشدح نب مسوي نب دمهم نع ناميلس نب ميحرل دبع انشدح يدع نب فسوي ان عالت المل : لاق ميباً نع لهس يباً ساب على ينربخ أقاحس! مدلت ناف دلت عتح كيل اهضبق الله ملك لوسر لاق مدلت ناو منم عفتن ايذل رميوع ميبال وهف قرحو لشمرمحاً مدلت يدل الجرل المحسل انبال وهف رعش او نولل دوساً دوساً دوساً دوساً

قورفال الشم ينالبقتساف هب تيتأ هتدلو المفرميوع الق قرمتال الشم قناسل ينالبقتساف هييحلب تذخ أمث ءادوسال المريبكال مجعملا الميناربطال) والوسرو المال ق دص تالقف (ينابالال الاحصو 128محفص - 6 عزج ٢٧٣٥ مقر شيدح).

However, traits can change between generations and this notion was also employed by the Prophet in genetic counseling: In fact, at the time of Prophet Mohammad (PBUH), a man was confused as his wife gave a birth to a black boy and was about to accuse his wife of infidelity. When the Prophet asked this man if he had camels and asked him about their color, he answered yes, they are red, and then the Prophet asked him if there were blackish, non-pure black (قروأ) camels in his herd and he answered that he did. The Prophet concluded that the two cases are similar (the case of the man with his wife and that of camels). By dialoguing with that man, Prophet Mohammed (PBUH) made him conclude by himself that some characters can reappear after one or more generation of disappearance (recessive inheritance). Actually, skipping of generations is a characteristic of recessively inherited characters (Reece et al., 2010). In addition, of the scientific importance of revealing some of the genetics' secrets some 1400 years ago, another educational importance is attributed to the the Sayings of the Prophet. That is pedagogy and convincing by dialogue and comparing similar cases to reach a conclusion! The genetic understanding of the Prophet could help in genetic counseling and consequently in resolving a social problem.

قرارَ ف ينب نم لجر ءاج : الق منع ملكا يضر قرى ، ويبان نع للقف ، دوسا أمال غ تعدلو يتأرما ن إ : القف يبنا على القف ، دوسا أمال غ تعدلو يتأرما ن إ : القف كل الله يبن الله عبن الق ؟ وبن الله المف الله يبن المائة عن أن أف للق ، أقر و ل الميف ن إلى الق ؟ قروا نم اميف له للق نوكي ن أي سع المق ؟ قرع ع ع ز ن نوكي ن أي سع للق ؟ كلذ ملسمل ظف لل او ملسمو يراخبل ان اخيش له اور) تورع ع ع ز ن المسمل ظف لل الله باتك نم .

The word (تُورِع) in the previous and later Hadiths is a Prophetic designation of allele, in this context a recessive allele that could have reappeared (وَعُرَنُ).

Similarly, reappearance of the hidden (recessive) alleles is understood from the following Hadith that describes segregation and grouping of recessive alleles after having been masked for generation(s):

ملا لوسر راصن أل انم لجر يت أل اق رفع يب أنع دلوب ينت أدقو أريخ الإملاع أل يت أرماو يمع قنب افذه ل اقف دلوب ينت أد وقو أريخ الإملاع أل يت أرماو يمع قنب افذه ل اقف فن أل اسطفاً ططق دعج نيرخنما رشتنم داوس اديش أم مت أرمال ل اقف يدادج أيف الويل ويل اوخ أيف محبش فرع أل مدعقم تدعق أم أيبن قحل ابك عب يذل او السلاق عن ينكوقت مسأرب الله اليوسر سكنف ل اق مريغ أدح أين كلم ذنم ينم مسأرب كف لجرل الحل ل لبق أمل الهوس مث أيلم ويست وعس من من أيلم ويست وعس من أيلم ويست وعس من انها الإدعان مري الإدعان من الها الذه اي

GENETIC RECESSIVENESS AND GENETIC COUNSELING AND THEIR APPLICATION IN ISLAM مالس الاا عف امتاق عبطت عثار ولا دائر إلاو في سنتمل اقتار ولا

محرلا يف قفطنال تعقو اذلف بسنال يف برضت الملك أقرع كلت تعبرطضا كلت نم اذمف الم مبشل المل المأست قور على الحلت تعبرطضا كنب الحيل ذخ كدادج أدادج أالو كدادج المؤردي مل يتلا قور على الحنب الحيل يف ين يلكان المل الوسر اي ينع تجرف قارمل تال ويف كن الحل المل الموسر المناق 2561.

Segregation of recessive alleles and assortment of these segregated alleles in both parents can be understood from the expression of the Prophet

تبرطض تالمتشا اذلف ، أقرع نيعستو قعست...) in the following Hadith:

لاق ، مالسلاا هيلع علىع نع هيباً نع نيسحان نب يلع نع نوس لوسر اي لداقف ، مالسلا لوسر على الراصنال انم لجر لبقاً لوسر اي لداقف ، ملك الوسر على الراصنال انم لجر لبقاً عاباً قرشع دع عتح ... نالف تنب يمو لد عيبسح يف سيل . عاباً قرشع دع عتح ... نالف تنب يمو ملك الموسر قرطاف ، يشبحل اذه تعضو اهن و ، يشبح اهبس اقرع نيعست و قعست كل ن القف ، مسار عضر مث اليوط و قور على المبرطض المان الذاف ، اقرع نيعست و قعست المو مناف مق ، هيل المبشل ابوذي ن امنم قرع لك له و زع مله الماسو للجرل اماقف لا ق ، المن قرع و أكنم قرع نم الما كتأي ملو كدلو للجرل اماقف لا عيرونال السجر عداد و المداوو عتارم إديب ذخ أو

The Law of Segregation (Mendels First law) states that when an individual produces gametes, the copies of a gene (alleles) separate, so that each gamete receives only one copy. A gamete will receive one allele or the other (Griffiths *et al.*, 2007).

In this last Saying of the Prophet, the number (99) might indicate the numerous genes that participate in our phenotypes. It could have been cited in a figurative rather than an absolute context.

In this respect of human phenotypic traits like the skin color, Islam fights against racial discrimination notably discrimination based on color. Discrimination is a sociological term referring to the treatment taken toward or against a person of a certain group under consideration based on class or category. Racial discrimination differentiates between individuals based on real and perceived racial differences.

Islam puts an honorable basis of distinguishing rather that discriminating people but based on their good conduct and righteous relations with God and people.

O you men! surely We have created you of a male and a female, and made you tribes and families that you may know each other; surely the most honorable of you with Allah is the one among you most careful of his duty (or most righteous or the best in conduct) surely Allah is Knowing, Aware. (Al-Hujraat, The Private Apartments, Qur'an Chapter 49, verse 13)

ى َتْنُ أُو رِكَ ذَ نُرِم مُ كُانَ قُلَ خِ اتَّن ِ سُانَالِ ا اَهُ يَ اَ اَي مُكَانَ قُلَ عَجَ وَ مُ

دُنْ عَ مَكَالُا تَنْ إِ مُكَاتَقُتُ أَ مِكَالُا مَنْ عَ مَكَالُا مَنْ عَ مَكَالُا مَنْ عَ مَكَالُا مَنْ عَ عَ 13)

To confirm the mentioned honorable principle, Prophet of Islam, Mohammad (PBUH) orders Muslims to follow and obey the leader even if he was of color. At that time, this was a revolutionary attitude when slaves were representing an integral part of the social, economic and political life of people. Recall that the modern democracies in the world could put this honorable principle in practice only very recently.

مْكُ يُ لَ عَ لَهِ مْ عُتْسًا نَ إِوَ او عُيِ طَأَو او عُمْ سُنَا اللَّهِ لَا اَق مَ مِي لَ عَ لَهُ مَنَ اللَّ ا محيحص يف يراخبلا) "هَ بَي بَرْ هُ سَ أَر ثَنَ أَكَ تُي شَبَحَ "دب عَ (ينابلالله مح حص و 2327 محيحص يف مجام نباو 2142).

The mentioned honorable non-discriminative principle is confirmed in another Hadith, which puts a basis for the conduct of the nation (e.g. The Glorious Quran and Hadith):

لوسر انظعو لاق منع مللا يضر قيراس نب ضابرعلان على انع امن متفرذ قغيلب قظعوم قادغلا قالص دعب الموي المان مناهم على الدامف عدوم قظعوم هذه نا لهر للقف بولقلا امن متلجوو نويعلا الدامف عدوم قظعوم هذه نا لهر للقف بولقلا الوسر اي انها دمعت الفالتخاري مكن شعي نم مناف يشبح دبع ناو قعاطلاو الحالة كودا نمف قلالض امن في رومال تاشدهمو مكاياو الريشك ني يدممل نيدشرارل الحال انسو يتنسب عيلعف مكنم منسح و 2676 مقر يذمركا ننس دجاون اب المهلع الوضع درسوري المهل المهلم المهل ال

انظعو منع مللا عضر خيراس نب ضابر على حيجن عباً نع نوع على المن متفرد و بولقل المنم متلجو قطعوم ملك الوسر اي انلقف مكيصواً له انصوراً المن عدوم قطعوم المنك ملل الهوسر اي انلقف نم من او دبع مكيلع رمات ن او قعاطلا و عمسلا و مللا عوق سب قنس و عسنسب مكيلعف ارعشك افالتخا عريسف مكنم شعي مكاي او دجاون له المعيل عوضع ني يدممل ان يدشار له المالخل المي غرسال المالي على المال المالي المناهد مهد المناهد ومال المالي المناهد والله المناهد والله المناهد والله المالي المالي المناهد والله المناهد والله المناهد والله المناهد والله المناهد والله المناهد والله المناهد والله المناهد والله المناهد والله المناهد والله المناهد والله المناهد والله المناهد والله المناهد والله المناهد والمناهد والله المناهد والله المناهد والله المناهد والمناهد والمناهد والمناهد والله المناهد والمناهد

The offspring might display hidden characters from the pedigree (ancestors) of the mate, the Prophet of Islam, Mohammad (PBUH) recommends selecting well the mate:

وريخت ساسد قرعلا نإف له فضطنل اوريخت : على منع َيو ُر 633 ص 1 عزج مجام نبا ننس) ساسد قرعلا نإف لمهفطنل

بتكال اباحصا نع مجام نبا شيدحاا اذهب درفن ا .(1970 شيدح و مركب الله المركب الله المركب الله المركب الله المركب الله المركب المركب الله المركب المركب الله المركب ا

وأ ن ه البش أندلي السنل الله المكفطن اوري خت ماك المعلل الله المعلل الله على الله ع

يكبسلا) عازن ليقو ساسد قرعل ناف مكفطنل اوريخت ويكبسلا) مقر عربكل قيعفاشلا تاقبط يف (نبالا)) 6/310

ال او عضت الو مكفطن اوري خت امن عمل ايضر تشئ اعن ع 2/467 ين اجر جلل ءاف عضل ايف لم الكل ايف يدعن ب ا) ءافك أل ايف (متاي اور ىلع نيب فعض ل انارم عنب شراح ل ايف ل اقو

اوحكن أو ،مكفطن ل اوريخت اهن ع ملالا يهضر الشيء ع نع المحكن أو حكن او المحكن المحكل المحكن المحكم عند 7/133 عربك المحكم

However, it is believed that this Hadith (Choose well your mates because characters are maskable) is an assemblage from two Hadiths:

Choose well for your semen (your mates) and marry with rivals» and «Choose well where you will put your children (your semen) because characters are maskable»

ه زال القي ساسد قرعا زاف ،مكفطن اور يخت شيدحا الله يضرر قشئاع نع امهدحا ،نيفيرش نيشيدح نم بكرم ولا يضرر قشئاع نع المهدحا ،نيفيرش نيشيدح نم بكرم الوركناو عافكان اوحكناو ،مكفطن اور يخت وهو (اعوفرم) امنع و (1615 مقر مجام نباحيحص يف منسحو ينابلالا) مهيل اساسد قرعان زاف كدلو عضت باصن يأ يف رظنا وه يناتشا ساسد قرعان زاف كدلو عضت باصن يأ يف رظنا وه يناتشا (218 ص 2 ج فرظت من ف لك نم فرطت مال)

And in another Hadith, we can understand the same message:

ساسد قررعلا ناف ،كدلو عضت ءيش يا يف رظناً (218 ص 2 ج فرظتسم نف لك نم فرطتسملا يف يهيشبالا)

يقارعلا) ساسد قرعلا نإف ،حلاصل رجحلا يف اوجوزت في المارخة عنه النساب 2/53 على المارخة عنه المارخة عنه المارخة عنه المارخة عنه المارخة

يف اوجوزت لىاق منأ ﷺ يبنلا نع كلام نب سنأ نع يف لماكلا يف ين اجرجلا) ساسد قرعلا ناف حلاصلا رجحلا و 8/349 مقر ءافعضلا

يواخسلا) ساسد قرعلا ناف حلاصل زجل يف اوجوزت في عض 186 تنسحل دصاقها يف .

The companions of the Prophet understood the meaning of transmission of traits, which might be paternal or

maternal. In the following story, Ali, companion and cousin of Mohammad (PBUH) accused one of his sons to hesitate during a battle time under the effect of a maternal gene (قدع), that he should have inherited from his mother (Al-Hanafiyya).

Finally, another lesson that can be learned from the previously mentioned Saying of the Prophet:

المنا الوسر راصن أل انم لجر عبداً ل اق رفعج عبداً نع عن المنا دقو الريخ الله ملاعاً الله عبداً رماو عمع قنب اهذه الوقف في النا ملطق وعج نورخنم لما رشتن م داوس لا دعيد شدلوب ام متارم ال ل القف عيدادجاً عيف الدو على الوخا عيف همبش فرعاً الله متارم ال ل القف عيدادجاً عيف الدو على الوخا عين الله الناق النيك وقت مدعق من المال الوسر سكن ف الق مريغ الدحا عن كلم ذنم عين مسأرب المنال الموسر سكن المن المن مريخ الدحا عن كلم ذنم عين من القف ل المنال عين عتجرف قارم المنال

The lesson is that he thought about the question intensively before answering although he receives revelation from God! He explained this attitude in another Saying of the Prophet when he thought about a Jew question deeply then answered. A Jew asked him, why did it take you long time to answer although you know it? The Prophet (PBUH) answered: by respect of the wisdom. Undoubtedly, the Prophet wanted to give us a lesson in pedagogy: thinking before answering!

#### **Conclusions and Perspectives:**

Muslims believe that the sources of knowledge are experimental but also can be inspired from the authentic revealed texts (The Glorious Qur'an and authentic Sayings of the Prophet, Hadith). These texts are originally guidance

GENETIC RECESSIVENESS AND GENETIC COUNSELING AND THEIR APPLICATION IN ISLAM مال سرال ا يف امساق يبطنو يشارول اداشرر إل او قيحن المال قشارول ا

texts for life but include, evidently, scientific indications for applied reasons as well as source of lasting convincing power!

And say: Praise be to Allah, He will show you His signs so that you shall recognize them; nor is your Lord heedless of what you do (An-Naml, The Ant, The Ants, Qur'an Chapter 27, Verse 93).

Looking for relevant links between genetics and religious texts has given fruitful results for the precise topic of genetic recessiveness with applied aspects in the society (e.g. genetic counseling, fraternity and equality). More investigations are important to demonstrate furthermore the authenticity and strength of this religion and consequently its supra terrestrial source, the Creator and Ultimate Knower of everything, Allah! Some of the secrets of this universe are revealed to the messengers of God. The authentic texts are therefore a rich source of spiritual as well as research inspiration!

The Knower of the unseen! so He does not reveal His secrets to any \* Except to him whom He chooses as a messenger; for surely He makes a guard to march before him and after him \* So that He may know that they have truly delivered the messages of their Lord, and He encompasses what is with them and He records the number of all things (Al-Jinn, Jinn, Qur'an Chapter 72, Verses 26-28)

نَ مَ اللَّا \* اَدَ حَ أَ وَبُ يَ عَ عَلَ عَ رُ وَ ظُ يُ اَلَ فَ بِ يُ عَلَى الْمُللَاعِ وَ وَ وَ هُ يَ دَي نِ مُ يُنَ مُ نُكُ لُسَ يَ هُ قَن إِف لُو سُرَ رُ نَ مِ ىَ صَ تَ رُ اللَّهُ اللَّهُ مِي رَ اللَّهُ عَلَى لَا اللَّهُ مِن لَكُ لُلَّ عَ يَ لَ \* اَد صَرَ وَ وَفُ لُ حَ نُ نِ مِ اللَّهُ عَ وَ مُ هُ يُ دَلَّ الْمِب طَا حَ أَ وَ مُ هُ بُ رَ الدَدَعَ عَ وَي شُ لَا كُ ى صَ حَ أَ وَ مُ هُ يُ دَلَّ الْمَب طَا حَ أَ وَ مُ هُ بُ رَ اللَّهُ عَلَى مَ لَا عَ مُ هُ بُ رَ مَ اللَّهُ عَلَى مَ لَا عَ مُ اللَّهُ عَ مَ اللَّهُ عَلَى مَ لَا عَ مُ اللَّهُ عَلَى عَلَّى اللَّهُ عَلَى اللَّهُ عَلَى اللَّهُ عَلَى اللَّهُ عَلَى اللّهُ عَلَى اللَّهُ عَلَى اللَّهُ عَلَى اللَّهُ عَلَى اللَّهُ عَلَى اللَّهُ عَلَى اللَّهُ عَلَى اللَّهُ عَلَى اللَّهُ عَلَى اللَّهُ عَلَى اللَّهُ عَلَى اللَّهُ عَلَى عَلَى عَلَى اللَّهُ عَلَى اللَّهُ عَلَى عَلَى اللَّهُ عَلَى عَلَى عَلَى اللَّهُ عَلَى اللَّهُ عَلَى اللَّهُ عَلَى اللَّهُ عَلَى عَلَى عَلَى عَلَى عَلَى عَلَى اللَّهُ عَلَى عَلَى عَلَى عَلَّهُ عَلَى عَلَّهُ عَلَى عَلَّا عَا عَلَى عَلَّهُ عَلَى عَلَى عَلَّا عَلَمْ اللَّهُ عَلَّا عَلَّهُ عَلَّا عَلَى عَلَّهُ عَلَى عَلَّا عَلَمْ عَلَمْ اللَّهُ عَلَّهُ عَلَّهُ عَلَّهُ عَلَى عَلَّا عَلَمْ عَلَمُ عَلَمْ عَلَا عَلَمْ عَلَمُ عَلَّهُ عَلَّا عَلَّهُ عَلَى عَلَّهُ عَلَّهُ عَلَّهُ عَلَى

#### **Acknowledgments:**

Ultimate thanks to God, Allah for everything in this life. Many thanks are addressed to all the following colleagues and friends for amiable critical reading and useful remarks: Dr. Sa›eed Rahbania, Prof. Hilmi Abdel-Hadi, Dr. Mohammad Dawabsheh and Sheikh Ziyad Ayaseh.

#### - REFERENCES IN ARABIC –

#### م يركل ن آرقل ا

- لىولىخ مېدقت .قوەاول اشوداحالا وف قوەانسملا للى على . جرفىل اوبا ، وزوجلانب! .قومل على استكلار دد سويملا
- راد ،ەجام نبا ننس يونيوزۇلا يىجبرلا دوزي نب دمحم طلاا دبع وبا ،ەجام نبا راد ،ەجام نبا نيك لىلىدىك دىكا دىكا دىك
- عججهل فرظتسم نف لك يف فعرطتسمهل دمحاً نودل باهش ، وموثيباللا 1999. ، يفاقشلا

- جمانرب ريغصلا عماجلا فيعضو حيحص رنيدلا رصان دمجم ، بينابداللا شاحبال مالسالا رون زكرم جاتن نم قيشيدحل تناقبيق حتلا تموظنم قيرينكس الله تنسلاو نأرقالا
- قسبتكم وجام نبا ننس في عضو حيحص نودلا رصان دمح وينابال الماليا ويابال الماليا ويابال الماليا ويابال الماليا ويابال الماليات الما
- ، ركفال راد زاب نبا امرقأ ةعبط ، يراخبال حيحص ، طل دبع وباً ، يراخبال ، 1998.
- بىتىكىلا راد الطع دەرە قويىقىرىت ،ئىرىبىكىلە ئائىسىلىلا ،ئويسىرلىلى ئىب دەرچا ،ئويەپىلىدا .م1994 ،ئىلوالدا قىجىمىلىلا ،ئانىبىلسىتىرىپ، ،ئوپىملى عىلىا
- كاحضلا نب ىسوم نب قروس نب ىسىء نب دمحم ىسىء وباً ،يخمركا كالخرك الله عنه الماحضلات . يخمركا ننس . يملسلا
- دنسم يوناذمال ويوريش نب رادرهش نب ويوريش عاجش يباً ،يمهايدلاا راد ليولغز يونويسب نب ديعسال قيقحت ،بالطخل روشامب سودرفسال .1986 ،علوال أقصبطال ، تيملعال بستكال
- لداع خيشلا قيق حت للاجرالا ءاف عض يف لمالكلا بيدع نب مللادب ، بين اجر جلا ، من وعم يفت وجلا ، بين البدع عن من انبل توريب ، ويمل على البتكل واد ، من وعم يلع خيشلاا و درجومل المنافقة عبطلا المنافقة عبطلا المنافقة عبطلا المنافقة عبد المنافقة عبد المنافقة ال
- لمح نع يِنغها) ءايحالاً شيداحاً جيرخت نهس حل نب ميحرلاً دبع ، يقار علما جمانرب (رابخالاً نف مايحالاً عف الم جيرخت يف رافسالاً يف رافسالاً على المالية والمالية على المالية وا
- فىجنالا يف قىمل على قعبطمال ،قورجح قعبط راحبال قنيفس سابع ،يمولا الماديف قيمان الماديف المادي
- . (2007)ر جفال تاروشنم ، ي فاكل بوقعي نب دمحم رفعج وب أيني لكل ا
- مقرال راد ،ميمت مشيه قيقوت دواد يبأ ننس دواد وبأ ،يناتسجسلاا .2001 ،يلوالا أعبطال ،عيزوتالورشنالو أعابطلل
- شيداحال نم ريئك نايب يف قنس حل دصاقها . زمحرل دبع ، يواخُسلا يهبر عل باتكار اد . قنس الله على عرمتشمل .
- قىيقەت ،رىيىكلا يناربىطلا مجعم دمجاً نب نامپلىس مساقلا وباً ،يناربىطلا قىمىت نىبا قىبىتكىم يىلىل دىجىلا دىب عىدىر.
- ننس يف لام على ازنك يجدنها اليدل المسرح نب يحلوع نيدل الله عن يوتسملا المعلل المعالل المعاللة المعالل
- راد . مالسال اعىارش حرش يف مالكل اراوج قعوسوم بنسح دمحم ، عيفجنل ا بتوريب قعبط ، يبدر على خرومل ا
- ءايحال مالسلا مەيلىع تىپىلىل لا قىرسىۋم لىئاسولىا ئىردىتىسىم .ازرىپىملىا ،بېرونلىا .1988 ،ئۇيناشلا قىجىطلىا ،نازىبىل تىورىپىب ،شارىتىل
- . 1995 ، ركفال راد ،ملسم حيحص ايركز وبأ ،يقشمدل يوونلا
- قسسۇم للاعفاللول لاوقاللانس يف لىام علىا زنك . يوقت ملىا نيدل ا الوقاللان دىك ، يوندىلال الله ئىلسى لىا ئىلسىرل
- شيداحالل قشوم يهلع عجرم) هين ًسلا رردل انتيتوبكن على هنا عقوم المناطقة عجرم) هين أميل المناطقة عند عند عند عند عند عند عند المناطقة المنا

#### - REFERENCES IN ENGLISH -

- Glanze, W. Ed. (1996). The signet Mosby medical encyclopedia (revised edition). New York: Penguin Books Ltd.
- Griffiths A.J.F., Wessler S.R, Lewontin R.C., Carroll S.B. (2007) An Introduction to Genetic Analysis (7th ed.). New York: W. H. Freeman;

Reece J.B., Urry L.A., Cain M.L., and Wasserman S.A. (2010). Campbell Biology 9th edition. Addisson-Wesley Longman Publisher.

Sequeiros, J., Guimarães, B. (2008). Definitions of Genetic Testing. Euro-Gentest Network of Excellence Project. http://www.eurogentest.org/ patient/public\_health/info/public/unit3/DefinitionsGeneticTesting-3rdDraf18Ian07.xhtml.

#### - INTERNET REFERENCES ———

\* The Glorious Koran translations of the meanings ننآرفكا عيناعم قم جرت: Yusuf Ali Translation: http://www.harunyahya.com/Quran\_translation/ Quran\_translation\_index.php GENETIC RECESSIVENESS AND GENETIC COUNSELING AND THEIR APPLICATION IN ISLAM مالس(لا يف امعتاق يبطنو يشارول اداشر إلى و تيحن شهل قشارول ا

University of Southern California Translation:

http://www.usc.edu/schools/college/crcc/engagement/resources/texts/muslim/quran/

- \* Hadith On-line reference: http://www.dorar.net/enc/hadith
- \* Conventional conditions put by Islamic scholars for possible citation of "weak Hadiths": http://www.binatiih.com/go/forum.php?action=view&id=2081

### A Study of an Arabic Manuscript 'Ain-Al-Hayat' Written on Geriatrics by Mohammad Ibn Yousuf Harvi and its Translation into English

#### Ashfaque AHMAD

Research Officer (Unani), National National Institute of Indian Medical Heritage (C.C.R.A.S.), 3rd Floor, Osmania Medical College building, Putlibowli, Hyderabad-500095, India,

e-mail: drashfaq.ccras@gmail.com

#### - Summary -

Ain-Al-Hayat is an Arabic manuscript written on the topic of geriatrics by Mohammad Ibn Yousuf Harvi. Copies of the manuscript are available in different libraries of the world. Ain-Al-Hayat has been published and translated into Urdu by Ibn Sina Academy of Medieval Medicine and Sciences (IAMMS), Aligarh, U.P. India.

But unfortunately it has not been translated into English so far. Therefore keeping in view the importance of the manuscript, I took a project from government of India to translate it into English. Now Ain-Al-Hayat is going first time to be published along with English translation from National National Institute of Indian Medical Heritage (C.C.R.A.S.), 3rd Floor, Osmania Medical College building, Putlibowli, Hyderabad-500095, India. The details of study and contents of the book are mentioned in this paper.

Key Words: Ain-Al-Hayat, Geriatrics, Manuscript

#### Introduction

• Name of the Mss: Ain-Al-Hayat

• Author: Mohammad Ibn Yousuf Harvi

Period: 1532 AD (Paper Mss)

Language : ArabicScript : Arabic

 Source: Andhra Pradesh Government Oriental Manuscript Library and Research Institute, Hyderabad

Subject : Geriatrics

Pages: 196

 Collated, Edited and Translated into English by: Dr. Ashfaque Ahmad

#### Geriatrics

In recent period Geriatrics has been given so much importance which is a sub-specialty of internal medicine and family medicine that focuses on health care of elderly people. It aims to promote health by preventing and treating diseases and disabilities in older adults.

The term geriatrics comes from the Greek γέρων geron meaning "old man" and ιατρός iatros meaning "healer". However, geriatrics is sometimes called medical gerontology.

The first modern geriatric hospital was founded in Belgrade, Serbia in 1881 AD by Dr. Laza Lazarević. The term geriatrics was proposed in 1909 by Dr. Ignatz Leo Nascher, former Chief of Clinic in the Mount Sinai Hospital Outpatient Department (New York City) and a "Father" of geriatrics in the United States.

Geriatrics differs from standard adult medicine because it focuses on the unique needs of the elderly person. The aged body is different physiologically from the younger adult body, and during old age, the decline of various organ systems becomes manifest.

The decline in physiological reserve in organs makes the elderly develop some kinds of diseases and have more complications from mild problems (such as dehydration from a mild gastroenteritis). Elderly people require specific attention to medications.

Changes in physiology with aging may alter the absorption, the effectiveness and the side effect profile of many drugs. These changes may occur in oral protective reflexes (dryness of the mouth caused by diminished salivary glands), in the gastrointestinal system (such as with delayed emptying of solids and liquids possibly restricting speed of absorption), and in the distribution of drugs with changes in body fat and muscle and drug elimination.

Psychological considerations include the fact that elderly persons (in particular, those experiencing substantial memory loss or other types of cognitive impairment) are unlikely to be able to adequately monitor and adhere to their own scheduled pharmacological administration.

All these troubles faced by elder persons are not new age problems therefore in every period oldness has been given due significance and each and every measures to prevent, care and get out of the problems have been amply illustrated in ancient books of Unani system of Medicine. Besides, the procedures to preserve youth and vigor had been also portrayed in Unani classics. Maintaining youth has been intense desire by every one in every period right from the creation of human being.

Heat and moisture are two main essential component of life described in Unani Tibb. Hot and humid nature is most proximate to human life therefore it has much importance in everything like nature, humors, behavior, age, season and region.

Therefore two most important things regarding death and ageing are described in Unani Tibb:

- 1. Preservation of Ratubat Ghareezia (Innate Fluid) and
- 2. Strengthening of Hararat Ghareezi (Innate Heat)

There are three main factors cited for ageing in Unani Tib:

- 1. Deteriorating heat and moisture (Essential constituent of life)
- 2. Fragility *Hararat Ghareezi* or weakening of normal physical temperature
- 3. Frailty of vital powers that causes to weakness of organs and emergence of diseases

Keeping in view the above perspective all imperative measures are adopted in Unani Medicine to delay the ageing process that may bolster the nature and strengthen physical temperature and physical powers.

Earlier some books were written on this topic for example:

The famous Arabic physician, Ibn Al-Jazzar Al-Qayrawani (Algizar, circa 898-980), also wrote a special book on geriatric medicine and health of elderly (Kitāb □ibb al-Mashāyikh) or (□ibb al-Mashāyikh wa-□if□□i□□ati-him). He also wrote a book on sleep disorders and another one on forgetfulness and how to strengthen memory (Kitāb al-Nisyān wa-□uruq Taqwiyat al-Dhākira) and a Treatise on causes of mortality (Risāla fī Asbāb al-Wafāh). Another Arabic physician in the 9th century, Ishaq ibn Hunayn (died 910), the son of Hunayn Ibn Ishaq, wrote a Treatise

on Drugs for Forgetfulness (Risalah al-Shafiyah fi adwiyat al-nisyan).

Al Qanun (Canon), written by Ibn Sina (Avicenna) in 1025, has also some chapters to offer instruction in the care of the aged, foreshadowing modern gerontology and geriatrics. In a chapter entitled "Regimen of Old Age", Avicenna was concerned with how "old folk need plenty of sleep" and how their bodies should be anointed with oil, and recommended exercises such as walking or horse-riding. Thesis III of the Canon discussed the diet suitable for old people, and dedicated several sections to elderly patients who become constipated.

Generally a chapter about *Tadbeer Mashaikh* (ageing) is depicted in every major treasure of Unani Medicine but a separate and absolute book regarding this subject written first time is *Ainul Hayat* by Mohammad Ibn Yousuf Al-Harwi (D. 1542 AD) that is under study.

#### Ain-Al-Hayat:

There are some other manuscripts with the name of *Ainul Hayat* also but related to different topics for example *Ainul Hayat* written by Nurul Haq Shekh Abdul Ahad Sarhindi Al Faruqi Al Hanafi Al-Naqshbandi is about plague written in Persian language. Another compiled by Mubarak Mujur is a collection of tried prescriptions and talisman amulets along with medicines for animals and birds. There are other books also with same name.

Understudy Manuscript of *Ain Al Hayat* was written by a distinguished Arab *Tabeeb* Mohammad Ibn Yousuf Al-Harwi around 1532 AD. It is written about foods and drugs that enhance life span, maintain vitality, and prevent aging. It was intended to impart knowledge regarding such types of drugs which also contains health points.

It is great honor for the author that the book was written on the modern subject of Geriatrics (diseases of elders) nearly 500 years ago when Geriatrics as a subject was yet to come into being. Such information on Geriatrics not only augments the existing knowledge, but also gives an idea on the medical science that deals with diseases and problems specific to old people; medical practices, medical heritage and life style of people belong to those times.

The under study manuscript bearing a historical significance has not been translated into English so far. In view of the importance, utility and world wide interest in Geriatrics we thought it necessary to collate and edit this Arabic treasure and to translate it into English. Another reason of inspiration was our endeavor to bring out the scientific and medial masterpieces of forgotten *Tabeebs* of yore into light.

Collation and editing of *Ain Al Hayat* became easier for me because of assistance of our learned teacher and ace writer Hakim Syed Zillur Rahman and his earlier work of editing and translating into Urdu.

Hand written copies (manuscripts) of *Ain Al Hayat* available in India are only four.

- 1. 1st copy with Accession No. 8882 and serial no 226 available at A. P. Government Oriental Manuscript Library and Research Institute, Hyderabad. It contains 196 pages with 13 lines on each page and 10 words in each line. The condition of the manuscript is good and easily readable with good script.
- 2. 2<sup>nd</sup> copy available at Raza Library, Rampur, U.P.
- 3. 3<sup>rd</sup> copy available at Raza Library, Rampur, U.P.
- 4. 4th copy available at Ibn Sina Academy of Medieval Medicine and Sciences (IAMMS), Aligarh, U.P.

The last three copies of *Ain Al Hayat* were acquired by a well known academic and author Hakim Syed Zillur Rahman but the Mss of A. P. Government Oriental Manuscript Library and Research Institute, Hyderabad was not accessible to him as per his account in the preface of the book. Keeping in view the three Mss of *Ain Al Hayat* (two from Raza Library, Rampur, and one of IAMMS, Aligarh) he edited and prepared an ultimate copy of *Ain Al Hayat*. It was also translated into Urdu language by him and Arabic text was printed along with Urdu translation and published from IAMMS Aligarh.

I got access the manuscript of *Ain Al Hayat* which is available at A. P. Government Oriental Manuscript Library and Research Institute, Hyderabad and the book of *Ain Al Hayat* prepared from last three Mss and printed by IAMMS, Aligarh as described above.

I have made the manuscript of *Ain Al Hayat* with Accession No. 8882 available at A. P. Government Oriental Manuscript Library and Research Institute, Hyderabad my base manuscript because it was not accessible for the editing of the earlier book.

The text of Mss has been compared and collated with the printed book of IAMMS and differences or missed portions were added in the critical copy of *Ain Al Hayat*.

Before taking up the translation of this work into English I had prepared the final edition after collation of these two copies. In case of torn, missing or faded words the variations are clarified in foot notes of the Arabic text.

First time ever *Ain Al Hayat* is going to be translated into English. This crucial edition of Arabic text is going to be printed and published along with English translation by National Institute of Indian Medical Heritage

(Central Council for Research in Ayurvedic Sciences), Hyderabad.

The translation is aimed to the persons who are unaware of Arabic or Urdu languages and desire to be acquainted with the experiences and findings of learned Unani physicians who compiled their treasures in that language.

Author of the book Mohammad Ibn Yousuf Al-Harwi (D. 1542 AD) was a learned physician with a number of works to his credit. He was one of the premier physicians of Mughal era. He came to India from Herat in 1526 AD along with Mughal emperor Baber (D. 1532 AD). He was among illustrious physicians of Herat and Khorasan and was famed in India also due to attachment with Mughal courts.

Migration of physicians from to India from the cities of central Asia like Herat, Samarqand, Bukhara etc started in the period of Babar and Humayun. They are include Mir Nizamuddin Ali Khaleefa, Mohammad Ibn Yousuf Al-Harwi, Yousuf Ibn Mohammad Ibn Yousuf Al-Harwi (Moulana Yousufi), Hakim Abul Buqa, Khwaja Khawand Mahmud like learned physicians. Ancestors of Shareef family also belonged to this soil of learning.

#### Mu□ammad ibn Yūsuf Harawī

In 1518 AD Mu□ammad ibn Yūsuf al-Harawī composed in Arabic an alphabetical medical dictionary and encyclopedia. It covered anatomical and pathological terms and concepts, medicinal substances, and prominent physicians, with all the entries arranged alphabetically.

Al-Harawī also wrote a lexicon titled Jawahir al-lughah, in three chapters: the first explaining terminology for parts of the body (in alphabetical order), the second on the names of simple and compound drugs (also in alphabetical order), and the third on names of diseases, presented in order from head to toe according to their locations. An autograph copy of Jawāhir al-lughah exists in which the author states that he completed the correction of the treatise in 898/1492 (London, Wellcome Library for the History and Understanding of Medicine, MS Arab. 143). The  $Ba \square r$  al-jawāhir is a very different treatise written later, in 924/1518. It has no subdivisions, but rather presents all the medical terminology together in alphabetical order, with the explanations of the numerous anatomical, pathological and medicinal terms mostly in Arabic but sometimes in Persian. For a comparison of the two treatises, see A.Z. Iskandar, "*Jawāhir al-lughah wa-Ba*□*r al-jawāhir*: mu'jaman mukhtalifan lil-tabib Mu□ammad ibn Yūsuf al-Harawī" [in Arabic], al-Mashriq, 1963, vol. 57, pp. 331-334 and 7 plates;

also Iskandar, "Wellcome", pp. 68-9. *See* also Ullmann, *Medizin*, p. 237. (National Library of Medicine, USA)

S.Z. Rahman has written in Muqaddama Ainul Hayat that Bahrul Jawahar is a popular medical dictionary published several times. This book was written in Herat and dedicated to a learned friend Wazir Zaheeruddin Amir Beig along with mentioning the titles of respect and admiration to him. The author has described in the preface of the book plaintive devastation and destruction of Herat and Khorasan and mass killing if its inhabitant and written that he has forgotten the composing of this book at some stage in that period but reminded by honorable Wazir he took interest again. This dictionary contains many medical words from Greek and Arabic origin which can not be found in other dictionaries. Its perusal gives an insight about the intelligence, acumen and endeavor of an erudite author. He mentioned the name of several books as source reference like Al-Shfa, Al-Qanun. Al-Havi, Al-Tagweem etc. He also cited his teachers and other physicians of his time from where he retrieved his knowledge and information. Several copies of this manuscript are available in India. This book was printed first time ever in 1872 AD from Naval Kishore Luknow. This book with Urdu translation is also preserved In IAMMS, Aligarh.

*Ain Al Hayat*: Understudy book is *Ain Al Hayat* which reminds the nice stay of author in *Herat*. The detail is coming next.

All biographers have referred only these books to the credit of this author but the learned author Hakim Syed Zillur Rahman has discovered another book *Tareekhul Hind* (History of India) to the credit of Al-Haravi through his profound study which is significant in context of studying of India. Probably non availability of this book became hindrance to its recognition.

*Ain Al Hayat* probably written in 1532 AD is a unique and distinctive treasure composed on the topic of enhancing life span and retarding the ageing process.

Ainul Hayat contains three Magasid (sections):

- 1. 1<sup>st</sup> Maqsad on Revealing of Hararat Ghareezi (Innate Heat)
- 2. 2<sup>nd</sup> *Maqsad* on Strengthening of *Hararat Ghareezi* and life increasing substances
- 3. 3<sup>rd</sup> *Maqsad* on Weakening of *Hararat Ghareezi* and life decreasing substances

It is explained in the book that life, its increase and decrease depend primarily upon basic fluids and basic heat. The drugs, foods and regimen affecting *Hararat Ghareezi* are cited in detail. Moreover measures like mental, psycho-

logical, ethical and spiritual to enhance the life expectancy are also illustrated in this book.

Similarly the author advocated applying all possible resources for Istifragh, Tanqia and excretion of waste products along with strengthening of physical powers, preventing the fall of normal body temperature, power of self-preservation or adjustment called *Quwwate-Mudabbira* (vis medicatrix naturae) in the body, immunity and instigating internal powers of the body to fight against different kind of diseases.

Impact of environmental condition which is given a lot of importance today like smoke, vapors, pollution or pure and clean ambiance of high attitude along with fine points about water has also been well captured by the author.

In 2<sup>nd</sup> Maqsad he also elaborated on a modern topic 500 years ago that is Riazat Motadila (appropriate exercise) which can preserve muscle mass and strength and avoid the decline from vitality to frailty. As we knew that physical frailty is inevitable as we grow older. A large number of studies in past few years showed that after age 40, people typically lose eight percent or more of their muscle mass each decade, a process that accelerates significantly after age 70. Less muscle mass generally means less strength, mobility and it also has been linked with premature mortality.

But a growing body of newer science suggests that such decline may not be inexorable. Exercise might be able to rewrite the future of our muscles. Other studies have found that as people age, they not only lose muscle, but the tissue that remains can become infiltrated with fat, degrading its quality and reducing its strength. There was little evidence of deterioration in the older athletes' musculature, however. The athletes in their 70s and 80s had almost as much thigh muscle mass as the athletes in their 40s, with minor if any fat infiltration. The athletes also remained strong. So any activity is better than none. (New York Times News Service, 02-12-2011) I think taking into account the above procedures and adopting holistic approach the consequences of age related problems can be minimized to a maximum extent to live a hassle free life till the end.

Third *Maqsad* deals with Weakening of *Hararat Ghareezi* and substances decreasing life period such as abnormal psychological movements, six essential things, grief, happiness, exercise etc.

Most interestingly the author hinted 500 years ago to the recent burning topic for protection of ecological balance as he pointed out that needless uprooting green trees can decrease life span, thus he gave the message how to stop mass cutting of green trees.

The author talked about his own experience in many places in the book and contradicted various prevalent notions, for example it is reported that Emerald can not to be tolerated by snake's eyes so the author himself experimented it by observation and then disagreed with.

There are many valuable drugs mentioned in this book which are generally missing in other treatises of Unani Medicine, a look to some illustrations:

- Rare drugs are available in Unani system for shrinkage and atrophy of kidney but the author has written about the meat of young pigeon that it cures the atrophy of kidney.
- Residing among the pigeons and smelling their breath and odor help treating syncope, numbness, paralysis and smallpox.
- Fattening drugs should be used during moon light. Galen
  quoted that Ilmul Aghzia is most useful medical science
  and occasionally eating and drinking cause deterioration
  as fatal poisons. Plato mentioned that human cold live
  longer provided no pollution of smoke and vapor etc.

Other important thing about author that he did not contented to use only the prevalent terms like tonic to *Hararat Ghareezi*, *Mufarreh* and *Muqawwi Badan* etc but he went ahead for the terms of drug actions used in recent times like protection of senses and youth, lengthening of life periods, decelerating of ageing pace etc.

All I can say that in 21<sup>st</sup> century of modern science and technology the drugs, foods, environment and regimen amply illustrated in this book affecting *Hararat Ghareezi* and eventual increase in life span can be studied at a miniature level or nano scale which is called Nanotechnology.

In the recent years nanotechnology has revolutionized scientific research across the globe in a big way. A nanometer is equal to one billionth of a meter. Nanotechnology facilitates research on particles less than one billionth of a meter in diameter, and thus paves way to some amazing inventions and discoveries. The biological properties of atoms and molecules are found to greatly differ on a nano scale such as at 100 nanometers or below compared to what they are in bulk matter.

Exploiting this feature of matter, nanotechnology manipulates single atoms of foods, drugs or plants etc to discover new properties and then uses these to create improved materials, devices and systems. Research in nanotechnology extends over an array of fields such as health, environment, agriculture, food and beverages, genetics, biotechnology and other sciences. (The Hindu Newspaper Opportunities, 30-11-2011.)

We must admit that the physicians of yore in Unani Medicine had natural inclination towards research had the attributes of a scientist of the time such as exceptional analytical skills accompanied by perseverance and tenacity to over come odds and propensity to work hard.

I hope the researchers in the subject of geriatrics will get benefits from the drugs and foods revealed in this book and new compounds will come into light by working on the exploration and research of Unani drugs cited here which will contribute for innovation of new anti oxidant drugs that will help retard the pace of ageing. We should try to be more productive, focused, intuitive, analytical and creative.

#### **Acknowledgement:**

I am grateful to the Director General, CCRAS, New Delhi and Director, National Institute of Indian Medical Heritage (CCRAS), Hyderabad for creating good working environment in the institute where our latent capacities through innovation and excellence could flower, and also for providing the facilities for printing the original Arabic text of the Mss along with English translation the first time ever.

Thanks are also due to the Director of A. P. Government Oriental Manuscript Library and Research Institute, Hyderabad and research officer there who has given me access to the manuscript of *Ain Al Hayat*. In the last but not the least many thanks to our erudite inspirational figure Prof. Syed Zillur Rahman who always kept motivating me, his Urdu translation of *Ain Al Hayat* helped me a lot in this work.

#### REFERENCES —

- Manuscript of Ain-Al-Hayat available at A. P. Government Oriental Manuscript Library and Research Institute, Hyderabad, India with Accession No. 8882 and serial no 226
- Book of Ain-Al-Hayat, 2009, printed by Ibn Sina Academy of Medieval Medicine and Sciences (IAMMS), Aligarh, U.P., India

## The Curing Power of the Old Thermal Spring Mentioned in Murad Emrî Efendi's "Bursa's Natural Thermal Springs"

#### İbrahim İmran ÖZTAHTALI\*, Gülay DURMAZ\*\*

- \*Dr,Uludağ Üniversity, Faculty of Arts and Sciences, Department of Turkish Language and Literature, Bursa, Turkey. e-mail: iboz@uludag.edu.tr
- \*\*Dr,Uludağ Üniversity, Faculty of Arts and Sciences, Department of Turkish Language and Literature, Bursa, Turkey. e-mail: cavdurel@yahoo.com

#### **Summary**

One of the most famous characters of the 19th century Bursa, Murad Emrî Efendi is known for being the first journalist in Bursa. Except for his journalist side he also had a fondness for education and books and also his typographer identity which had a great contribution to the cultural life of Bursa. Both his scientific articles and brochures he individually wrote and printed in his newspapers are remarkable. The scope of this article of ours is the "Bursa's Thermal Springs" book which was firstly published as a consecutive narrative and printed in Matbaa-i Emrî on various dates mentioning the use of the curing power of The Old Thermal Spring for some diseases.

Key Words: Murad Emrî Efendi, Old Thermal Spring, Bursa.

#### Introduction

Murad Emrî Efendi born in 1880 in Larissa [Yenişehir Fenar] now within the borders of Greece moved to Bursa with his family in 1882 after the 1878 Berlin treaty. Despite his fondness for reading and books Murad Emrî Efendi didn't have the chance to get a regular education although he wanted it very much. He tried to compensate his lack of education through reading and writing in his personal library which had thousands of books. His enterprises in education after he moved to Bursa reveal themselves as the compensation of his lack of education. As a versatile intellectual, Murad Emrî Efendi built a library named Kütüphâne-i Emrî to serve the people of Bursa. Not long after he founded Kitaphane-i Emrî a modern book shop which later became an important part of the cultural life in Bursa by getting together the newly published books in İstanbul rapidly with the readers in Bursa..



Figure 1: Logo of Matbaa-i Emrî

Emrî Efendi's emigration to Bursa started a new era for both himself and 19<sup>th</sup> century Bursa. Murad Emrî Efendi started his journalism career with a children's newspaper called Fevaid which he had printed in the Hüdavendigâr printing house.<sup>2</sup> This step gave Murad Emrî Efendi the first civilian

journalist title. However Murad Emrî Efendi's most important venture was Matbaa-i Emrî. After Ferâizcizade printing house the second private printing house was founded by Murad Emrî Efendi. Later he printed the first newspaper "Bursa" and the first economy magazine "Sanayi" in his printing house and presented them to the cultural life of Bursa.<sup>3</sup>

Murad Emrî Efendi a printing house owner and a science and literature enthusiast says that his only aim was to contribute to education and science.4 Matbaa-i Emrî, has become a very important part of this contribution. Emrî Efendi wrote an introductory and printed all the manuscripts in his library which were on the brink of disappearance and prevented them from vanishing forever and thus became an editor as well. He also printed many books and brochures which he thought would contribute to the cultural life in Bursa. Murad Emrî Efendi became an important face of the 19th century Bursa's cultural life. In his introduction he wrote in the first issue of the Bursa newspaper he noted that the primary purpose of journalism is to enlighten the community. Accordingly with what he said he allowed many scientific articles both in Bursa newspaper and Fevaid. One of these articles published in the "Fünun" section of the Bursa newspaper on 20th December 1892 is the "Bursa's Thermal Springs" which was published one chapter at a time. In the 100th issue of the Bursa newspaper

Emrî Efendi announced that this article was published into a book

After being published as a scientific article Bursa's Thermal Springs was printed as a book in 1308 in Matbaa-i Emrî'de. The inner cover includes this information: "Was printed into a book for the first time after being published chapter by chapter in Bursa newspaper." The author and the publisher of the book Murad Emrî, is in Bursa Çarşı-yı kebir, in Temürkapu, in Geyve Inn Matbaa-i Emrî 1308"

There is the preface written by Emrî Efendi following the informative in the inner cover. The reason for writing the book follows the prayer for the well being of the Sultan:

"After our article mentioning thermal springs we would like to write about the thermal springs in Bursa, a god given gift to our city, we consider them beneficious for everyone and as important as health, in doing so our scientific article named Thermal Springs of Bursa based on the statements of a doctor named Professor Bernar was created." After some general information on healthcare: "Healthcare is a reliable science which could also be based on religious sciences. Health is a blessing which we only value it enough when we lose it." is written. The preface is concluded as follows: "It is known that thermal springs in Bursa cure many illnesses. This is why getting information about thermal springs is important in every aspect. Thus we've especially written this article for people coming to our city looking for a cure.




Figure 2: Old Thermal Spring of Bursa

It would be a great success for us if this article that we wrote for everyone to benefit, makes some treatments easier with the comments of various doctors." The epilogue [Hatime] section also includes a list of places to visit for people coming from other cities. When preparing this research we abided by the original text and tried to make it more suitable for the modern language. We added the original reading in the footnotes and the original text written in the old language at the end of our research.

The 110th issue of the Bursa newspaper mentions the book as follows: "The book named Bursa's Thermal Springs made several publications after being published in our news paper chapter by chapter. This book is beneficial for people coming to the thermal springs. The articles included in the book are as follows:

- 1. The analysis, benefits of the chemicals in the springs and which illnesses they cure.
- 2. Important rules that people entering the springs must obey.



Document 1: Book of Bursa's Thermal Springs

- 3. The temperature of the springs, the exposure time, which season and time is more useful and how many times a day it can be used.
- 4. The order when entering the spring, sanitary methods and many new information.

In the book the illnesses cured by the springs are defined by a doctor named Hâzık and the price is 5 kurush."

The book named "Bursa's Thermal Springs" was very popular at the time and undoubtedly contributed to the thermal spring tourism. The book was written almost as a guide book for people visiting Bursa.

The book includes detailed information on the use of the springs and which illnesses they cure:

#### "The benefits of the springs and an example"

Roads, bridges and railways have increased the communication among the people and the people world have become like the members of a family, this is how everybody speaks of the benefits of thermal springs in Bursa, a city close to our capital city Istanbul. In fact many people don't know exactly how the springs help curing illnesses and some have been cured coincidentally after using the springs. It can also not be denied that some people have been worse after using the springs because of the lack of knowledge in how to use the spring properly and. We must almost say that this issue results from a lack of knowledge of the chemical effects and ingredients of the thermal springs.

The curing power of the springs has both been experienced and carried forward and reported. This is why many illnesses are either cured or got better thanks to the thermal springs and god's will.

#### The benefits of the Old Thermal Spring

The illnesses cured by the Old Spring are the equivalent of the ones cured by the "Teblenc" (?) Spring The water of this spring has an obvious curing effect on dermal diseases, all the possible stone formations in the chest and abdomen area and on organ diseases, to the womb and neighboring organs, self appearing illnesses, mental illnesses caused by the damaged nerve cells and other cells related in the process. Generally the spring water is good for the infected swellings appearing in the liver, spleen, neck, the groin and the circulatory system. Other illnesses: Thermal spring water is also very useful for the inaction and looseness of the thin tissues forming the arteries, capillary vessels and the biliary tract and also the blood blisters and circulation problems caused by the stiffness in the vessels mentioned before. It is also experienced that even depression patients and patients with clogged wombs benefit from the thermal springs. This spring also completely cures pain caused by a shrunk bladder.

Also nerve tension and shrinkage, excretory system problems caused by hemorrhoids; all genital sicknesses are cured by this spring. It cures all the inconvenience and pain women experience during their periods. This spring is also very useful for women who lose their reproductivity during the monthly periods. It is seen that many infertile women have given birth to babies thanks to this thermal spring. Apart from this the spring prevents or stops the growth of any myomas appearing in the womb or ovaries of women. It has been observed and proven that the body is ridden of illnesses especially caused by the nervous system.

Thus the spring prevents the discharge of the sticky, consistent and irritating liquid out of the womb which is caused by the looseness of the womb or irregular menstruation and other circulatory problems when it is used appropriately. It has been experienced various times that the spring cures continuous diarrhea caused by exposure to cold and repeating pain, looseness and irritation in organs related to the dorsum which cause back pain and also hemorrhoid pain. Also patients with erectile dysfunction caused by an illness or excessive use benefit from the spring and regain their health, sexual drive and sexual potency thanks to the spring. It helps the vessels to absorb the digested materials. Also facilitates the special blood vessels that gradually absorb and alter the white colored gastric fluid discharged during digestion and channel it to the vena. It regulates the excretory system. Increases sex appeal, improves sexual life by supplying strength and integrity and increased sperm discharge at the end of the sexual intercourse.

The spring mentioned cures nine different types of illnesses together with the ones we mentioned above it is necessary to use the spring for every illness mentioned.

#### First Type:

It is such an illness that affects the intestines, livery spleen, vena, pancreatic gland, intestinal gland and all of the digestive system. The damaging of the thin flesh that covers the inner cavities of the body, digestive disorder, and related sicknesses, vomiting and circulatory problems caused by the vena and diseases like these are cured in the spring.

It helps the circulatory system to work efficiently, helps the digested food to be absorbed by the veins and cures looseness and weakness of the veins. Stops the pain in the mammary ducts of women and eliminates the reason for fatigue and exhaustion. It also cure hemorrhoids the problem usually people with a sedentary life have caused by spending most of the time sitting alone.

#### **Second Type:**

These types of illnesses are usually known to be female specific. Reasons: It would be correct to say that the woman's womb consists of two ovaries and fallopian tubes and for men it is called the prostate.

The spring has a relieving effect on the irritation of the glands mentioned above and the urinary canal. Also good for back, groin and pelvis pains that women experience due to irregular menstruation; headaches appearing with various symptoms, palpitation, artery shrinkage, absence of mind and breathing difficulties that interrupt the blood

circulation and cause illnesses which effect all the inner organs at the same time. Apart from these it is good for gonorrhea and the color of the skin. Women losing their fertility early under normal circumstances lose their fertility after a certain age. The spring is also useful for the prevention of cysts in the bladder, urinary organs and prostate glands, incontinence, anuria and the relief of resulting pain and also for patients suffering infertility before the expected period.

#### Third Type:

It is necessary to use the springs in the early stages of excess growth on or around the genital organs. Also this spring helps relieve the stiffness in the ovaries and the prostate and also the twisting feeling in the tissues covering the ovary canals or the mentioned organ tissues. The depression caused by these illnesses causes swelling around the body and the genital organs and may even cause repetition of generally observed illnesses.

#### Forth Type:

Infertility, either caused by a malfunctioning womb or other reasons such as the looseness or the blisters on the neighboring organs resulting in discharge of fluids.

#### Fifth Type:

[Filbeyt (?)] meaning and [nejüvlü sebt (?)] named illnesses causing repeating oedema, myoma in the lower body and also headaches and poor or increased vision and eye irritations and osteolysis are classified in this type.

#### Sixth Type:

It is an illness causing to decay the tissues (veins) gets infected and stink which the Arabian doctors called milk disease. Also the infected blood accumulating among the cells whose unity is damaged causing slightly salty mucus. Patients with these symptoms should use the Old Thermal Spring.

#### **Seventh Type:**

An illness causing hair loss and occur when recovering from major illnesses nahreş (?) Patients suffering from mucus accumulation and long term hair loss may use and benefit from the spring.

#### **Eighth Type:**

It is an incurable illness of the throat caused by tension in the nerves. People call it as dry coughing. And it is the incurable infection of the throat [tazyin-i renenin].

#### Ninth Type:


These are eye related illnesses like pain in the eyes old wounds in the eye lids that have become tumourus infections. Again the accumulation of aqueous humor in the eye lids with blood and other mucus fluids which cause slight stains on the cornea and may be loss of vision in the future. Also ear related illnesses causing infectious ear pain, the looseness of the eardrum resulting in partial hearing loss. As for the nose partial or complete loss of smelling may be listed.


Other thermal springs located in çekirge: Buyu Güzel, Vânî, Çekirge, Yeni Han and almost every household has got a private thermal spring and they completely resemble the Old Thermal Spring, thus they are especially more generous and useful for curing illnesses women suffer from.

#### Conclusion

Therefore the nature is being used in many ways as treatment for thousands of years. One of these which have an important role in Turkish culture is the thermal springs. Bursa is especially famous for thermal springs used for medical treatment. The most famous of the springs are: Old Thermal Spring, New Thermal Spring, Kükürtlü Thermal Spring and Karamustafa Thermal Spring. These springs have been used to cure dermal illnesses, infertility, gynecological diseases, eye related illnesses, and sexual illnesses for centuries. In 19th century Bursa the Old Thermal Spring has been used as a supplementary treatment for: inner organ illnesses, pox, gynecological diseases, myoma and swelling around genital organs, treatment of infectious fistula and wounds, salty mucus treatment following the recovery of major illnesses, eye illnesses, respiratory illnesses, hemorrhoids and back pain, erectile dysfunction and pain resulting from shrunk bladder.

**Original Text:** 





#### REFERENCES —

#### (Endnotes)

- Bursa Encyclopedia, Murad Emrî article by: Yılmaz AKKILIÇ, BURFED Publications No 3, Bursa 2002, pg.644; İbnülemin Mahmut Kemal İNAL, Last Century Turkish Poets, Dergâh Publications, C.I, İstanbul 1988, pg.315; Raif KAPLANOĞLU, Poets, Writers and celebrities of Bursa encyclopedia, Eurasia Entongraphy Foundation No:5, İstanbul 1998, pg. 129; Mehmed Nâil TUMAN, Tuhfe-i Nâilî, Divan Şairlerinin Muhtasar Biyografileri, prep.Cemal KURNAZ-Mustafa TATCI, Bizim Büro Publications, pg. 60, no: 216, Ankara 200.
- İbrahim İmran ÖZTAHTALI, Bursalı Murad Emrî Efendi and his collected poems, Gazi University Social Sciences Institute, un published doctoral thesis, Ankara 2010, pg.18.
- Mülazım Abdülkadir, Bursa History Guide, prep.:Mehmet Fatif BİRGÜL-Levent Ali ÇANAKLI, Bursa Special Provincial Administration, İstanbul 2008, pg. 203.
- 4. Favâid, Mukaddime, pg. 2.
- 5. The doctor mentioned, Hâzık: is Dr. Bernar.

## Hijamat (Cupping therapy) and Gynaecological Diseases-a Review

#### \*Arshiya SULTANA

Lecturer, Dept. of Amraze Niswan wa Ilmul Qabalat National Institute of Unani Medicine, Bangalore - Karnataka (India) e-mail: drarshiya@yahoo.com

#### Khaleeq ur RAHMAN

Reader, Dept. of Ilmul Advia, H.M.S Unani Medical College, Tumkur, Karnataka (India)

#### - Summary ·

Unani medicine is a holistic medicine, which aims not only to correct the present disturbances but also to make the individual emerge after recovery with a greater power of resistance to future disturbances. The management of any disease depends on the cause, aggravating factors, pathogenesis, pathology, and clinical manifestations. The principle of treatment is elimination of the cause, normalization of humours and of tissues/organs. The mode of treatment is by Ilaj bil Ghiza, Ilaj bit Tadbeer, Ilaj bil Advia and Ilaj bil Yad. Hijamat is one of the Ilaj bit Tadbeer (Unani regimental therapies) used for local evacuation or shunting of morbid humours. In this therapy, cups are applied to the surface of the skin through negative pressure created by the vacuum. Hijamat bila Shurt (Dry cupping) works on the principle of Imalae Mawaad (Shunting) that shunts away the morbid matter responsible for disease from the affected place, whereas Hijamat bil Shurt (Wet cupping) get rids of the morbid matter from the affected side by letting down the sufficient quantity of morbid Akhlat and this procedure is known as Tanqiyae Mawaad.. The clinical trials on practice of cupping therapy in different pain conditions and other general diseases are documented. Though, the classical texts are enriched with practice of hijamat in different gynaecological diseases, it is not in regular use, and moreover clinical trials are not documented. Thus, it need of the hour to evaluate the clinical effectiveness of hijamat in gynaecological diseases in the light of classical literature.

Key Words: Unani Medicine; Cupping; Hijamat; Gynaecological diseases

#### **Introduction:**

Unani medicine is a holistic medicine taking into account of patient's physical, mental, and social conditions in the treatment of illness. The basic philosophy of the Unani system is that the body is composed of matter and spirit. Human body is taken as a whole, since a harmonious life is possible only when there is a proper balance between the physical and spiritual functions. It aims not only to correct the present disturbances but also to make the individual emerge after recovery with a greater power of resistance to future disturbances. In the Unani medicine, great emphasis is laid on the human nature called, 'Tabaiyat' and the physician is advised to activate and follow this power and not to antagonize it.

Buqrat (Hippocrates), the great Greek philosopher and physician (460 to 377 BCE) was the first, to relieve medicine from the grip of fallacy and enchantment and gave it the status of science. <sup>1</sup> The theoretical frame work of *Unani* system of medicine is based on his teachings. According

to him nature heals and physician is only the nature's assistant. His chief contribution to medical dominion is the humoural theory. This theory presupposes the presence of four humours in the human body: Dam (blood), Balgham (phlegm), Safra (yellow bile) and Sauda (black bile). These humours were assigned temperaments—blood is hot and moist, phlegm is cold and moist, yellow bile is hot and dry and black bile is cold and dry. Thus, the temperaments of a person is expressed according to the preponderance of the humour i.e. blood, phlegm, yellow and black bile in them. Every person is supposed to have the unique humoural constitution, which represents his/her healthy state. 1 Alteration and imbalance of humours cause diseases. Tabaiyat (nature of the body) spontaneously removes the morbid matter through the process of sweating, urination or defecation and maintains homeostasis of the body. When Quwwate Mudabbire Badan 2,3 (the power of body responsible to maintain health) fails to eliminate the cause, quantitative or qualitative derangement in normal equilibrium of Akhlat (humours) occurs in the body. These abnormal

humours lead to pathological changes in the tissues at the affected site of the body and show signs of clinical manifestations. <sup>2</sup>

In *Unani* system of medicine management of any disease depends on the cause, aggravating factors, pathogenesis, pathology, and clinical manifestations. The principle of treatment is elimination of the cause, and normalization of humours and of tissues/organs. The mode of treatment is by *Ilaj bil Ghiza* (diet therapy), *Ilaj bit Tadbeer* (regimental therapy), *Ilaj bil Advia* (pharmacotherapy) and *Ilaj bil Yad* (surgery). <sup>3</sup> *Hijamat* is one such therapy, which comes under various regimental therapies used for local evacuation or shunting of morbid humours. In this therapy, cups are applied to the surface of the skin through negative pressure created by the vacuum. <sup>4</sup>

#### Hijamat (Cupping):

Cupping in Arabic is known as "Hijamah" which literary means "sucking". <sup>5</sup> It is an ancient method of treatment that has been used in the treatment and cure of a broad range of diseases viz., hypertension, migraine, anxiety, menorrhagia, dysmenorrhoea, rheumatic conditions ranging from arthritis, sciatica, back pain etc. <sup>4,6</sup> The aim of cupping is to extract morbid matter that is believed to be harmful for the body, which in turn rids the body of potential harm from symptoms leading to a reduction in well being.

Cups can be applied to any part of the body where the skin surface is level, smooth and fleshy enough to permit a firm air seal. These parts include the neck, temples, forehead, back, chest, abdomen, hips, buttocks, thighs, knees, and calves. <sup>7</sup>

Cupping therapy is a very ancient and practiced world-wide that spanned from East to West. In the primitive shamanistic societies there were certain shamans who specialized in the sucking out of illness and infirmity from the body. <sup>8</sup> Cupping practice dates from as early as 3000 B.C. The earliest record of cupping is in Ebers Papyrus, one of the oldest medical texts in the world. In Ebers Papyrus, it is described that cupping was used to remove foreign matter from the body. <sup>9</sup>The Chinese has been practicing the art of cupping for at least three thousand years. The method was described in the book "A Handbook of Prescriptions for Emergencies", in which the cups were actually animal horns, used for draining pustules. As a result of using horns, cupping has also been known as "jiaofa" or the horn technique. <sup>10, 11</sup>

In ancient Greece, Buqrat (Hippocrates) used cupping for internal diseases and structural problems. It was used to remove the excessive blood from organism; scarification was thus often used in conjunction with cups. <sup>9</sup>He also advocated application of cups below the breast in menorrhagia. <sup>1</sup> Both Buqrat and Jalinoos (Galen) were strong advocates and users of cupping therapy. Samuel Bayfield (1839) wrote, "Hippocrates was a minute observer, and has left us some striking remarks on the shape and application of the cups. He recommends that they should be small in diameter, conical in shape and light in weight even when the disease for which they are applied is deeply seated". Hippocrates recommended cupping for the treatment of angina, menstrual and other disorders. <sup>10,12</sup> This therapy in multiple forms extended into medicine in Asian and European civilizations.

Cupping therapy was passed on to the Muslim Arabs and Persians from the ancient Greeks and Romans, through Alexandrians. As stated in many *Hadith*, the Prophet Mohammed (PBUH) permitted and strongly recommended the use of cupping. Anas Ibn Maalik (may Allah be pleased with him) reported that the Messenger (PBUH) said, "Indeed the best of remedies you have is cupping..." [Saheeh al- Bukhaaree]. <sup>10, 13</sup> Ibn Abbaas reported that the Prophet (PBUH) said: "Healing is to be found in three things: drinking honey, the knife of the cupper, and cauterization of fire." (Reported by al-Bukhaari, 10/136). <sup>14</sup>

#### **How Cupping Therapy Works:**

Unani physicians thought that the proper and timely evacuation of wastes from the body forms an important aspect of hygiene. Whether it is constipation, urinary retention, or even suppressed menses, the undue retention of anything is a major cause of morbidity and diseases and hence, should be expelled. The functioning of the vital organs at the body's core can get obstructed by toxin, morbid humours and other congested offending matter that can harm the body and lead to the vast majority of diseases. Hence, the body tries to peripheralise such morbid matter/humours by sending them to the surface of the body in the form of cysts, boils or eruptions. Cupping is one of the Unani regimental therapies that activates this peripheralization and relieves pathogenic congestion to the internal organs, thus averting or preventing more serious disorders. The suction applied by cupping sucks out and improves the eliminative functions. It evacuates the waste from the organism by improving the circulation of blood, lymph and other vital fluids. It leads to the breaking up and dispersing of blockages and congestions in the flow of the vital force, offending waste matter, toxins and morbid humours. 8 In addition, cupping also disperses pathogenic heat and inflammation by bringing them to the surface for release. Pathogenic heat and toxins can fester and eat away the organism when they're submerged and under

pressure, but they find release at the surface. Cupping can even be instrumental in mitigating or relieving fevers in the acute crisis stage, and reducing the putrefaction of blood and other humors, a common cause of fevers.

Hijamat bila Shurt (dry cupping) shunts/diverts away the morbid Akhlat responsible for disease from the affected place. This process is a kind of Imalae Mawaad (shunting/diversion of morbid material). 7, 15

Hijamat bil Shurt (wet cupping) gets rid of the morbid matter from the affected side by letting down the sufficient quantity of morbid Akhlat. This practice is a type of Tanqiyae Mawaad thereby, relieving pain and inflammation and stimulating the organs. <sup>7</sup>

When dominant *Khilt* (humour) is on the external body surface, this can be evacuated through *Hijamat*. If dominant abnormal humour is in the internal body or both internal and external, then it is removed through *Fasd* (venesection). *Alaq* (Leech) is applied when morbid matter is in between internal and external body. <sup>10, 16</sup> The use of wet cupping serves as a substitute for *Fasd* in which larger quantities of blood are let out. <sup>11</sup>

Acupuncture and Acupressure utilize suction and stimulation of points to attain the desired results. <sup>6</sup> Cupping therapy also involves suction and blood letting, thereby the principle of both is considered to be similar.

The innovation of Acupressure and Acupuncture analgesia in Chinese Traditional Medicine has proved that they can elicit the release of morphine like substances (endorphins), serotonin or cortisol, which can ultimately lead to a pain relief and alter the physiological status of the individual. These procedures are being utilized and proven useful in pain and addictive management. Acupuncture and acupressure work at biological level by stimulating or activating the immune system, encephalin secretion, neurotransmitter release, vasoconstriction and dilatation. They also stimulate the gates for pain in the CNS, which interprets pain sensation. Acupoint stimulation can lead to the pain gates to be overwhelmed by increasing frequency of impulses, thereby ultimately leading to closure of the gates and hence, relieve or reduces pain. 6 Cupping therapy is also proposed as an effective treatment for pain and has been given similarities with acupuncture and acupressure theory..

#### Types of Hijamat (Cupping)

On the basis of blood letting:

1. *Hijamat bil Shurt* (cupping with scarification or wet cupping)

2. *Hijamat bila Shurt* (cupping without scarification or dry cupping). <sup>10, 17</sup> It is further divided into *Hijamat Nariya* (cupping with fire) and *Hijamat Ghair Nariya* (cupping without fire) <sup>10, 16</sup>

In wet cupping or scarification with application of cups, involves first making an incision on the skin, then applying the suction cups to suck out small amounts of blood, whereas in dry cupping, cups are applied without incision to pulls the local underlying tissue up into cups.

## Indications of *Hijamat bila Shurt* (Dry Cupping):

- To direct the flow of matter in the opposite direction, e.g. cupping below the breast for checking menstrual bleeding. 11, 16
- To draw inflammation away from deep parts towards the surface and make it more accessible to medicine. 7,16,18
- To divert inflammation from an important organ to a less important one. 16, 18
- To infuse warmth and blood into an affected organ and to dispel humours from it. <sup>16, 18</sup>
- To allay pain. e.g. applied over the umbilicus to relieves violent colic and abdominal flatulence, congestive dysmenorrhoea especially in young women etc. 16, 19
- It is beneficial for intestines and various menstrual disturbances <sup>16, 19</sup>
- Dry cupping is used for restoring organs to its original position for example in inguinal hernia. 16, 19
- Dry cupping is used in various diseases like excessive menstrual bleeding, removal of deep swelling, sciatica, piles, hydrocoele, gout, renal calculi, epistaxis, etc.<sup>4, 16</sup>

Method: In dry cupping, the classical method for creating suction in the cups is with fire. Hold a cotton ball that is soaked in olive oil with a forceps. Ignite the cotton ball and whisk it quickly inside the cup right before placing it on the skin at the desired location, which is to be cleaned with spirit. It creates a powerful suction. The vacuum created by the lack of oxygen anchors the cup to the skin and pulls it upward inside of the glass jar as the air inside the jar cools. The cups may be applied for 15 minutes or until the site under the cups begins to appear reddish. After 15 minutes, press the skin around the edges of the cup to remove it. When air enters from outside, the cup will fall off by itself. <sup>9</sup>A piece of linen or sponge soaked in warm water should be packed around it to reduce swelling and easy removal. <sup>18</sup>

In recent years, more sophisticated suction methods have been developed. Some cups have spherical rubber tops that can be squeezed to create suction. Other cups come with a special suction pump that pumps out the air to create an even more powerful vacuum. <sup>8, 11</sup> The improved plastic cup for cupping therapy is easier to handle and safer to use. The cups are available in different sets of large, medium and small sizes. The choice of size depends on the site and location of the affected area as well as the condition of the patient. Smaller cups should be used for older, weaker patients and children; larger ones for patients of robust constitution. The sized of cups usually available in the market are cup no.1: 5.8cm; cup no.2: 5cm; cup no.3: 4.2cm; cup no.4: 3.5cm; cup no.5: 2.6cm; and cup no.6: 2.2cm in diameter excluding rim. (Fig 1)

#### Hijamat bil Shurt (Wet Cupping):

*Shurt* word literally means 'scarification' or 'giving incision'. It is also called as *pachna lagana*. Both wet cupping and venesection were originally used as a prophylactic measures. This type of cupping produces weakness and debility of the treated area. <sup>18</sup>

*Hijamat bil Shurt* is better than any other method of elimination because, it acts only in the organ to which it is applied. Unlike any other mode of elimination, it does not produce any loss of vital fluids, does not affect vital organs and thus produces no serious disturbances. In wet cupping scarifications are made deep enough to draw blood from the deeper parts. <sup>10, 18</sup>

*Hijamat bil Shurt* is of two types, *Zaroori* (essential) and *Akhtiyari* (intentionally). The essential type of wet cupping is done whenever, it is necessary, whereas in *Hijamat Akhtiyari* following conditions should be kept in mind. <sup>16</sup>



Fig. 1: Set of 12 cups of different size

#### Conditions and Time of Wet Cupping:

- *Unani* Physicians mentioned that *Hijamat bil Shurt* is not conceded at the beginning of the lunar month because the humours are then congested and difficult to move. It is the best to carry out at about the middle of the month when, because of full moon, there is marked agitation and activity of humours. The sixteenth and seventeenth days of the lunar month are best. <sup>7, 15, 16</sup>
- The best time of cupping is the afternoon i.e., the three hours after sunrise is the best time to apply the cups. <sup>7,16,18</sup>
- Foods should be served after one hour of the treatment. <sup>7, 16, 18</sup>
- It should be done in summers, because in summer matters are in liquid state, and due to heat they are drawn towards external surface of the body hence, evacuation of matter becomes easy. <sup>10, 16</sup>.
- It should be done on those persons having thin blood; if blood is thick deep scarification is needed, which will result in much pain and weakness.<sup>7, 16</sup>
- If a person is not able to tolerate wet cupping then leeching is to be applied. <sup>15</sup>
- It should be done after resting for at least an hour or so after the bath if blood is thick.<sup>16</sup>

#### **Contraindications:**

- It should not be done on persons under 2 years or over 60 years of age. <sup>15, 16</sup>
- Cupping is less effective in heavy, and thick skinned person. 18
- Wet cupping should never be done after taking a bath except those having thick blood. Because just after bath the skin becomes thick so for the removal of the blood we have to scarify deeply and this will cause much pain and weakness. <sup>15, 16</sup>
- It should not be done just after sexual intercourse. 16
- It should not be done after heavy work or exercises, because of this metabolism of matter increases, hence chances of weakness of vital energy also increases.
- Cupping should not be applied on bony prominences, sites prone to cramps, <sup>7, 18</sup> inflamed skin, varicose veins or much hair growth and lymph nodes.
- It should be not applied in cases of high fever and convulsions.
- It is also contraindicated in easy bleeding disorders and during pregnancy on lower back, and abdominal area.

### Essential Points to be remembered in Hijamat bil Shurt (Wet Cupping):

- 1. Extent of scarification: According to the consistency of the matter, the number and depth of scarification differs; for example when the quantity is more and consistency thick then the number and depth of scarification (incision) will be more and vice versa. 10, 16
- 2. Organs should be massaged with great force before scarification and dry cupping should be applied several times; subsequently the matter, which we want to eliminate, gets attracted towards that side. <sup>10, 16</sup>
- 3. Excess intake of food is avoided after scarification, because the immune system of body will be active in alleviating pain caused by the wound, and will be unable to concentrate more on the digestion of the food taken in excess; because of this, most of the food content will get transformed into wastes of the body, so food should be given after one hour of cupping. [10, 16]
- 4. Bilious person should be treated with seeds or juice of pomegranate, which is sweetened with sugar or lettuce served with vinegar. <sup>7</sup>
- 5. The use of wet cupping serves as a substitute for venesection, in which larger quantities of blood are let out. 18

## Indication of *Hijamat* in Gynaecological Diseases:

Though, the classical texts are enriched with the practice of *Hijamat* in various gynaecological diseases, but it is not in regular use. Moreover, till date none of the clinical trials have been documented to prove the efficacy of *hijamat* in gynaecological diseases.

In this review, uses of Hijamat in various gynaecological diseases have been mentioned so, that knowledge can be updated.

**Busoor Farj** (Vulval Eruption): Ismail Jurjani was of opinion that dry cupping should be applied on the lower back in *Busoor Farj*. <sup>19</sup>

*Nutue Rehm* (Uterine Prolapse): Ismail Jurjani mentioned that dry cupping applied on low back and buttock is beneficial in female genital prolapse. He also advocated dry cupping below the umbilicus or breast as it helps to ascend the prolapse organ. Inhalation of aroma along with cupping is also beneficial in this condition. <sup>19</sup>

Ibn Sina also had the same belief that dry cupping is to be applied below the umbilicus and on the back along with inhalation of aromatic drugs at the same time, as it



Fig. 2: Application of cups below the umbilicus in dysmenorrhea

helps the uterus to ascent to its right position within three days. <sup>7</sup>

Razi was of view that dry cupping should be applied for longer period in uterine prolapse since, it is a chronic disorder; consequently the organ can ascend up. <sup>20</sup>

Akbar Arzani mentioned in *Nutue Rehm*, that dry cupping is more beneficial if applied below the umbilicus and breast. <sup>21</sup>

*Melane Rehm* (Displacement of Uterus): Razi says that to bring posteriorly displaced uterus anteriorly, dry cupping should be applied anteriorly.<sup>20</sup>

*Usre Tams* (Dysmenorrhoea): According to Razi in *Usre Tams*, fire cupping is to be applied on suprapubic or infra umbilical area along with *Mubarrid Riyah Zimad*. <sup>19</sup> (Fig 2) Ibn Sina was also of the same opinion.<sup>7</sup>

It is hypothesized that exercise improves dysmenorrhoea by shunting of blood flow away from the viscera, which results in less congestion in the pelvic area, suppresses the prostaglandins and promotes release of beta endorphins providing endogenous analgesia.<sup>18</sup> According to *Unani* physicians the effect of relieving the menstrual pain by applying the cups below the umbilicus, works on the principle of *Imalae Mawad*, which also means shunting of morbid humours/blood away from the uterus.<sup>18</sup>

Secondly, it is also mentioned that  $A\beta$  sensory fibres from the peripheral tactile receptors can depress the transmission of pain signals. This effect presumably results from local lateral inhibition in the spinal cord that why such simple maneuvering as rubbing the skin near painful areas

is often effective in relieving pain. It probably explains why liniments are often useful for relief of pain. This mechanism psychogenic excitation of the central analgesia system probably also forms the basis of pain relief by acupuncture. <sup>21</sup> The same effect can be suggested while applying and creating suction by vacuum in dry cupping

Ehtebas Tams (Amenorrhoea): Ismail Jurjani writes that in Ehtebas Tams, wet cupping is applied laterally on calf approximately 4 inch from the Shataaling. Before applying cups the patient is advised to enter in hammam (bath) and pour warm water on legs then be asked to walk. Then dry cupping is to be applied for three times followed by wet cupping. (Fig 3) At the time of wet cupping the patient is advised to keep the legs firm on the floor, when blood start to flow. This type of cupping is not only useful in amenorrhea but can be used in epilepsy, melancholia, skin diseases and sciatica. He was also of the view that if Ehtebas Tams is caused by Farbahi (obesity) or Ifraat wa Ghilzat Khoon (increase in viscosity of blood) or Mizaj Barid (cold temperament), wet cupping is to be applied on ventral part of the leg. (Fig 3) It should be applied two days before menses so that both type of Istafragh (eliminating methods) will not be mixed. On first day, cups are to be applied on the one leg and on next day it is applied on the other leg. Sometime Fasd (venesection) of saphenous vein is also useful. Legs are to be tied strongly with bandage till Shataaling. To induce menstruation, Lateef and Garam (hot) drugs are given near expected date of menstruation. 19 Ibn Sina and Akbar

Arzani had the same view. <sup>7, 22</sup> Ibn Sina advised *Hijamat bil Shurt* on *Kaab* (calf muscle) especially in obese women. <sup>7</sup>

Figure 3, 4 and 5 shows the procedure of wet cupping.

Razi mentioned that to induce menstruation, *Fasd* of saphenous vein and blood letting should be applied on one leg before expected day of menses and repeated the same procedure on other leg on next day. Since, it expels less quantity of blood, *Mudir Tams* (emmenagogue) drugs are also used. In his opinion, *Abhal (Juniperus communis* Linn) and *Mishktaramasee* (*Mentha arvensis*) are very powerful *Mudir Tams* drugs. <sup>20</sup>

Hijamat bila Shurt in Kasrate Tams (Menorrhagia): Hippocrates in his aphorism writes that menorrhagia treatment consists of applying cupping to the breasts. <sup>1</sup> Ibn Sina mentioned that in Kasrate Tams, cups are to be applied below the breasts along the line of vessel that runs to the uterus and then sucks. Cups should be big. This will stop the menstrual bleeding immediately. Menstrual bleeding will be stopped by this treatment and if it does not work then cups can be applied between the buttocks. <sup>7</sup>

Razi was of the opinion that to stop excessive menstrual flow, cups should be applied below the breasts as the vessel from the uterus reaches here. He also said that big cups are to be applied as the uterus is having *Musharikat* (especial connection) with the breasts. <sup>20</sup> Majoosi, Ibn Rushd, Akbar Arzani and Ismail Jurjani also had the same conviction as Razi. <sup>19, 20, 22, 23, 24</sup> Ismail jurjani also advised *Fasd Baseleq* 

Hijamat bil shurt (wet cupping) in amenorrhoea





Fig. 3: Application of dry cupping; (b) Multiple small incisions on area were dry cupping on calf






Fig. 4: Application of incised area; (d) Collection of blood in suction cup

(venesection of basilica vein) to eliminate *Madda Saudavi* (black bile) from the body. <sup>19</sup>

Masihi was of opinion that wet cupping on both buttocks is useful in menorrhagia.  $^{16}$ 

*Sailaan Rehm* (Leucorrhoea): Ismail Jurjani described that *Hijamat bila Shurt* is useful in leucorrhoea. <sup>19</sup>

*Warm Rehm* (Inflammation of the Uterus): Wet cupping on the thigh is useful in *Warm Rehm*, pain and congestion. <sup>16, 19</sup>

Hennawy (2004) mentioned that cupping therapy is useful for blood disorders, pain relief, inflammatory con-

ditions, mental and physical relaxation, varicose veins and deep tissue massage and quotes up to 50% improvement in fertility levels. <sup>6</sup>

#### **Current Use of Cupping Therapy:**

Traditional or complementary and alternative systems of medicine (TM or CAM) are very fast growing branches of medicine attracting practitioners as well as general population globally. According to WHO 65 to 80% worlds population are using traditional medicine as primary treat-





Fig. 5: (e) Collection of blood and removing of vacuum cup; (f) After removal of cup.

ment for disease. These systems of medicine are based on complex pathophysiological concepts and uses dietotherapy, regimental therapy and herbo-mineral preparations to treat different diseases. <sup>25</sup> Surveys show that approximately one third of the UK's population and slightly higher in the USA have used CAM. <sup>6</sup>

Ceo *et al* in their systemic review included 550 clinical studies published on cupping therapy between 1959 and 2008, included 73 randomized controlled trials (RCTs), 22 clinical-controlled trials, 373 case series, and 82 case reports. In 550 clinical studies, only 73 RCTs were published in the last two decades, 78.1% of these RCTs were with high risk of bias.

Niasari *et al* concluded that wet cupping may be an effective method of reducing LDL cholesterol in men and consequently may have a preventive effect against atherosclerosis.

Ludtke and his coworkers <sup>28</sup> suggested short-term effects of a single wet cupping therapy for nocturnal brachialgia paraesthetica.

Farhadi *et al* <sup>29</sup> found that in nonspecific low back pain, traditional wet-cupping care was significantly more effective in reducing body pain than usual care at 3-month follow-up with satisfactory safety and acceptance by patients

Michalsen *et al* <sup>30</sup> found that cupping therapy may be effective in relieving pain and other symptoms related to carpal tunnel syndrome (CTS); however, the efficacy of cupping in the long-term management of CTS and related mechanisms remains to be clarified.

Lee *et al* <sup>31</sup> in their systemic review included clinical trials of cupping to treat hypertension in patients. They reported that two control trials met all inclusion criteria. In one RCT study, results suggested significant effect in favour of cupping on vascular compliance and degree of vascular filling in which effectiveness of dry cupping on changes in cerebral vascular function compared with drug therapy was assessed. One uncontrolled observational study (UOS) tested wet cupping for acute hypertension and found that a one-time treatment reduced blood pressure.

Kim *et al* <sup>32</sup> in their systematic review observed seven RCTs. Two RCTs suggested significant pain reduction for cupping in low back pain compared with usual care and analgesia. Another two RCTs also showed positive effects of cupping in cancer pain and trigeminal neuralgia compared with anticancer drugs and analgesics, respectively. Two RCTs reported favorable effects of cupping on pain in brachialgia compared with usual care or heat pad. The other

RCT failed to show superior effects of cupping on pain in herpes zoster compared with anti-viral medication.

Anjum *et al* <sup>33</sup> reported in their RCT that both dry and wet cupping were effective in reducing pain, stiffness, restriction of movement, swelling in arthritis.

Bhikha<sup>34</sup> in pilot studies concluded that cupping showed potential as adjuvant therapy in the active treatment of patients with type 2 diabetes, hypertension or osteoarthritis. Cupping was also associated with an improvement in the patient's quality of life. Further studies in a larger number of patients are suggested by the results of this pilot study.

#### **Conclusions**

The above review shows that there are ample indications of use of cupping in Gynaecological disorders in classical literature and still in practice all over the world but till date the efficacy of cupping in gynecological disorders have not been proved. The diseases in which cupping was commonly employed included pain conditions, herpes zoster, cough or asthma etc. Wet cupping was used in the majority of studies, followed by other types of cupping therapy. No serious or adverse effects were reported in the studies though long term effect of cupping therapy is not known. Thus, it is high time to evaluate the clinical effect of cupping therapy in gynaecological diseases in the light of classical literature.

#### - REFERENCES —

O'Dowd MJ, Philipp EE. The History of Obstetrics and Gynaecology. New York: Parthenon publishing group; 1994:297, 302.

Tabri AHA. Firdausul Hikamat. New Delhi: Faisal Publication; 2002:26.Hamdani SKH. Usoole Tib. New Delhi: National Council for promotion of Urdu Language; 2006:39.

Akhtar J, Siddiqui M K. Utility of cupping therapy *Hijamat* in Unani medicine Indian Journal of Traditional Knowledge.2008;7(4):572-74.

Hijama. Last modified on 27 May 2010 at 09:26. Accessed on 5-7-10. http://en.wikipedia.org/wiki/Hijama

Ullah K, Younis A, Wali M. An investigation into the effect of Cupping Therapy as a treatment for Anterior Knee Pain and its potential role in Health Promotion The Internet Journal of Alternative Medicine. 2007;4(1). Last modified on Fri, 13 Feb 09.13:17:31-0600. The Internet Journal of Alternative Medicine ISSN: 1540-2584.online complementary journal. Accessed on 28-2-11

Ibn Sina. Al Qanoon. Vol. II (Translated by Husnain G). Delhi: Idara Kitabul Shifa; 2007:234, 344, 349, 406,408.

Hijama or cupping. Accessed on 13-3-11 <a href="http://www.greekmedicine.net/">http://www.greekmedicine.net/</a> therapies/Hijama\_or\_Cupping.html.

Aletra H C, Papavramidou N. Cupping: An Alternative Surgical Procedure Used by Hippocratic Physicians The Journal of Alterna-

- tive and Complementary Medicine. October 2008, 14(8): 899-902. doi:10.1089/acm.2008.0238.
- Sherwani A, Ansari AN, Shabnam A, Nikhat S. Concept of Conception and Infertility in Realm of History. Journal of the International Society for the History of Islamic Medicine (JISHIM); April –October 2009-2010; Vol 8-9 (15-18):38-41.
- Ansari AA, Nasreen J, Ansari AH. Hajamat(Cupping). The Ancient way of Healing. Hamdard Medicus. 2007;50(2):100-104.
- A Brief History of Cupping By Bruce Bentley file:///C|/\_MC/\_WebSite/pages/bb\_article.html (3 of 3) [2/11/2008 9:41:50 PM] Accessed on 28-2-11
- Fire cupping. Last modified on 28 June 2010 at 17:33. Accessed on 5-7-10. http://en.wikipedia.org/wiki/Fire\_cupping
- Al-Munajjid S M S. Al-hijaamah (cupping): what Islam says about it, its benefits and the times when it should be done. Accessed on 30-3-11. http://www.islamqa.com/en/ref/3268. 1997-2011: 112.02
- Arzani A. Meezanul Tib. New Delhi: Idara Kitabus Shifa;2002:31-32.
- Ibn Quf Masihi ABF. Kitabul Umda Fil Jarahat. Vol I. New Delhi: Central Council for Research in Unani Medicine; 1286:194-200.
- Ibn Sina. Kulliyat Qanoon (Translation by Kabiruddin). New Delhi: Aijaz Publication; 2006:344.
- Shah MH. The general principles of Avicenna's Canon of Medicine. Vol. I. New Delhi: Idara Kitabus Shifa; 2007:406, 408
- Jurjani I. Zakheerae Khwarzam Shahi (Urdu translation by Khan HH).Vol. VI.Delhi: Idara Kitabul Shifa; 2009: 223-25, 590, 594,600, 633.
- Razi MZ. Kitabul Hawi. Vol No. IX. New Delhi: Central Council for Research in Unani Medicine: 2001:8, 20.23, 26.28.152, 167.
- Guyton AC, Hall JE. Text Book of Medical Physiology. 10<sup>th</sup> ed. Philadelphia: Saunder Publication; 2000:557.
- Arzani A. Tibbe Akbar. Deoband: Faisal Publications; 595, 603,606.
- Majoosi GH. Tarjuma Kamil Sana. Vol. I. Lucknow: Munshi Naval Kishore; 1889:182, 458.
- Rushd I. Kibatul Kulliyat. New Delhi: Central Council For Research in Unani Medicine. 1987:358.

- Rahman K, Sultana A, Rahman S. Adverse Drug Reaction of Traditional Medicine. The Antiseptic Journal of Medicine and Surgery. July 2010; 107(7):351-53.
- Cao H, Han M, Li X, Dong S, Shang Y, Wang Q, Xu S, Liu J. Clinical research evidence of cupping therapy in China: a systematic literature review BMC Complementary and Alternative Medicine 2010, 10:70. Accessed on 26-3-11. <a href="http://www.biomedcentral.com/1472-6882/10/70">http://www.biomedcentral.com/1472-6882/10/70</a>.
- Niasari M, Kosari F, Ahmadi A. The effect of wet cupping on serum lipid concentrations of clinically healthy young men: a randomized controlled trial. J Altern Complement Med 2007 Jan-Feb;13(1):79-82.
- Ludtke R, Albrecht U, Stange R, Uehleke B: Brachialgia paraesthetica nocturna can be relieved by "wet cupping"-results of a randomized pilot study. Complement Ther Med 2006, 14(4):247-53. Accsessed on 30-3-11. http://lib.bioinfo.pl/pmid:17105694.
- Farhadi K, Schwebel DC, Saeb M, Choubsaz M, Mohammadi R, Ahmadi A: The effectiveness of wet-cupping for nonspecific low back pain in Iran: a randomized controlled trial. Complement Ther Med. 2009, 17(1):9-15.
- Michalsen A, Bock S, Lüdtke R, Rampp T, Baecker M, Bachmann J, Langhorst J, Musial F, Dobos GJ: Effects of traditional cupping therapy in patients with carpal tunnel syndrome: a randomized controlled trial. J Pain 2009, 10(6):601-8, Epub 2009 Apr 19. http://www.ncbi.nlm.nih.gov/pubmed/19380259
- Lee MS, Choi TY, Shin BC, Kim JI, Nam SS. . Cupping for hypertension: a systematic review. Clin Exp Hypertens. 2010;32(7):423-5. Epub 2010 Sep 9. Accessed on 29-3-11
- Kim JI , Lee M S, Lee D H, Boddy K , Ernst E. Cupping for Treating Pain: A Systematic Review. Evid Based Complement Alternat Med 2009 May 7; 19423657 Accessed on 29-3-11. <a href="http://lib.bioinfo.pl/pmid:19423657">http://lib.bioinfo.pl/pmid:19423657</a>
- Anjum N, Jamil S, Hannan A, Akhtar J, Ahmed B. Clinical Efficacy of Hijamat (Cupping) in wajaul Mafasil (Arthritis). Indian Journal of Traditional Knowledge. 2005; 4(4): 412-15.
- Bhikha R A. pilot research project conducted at the university of Western Cape therapeutic cupping as adjunctive therapy in the treatment of diabetes, hypertension and osteoarthiritis. April 2008.

# The American Hospital in Gaziantep, The History of the Connected Medical School and Nursing School and Their Effects on Their Environment

#### Gülkızılca YÜRÜR

İstanbul University Faculty of Medicine, Department of Deontology and History of Medicine e-mail: kizilca2002@yahoo.com

#### Summary

Starting in the mid 1870s until the I World War, the American Protestant Missonary Organisation ABCFM opened a medical school, a hospital and a school for nursing in Antep. In this study, the workings of the ABCFM missionaries in Antep in the field of medicine are presented and their effects on this city are shortly discussed. The ABCFM missionaries active in the field of medicine played a role in the acceptance of the approaches and methods of modern medicine in the region. The hospital triggered the establishment of other institutions of modern medicine in the city. Training professionals of modern medicine, alongside with the Beirut American University, they can be counted among the actors of a cultural transformation in the field of healing, in Southern Anatolia and northern Mesopotamia. Evaluating the personal contributions of the ABCFM's missionary doctors, together with the structural features of the ABCFM work in Antep, may help to understand the influences which led to the emergence of a need for modern medical services in Anatolia.

Key Words: Medical missionaries, medical education, Gaziantep

Covering the period between 1793 to 1810, the so-called "Second Great Revival" in the USA describes a significant increase in the membership to religious communities, growing social interest in religious gatherings and a strong enthusiasm about supporting religious institutions (1). The most successful missionary organisation in the history of the USA, *American Board of Commissioners for Foreign Missions* (ABCFM), was founded during this period.

Founded in 1812 by the graduates of the Congregasionalist Williams College, the ABCFM sent missionaries to the Cherokee Indians in Tennessee, then to India, Sri Lanka, Hawaii Islands, China, Singapur and Thailand. While the missionary field expanded all the way from Africa to the Far East, the Ottoman Empire, China and India stood out as regions with big investments in money and staff (1).

Besides religious education, the ABCFM was conscious about the advantages of providing its missionary staff with practical skills and missionary candidates with a training in medicine, agriculture and mechanical engineering were especially preferred. In some cases, even a short medical education was on the training agenda (2).

In the early times of missionary activity, the primary duty of medical missionaries was to take care of the health of the missionaries working on the field. However, in time, ABCFM laid greater importance on the role of medical services in building connections with local populations (3). It was among the goals of the protestant missionaries to transform ancient religious structures, power constellations and cultures in India, China and the Ottoman Empire, where well-rooted regimes ruled. The paradigm and practices of modern medicine served well to shatter the "old orders" (4).

The American Board missionaries started their activities in the Ottoman Empire in 1820 (5). Concentrating on educational work and on opening up institutions of modern education, the missionaries also sent children of families embracing the Protestant faith to receive education in the USA. Activities in the field of health care started after the efforts in providing modern education. The first medical missionary of the ABCFM in the Ottoman Empire was Dr. Asa Dodge, who started his work in Beirut in 1833. He was followed by a small army of doctors and nurses spreading all over anatolia and the Middle East (6).

The ABCFM had three mission districts in the Ottoman lands. Those were the Western Turkey Mission, the Eastern Turkey Mission and the central Turkey Mission. Besides these geographical divisions, missions aiming at certain ethnicities such as the Nasturian Mission or the Bulgarian Mission have been formed and dissolved in time. Within the dis-

trict categories, there were mission stations such as the ones in Trabzon, Bursa, Antep, Harput or Marash. The Antep station was connected to the Central Turkey Mission.

Besides work in the field of health care and education, the ABCFM opened up orphanages in Antep, Maraş, Bursa and Harput and run printing houses in Malta, İzmir, İstanbul, Beirut and Antep. The missionary printing house in Antep was the only one in the city since 1915 and even non-missionary material, all kinds of magazines, journals and books were also published here (6). The Central Turkey mission was the fastest growing one in the Ottoman Empire. The stations in Antakya, Tarsus, Adana, Antep, Maraş, Urfa and Halep were connected to it.

Antep had the biggest Protestant community in the entire Empire. It housed the Central Turkey College, which had a medical department (1878-1888) and is still housing the American Hospital (7). One of the 2 remaining medical institutions founded by the ABCFM missionaries is in Istanbul, and the other one is in Antep. Furthermore, while the American Hospital in Istanbul is overtaken by a profit-oriented, private company, the one in Antep, founded in 1880, is still run by a philanthropic foundation. It is possible to say that the only enduring medical institution founded by the ABCFM missionaries is the American hospital in Antep.

The Protestant missionaries could establish a big and strong community in Antep and contributed greatly to the adjustment of city life to the needs of the industrial age, playing a part in integrating the commercial life there to the global market. Their services in the field of health care and education were the main means to this end. The geographical and historical position of the city within the webs of transportation and production, its demographical constitution and personal traits, individual accomplishments of the missionaries working in Antep were decisive in the enduring character of change they contributed to. In this article, the medical department of the Central Turkey College, the Antep American Hospital and the later established school of nursing are being presented, in order to take a closer look at the medical missionary work in Antep. The outstanding characters running those institutions and their work in the field of healthcare will be discussed, with an eye on their interaction with the city.

#### The Missionary Doctors in Antep

Faruk Taşkın states that, following Istanbul, Antep was the second city where the ABCFM missionaries organized institutionalized work (8), already in 1848 (9). Rahmi Doğanay narrates that in 1844, the Nasturian mission was dissolved, from where the missionaries were commissioned to other stations. During this relocation, Thomas Laurie and Dr. Azariah Smith were sent to Antep, and together with a few number of local, already converted Armenians, they started the core of their community (9). Dr. Bülent Çukurova notes that the first ABCFM missionary to come to Antep was Dr. Thomas P. Johnson. Due to a strong negative reaction from the local Gregorian Armenian community, Dr. Johnson had to leave the city after a very short visit. He was followed by Dr. Azariah Smith, and between 1852-53, Dr.Henry Lobdell, between 1853-1857, Dr. Andrew Pratt and Dr. Henry Lee Norris, who came in 1874 and left in 1879. Those doctors were not only providing health care services, but also, spreading the protestant word around and preaching the Gospel (10).

In 1880, the medical department of the Central Turkey College in Antep was established and started education. In the same year, Dr. Cyrus Stevens arrived in Antep and served as the missionary doctor, and as teaching professor of surgery and obstetrics (11). Dr. Myron Davis, who was sent from Kayseri to support him, turned out to be a morphine addict and was called back from duty in 1881(12). Dr. Sewny, an Armenian from Sivas who was by then still studying at the American Medical School in Beirut, served for a short while in Antep, but resigned in 1880 (12). Roughly said, during the second half of the 19th century, the ABCFM founded institutions of modern medicine in Antep, but judging from the speedy exchange of staff, this first period of seeding seems to have come with difficulties.

Dr. Cyrus Stevens, who came to Antep in 1882 and who served at the hospital and at the medical department together with Dr. Fred Douglas Shepard, quit the work of a missionary doctor in 1884 and returned to the USA, to work at the New York Medical School and at the school's hospital (13). Dr. Robert Neal, who was married to Dr. Shepard's wife's sister kızkardeşi Florence, came to Antep in 1884 with his wife, but died in the same year of diphteria (12). After also the Schottish nurse, Stewart Walker-Arnott, died of diphteria in 1884, the staff of both the medical department and the hospital weakened strongly.

Dr. Fred Douglas Shepard and Dr. Fanny Shepard arrived in Antep in October, 1882. The couple played a decisive role in the acceptance of the hospital in the city and the short-lived, but well-maintained history of the medical department. While Dr. Shepard was famous for reaching far-out villages on horse back and investing what he earned from wealthy patients in Halep in the needs of the medical department, Fanny Shepard visited women patients in their

homes, searched for new endemics in the Amanos Mountains and taught medical botany at the school (12).

Short before the I. World War, Anatolia was scene to mass movements of deportation, migration and transportation of big army forces. Strong famines made themselves felt after the 1890's and Antep was shaking to its foundations through big epidemics of cholera and typhus, and the number of tuberculosis cases were so high that Dr. Shepard's life dream was to establish a senatorium and tuberculosis hospital in Antep (14). The swift success of a number of simple medications in cases of cholera and typhus, and the missionary doctors' effective surgical intervention in cataract cases and success in trahoma cases, made them sought for in Antep, where eye diseases were very common. Dr. Shepard, according to the memories of his daughter, run around with a bottle of chloroform in his pocket, usually performed an operation in one of the big houses of the city before lunch, and in the time between lunch and dinner, performed at least 8 other operations in the hospital, besides running his rounds in the wards and receiving outdoor patients (15).

There were cases where he also had to cure his students in the medical school, where he lectured daily. In one example, students rushed in during class and reported that one of their class mates took an overdose in opium. Dr. Shepard urged the physics teacher Dr. Bezciyan to produce some pure oxygen, and so, brought his student back to life (14).

During the 33 years he served in the hospital and at the medical department, Dr. Shepard traveled on horseback all the surrounding villages of Antep and Kilis, also took care of the patients in and missionary families in Urfa, Mardin, Diyarbakır, Adana, Mersin and Antakya (7). In 1907, in a speech he held during an event celebrating the 25. Anniversary of his arrival in Antep, he said: "I came here to prove that God is love." He died, heart-broken of the suffering and violence he had to witness in the war-torn and collapsing Empire, while he was labouring among the Armenian refugee groups being deported to Syria. An epidemic of typhus broke out among the deported Armenian populations and Dr. Shepard caught the disease, while taking care of the sick, and died on December 18, 1915 (14).

Dr. Shepard's former classmate and wife, Dr.Fanny Shepard, also won herself a certain fame through her efforts ranging from organising a web of lace production among local women, to her studies in local botanics, to taking care of female patients in and outside the hospital. Before 1886, women were not officially permitted in hospitals, neither as care givers, nor as patients. Until then, Fanny treated wom-

en in their homes. After 1886, a women's ward was added to the American Hospital and together with the midwife Caroline Hamilton, who also trained nurses and taught at the medical department, Fanny Shepard treated female patients in the hospital (7).

As a solution to the big famine of 1888 in Antep and surroundings, Fanny Shepard organised a web of local women to produce lace at home, in accordance with the fashion in the USA and easily marketable in Fanny's homeland and Europe. In time, this enterprise grew into a big volume of trade and thousands of women produced lace in Antep for the Western market (12). Teaching medical botanics at the medical department, Fanny used to climb the Amanos Mountains to the North of İskenderun each summer, camping with her family for a couple of months at those heights and collecting unknown specimen of local plants (7). Fanny sent her samples to Dr. G.E. Post (1838-1909), a professor of botanics at the Beirut American University. Dr. Post is the author of a significant volume on the plants of Northern Mesopotamia and Synia, and through their cooperation, nine new endemic species were defined, six of which carried the surname of Fanny Shepard in their epithets.(7). According to Prof. Dr. Asuman Baytop, Fanny Shepard is the first woman to lecture medical botanics in Turkey and she is also the first female botanist to collect plants and make a collection of local plants in Turkey (16).

The son of the Shepard couple, Lorrin Shepard, who was born in Antep, studied medicine at Yale University and after directing the American Hospital in Istanbul between 1927-1957, he taught Turkish at the Yale University after 1960 (17). Dr. Shepard's grandson, Barclay M. Shepard, also directed the Antep American Hospital between 1995-2001. The Shepard family served in Turkey for three generations.

## The Medical Department of the Central Turkey College

The establishment of the medical department of the Central Turkey College and afterwards, the Antep American Hospital, were the first steps in introducing institutions of modern medicine in South Anatolia. The medical department was opened in 1878, had over 20 graduates in 12 years and closed in 1888. The 21 Armenian students, who graduated from the department, served in Antep and some of them in the USA, and there were some who continued their studies in the Beirut American College (12).

When the medical department of the Central Turkey College opened, there was already the medical department

of the Beirut College and the medical department of the French, Jesuit St. Joseph's College also in Beirut. That the second Protestant medical school was opened in Antep can be connected to the economical success of the Armenian protestant population here, and their high willingness and cooperation for training modern professionals well-acquinted with the American Protestant culture from among their youth. However, the Muslim community also seems to have supported the effort. Barlas reports that the donations of the Antep Muslims, especially of Taha efendi, who donated the ground on which the college and the hospital clinics were built, was a great incentive for the missionaries in choosing this city as the home of the College (18).

The college provided education in medicine and in surgery and even though there weren't any Muslim students, the official language of education was Turkish (18). In a report presented to the Rockefelelr Foundation by the AB-CFM, entitled, "Medical Education and Medical Practice in Turkey", the school, holding medical education in a native language, is described to be "some kind of Tuskegee", due to its experimental nature. The goal hereby is described as "giving space to the local culture as far as possible, and at the same time, educating students to have the potential to create better social conditions in their environments" (19).

In the medical department, the academic year was divide into three semesters. At the end of each semester, which covered three and half months, the students had 15 days of free. The medical education took 4 years. The school also had departments of dentistry and pharmacy, in which the education covered three years (19).

The diploma of the medical department of the Central Turkey College was not acknowledged by the Ottoman Government, for the entire time of its existence. In 1888, a big famine brought the Antep populations to their knees (14). The Suez Channel, opened in 1869, severely weakened the land route from Caucasia, the Persian high lands and the Far East, to the Arab Peninsula and beyond, a route on which Antep was one of the main stations. Commercial life flattened in the city. Familiesi trying to survive, had less to spend for the education of their children and they did not have much interest in investing in a medical education, which did not even provide an official diploma. The financial support for the school diminishing, the medical school with its higher costs of training was closed in 1888, the year in which the director of the College, Trowbridge, died (12).

In the report presented to the Rockefeller Foundation by the ABCFM in 1917, the medical department is marked as "temporarily closed". According to the report, during this interval, the students of the department were transferred to the medical department of the American College in Beirut and they had to pay only half of the normal fee there(19). Te report states that, while it operated, the school gave 21 graduates with an MD title (19).

#### **Antep American Hospital**

The Antep American Hospital, due to financial problems, was built piecewise, and completed in 5 years (20). In 1878, a polyclinic also used for training purposes of the medical department, a dispansery and a men's ward of 10 people formed the core of the coming hospital (14). In 1880, with donations from the Cilican Evangelist Union and from international donors, the structure which forms the eastern wing of the hospital today was built, and health care services as well as medical education was carried out here (20).

According to the biography of Dr. Shepard written by his daughter, Alice Shepard Riggs, from its early days on, the hospital had to wrest with financial and practical difficulties.

The basic equipment of the hospital consisted of a wooden operation table, covered with zinc, and produced in Maraş according to the doctor's instructions, just like the sterilization cattle and the forceps (14).

The medicine and medical raw material with which medication was produced dispersed in the polyclinic and given to the patients during house and village visits, were bought from England and the USA. Pharmacists from among the Armenian population were trained, to produce the needed mixtures (14). The pharmacist of the hospital was preparing, according to Dr. Shepard's estimation, over twenty thousand medications in a year (14).

After the I. World War broke out in 1914, the Ottoman government asked the hospital administration to reserve the hospital for military cases and in 1915, 47 beds were used exclusively for cases from the Ottoman army.(18). In 1917, the hospital was given over entirely to military use. In December 1918, the English army started the occupation of Antep and the English soldiers established themselves in the Central Turkey College as their main base, giving back the hospital to the American missionary crew (12). In 19 19, the French army overtook the city from the English and the College building became their base, the hospital being run from then on by the American Near East Relief. The main duty of the hospital now was to take care of the victims of war, especially from among the Christian populations (12).

In 1922, the War of Independance in Anatolia came to a successful end. After the occupation forces were pulled vack and a secular Turkish state was established in October 1923, all kinds of religious activity, service and the use of religious symbols were forbidden in the American Hospital (12). The Christian populations of Antep followed the withdrawing French Army, migrating especially towards Syria. Under these circumstances, the patients seeking the services of the American hospital were mainly consisting of Muslim populations. For the first time in the history of the Hospital, between December 1921-July 1922, the number of the Muslim patients exceeded the number of the Christian ones. By 1923, 96% of the patients we Muslims (7)

#### The Nursing School

The sources trace the beginnings of the nursing education in the Ottoman Empire to the course for medical attendants, established by Besim Omer Pasa in Kadirga in 1911, inspired by the Red Cross Conference the Paşa attended in Washington in 1907 (21). Mistakenly, the first Nursing School in Turkey is cited to be the one established in the Amiral Bristol American Hospital in Istanbul in 1920 (22). However, the first nursing school of the American School in Antep was founded officially already in 1912. The director of the school was head nurse Alice Bewer (12). After 1914, with the increasing military use of the hospital, this school most probably closed up, after giving its first graduates.

In Brian Johnson's book on the history of the Antep American hospital, it is stated that the graduates of this school served in Ottoman military hospitals during I. World War. One of the graduates even became the director of the Red Crescent Hospital in Antep. Johnson states that, due to the improvements this nurse achieved in the conditions of therapy and hygiene, the Ottoman officials in due course appointed her as an administrator to six other military hospitals (12).

After the 1930's, the number of native doctors in Turkey increased in high speed. In 1958, Dr. Dewey, the director of the Antep American Hospital, defined the necessity of building closer ties of cooperation with the local medical establishment and with the Turkish government and after the 1960's, projects of public health and health education became a focus point of the hospital. This was when the nursing and medical attendant courses, run informally, became institutionalised.

In the report of the Hospital Association from 1964, it is stated that, although the hospital did not have a formal

school, nursing education is continued in the hospital and that 70 thousand lira is spent each year for each nursing student (20). Finally, in 1973, a nursing school was officially opened. The private nursing school was directed by the head nurse Muzaffer Kürkçü. In the first year, the school was started with 15 young women (20). In 1977, after the legal regulations changed, the school had to fulfill the requirements put for schools of higher education and the school had to close in 1978. In 1995, the school made a last attempt and could last this time only for four years, after giving one generation of graduates (23).

## The Relations of the ABCFM Missionaries with the City

In the eyes of the missionaries, Antep was always a backward city in a thousand year old sleep. However, inspite of the prejudiced gaze of the missionaries and the tensions of the clashing ethnicities, the people of Antep easily accepted the medical services offered in the hospital. In time, the missionaries seem to have developed emotional attachments to the city, with active involvement in urban life and like in the example of the Shepard family, left a mark in the memories of the people. Antep had its local doctors, pharmacists and midwives before the missionaries came. Although not institutionalized and quite random, professionals of modern medicine practiced here.But, the missionary doctors of the ABCFM traveled regularly on horse back through village and towns, dispersed medicine and provided organised cure during epidemics of typhus and cholera, followed and applied quarantine regulations, like keeping villagers with infectious diseases in the wards and not letting them back in their villages, they effectively intervened in cases of trahoma and cataract and so saved many from blindness, opened soup kitchens during famines, supported patients in need with food and medicine and so, contributed greatly to the acceptance of modern medicine in Antep.

In time, the Antep American Hospital turned into an institution providing secular health care services. The policies of the Turkish government play a big part in this transformation. Today also, the hospital functions as an intermittant between philanthropic organisations in the USA and the patients needing financial support in Antep.

#### Conclusion

World wide, ABCFM contributed to the adjustment of local economies to the global market. In the Ottoman Empire too, one of the goals was to create new needs and

abilities in the local populations, that would turn them into modern producers and consumers. Institutionalized services of healthcare, together with services of modern education, was a basic field of intervention towards this transformation. Generalizing from the example of the work of the medical missionaries in Antep we could say that: One of the significant dynamics contributing to the acceptance of modern medicine in Ottoman lands were the organised efforts of the Protestant missionaries. The modern hospital established by the ABCFM in Antep became, in the turbulance of historical change, permanent and resistant, changing into a secular, philanthropic institution. The schools of medicine and nursing, although not as enduring, contributed to social change in the field of healthcare.

#### - REFERENCES -

- Andrew John, A. III., 1992, "Religious Revivals and Revivalism in 1830s New England", www.teachushistory.org, checked in: 15.1.2012
- Penrose, S.B., 1941, That They May Have Life: The Story of the American University of Beirut, 1866-1941, New York, The Trustees of the American University of Beirut
- Denett, T., 1918, The Democratic Movement in Asia, Association Press, New York
- Alan G. and Gülbadi, P., 2011,"The American Board and the Ottoman Women's Education", History Studies: ABD ve Büyük Ortadoğu İlişkileri Özel Sayısı, p.105-117
- Strong, W.E., 1910, The Story of the American Board, An Account of the First Hundred years of The American Board of Commissioners For Foreign Missions, Boston, The Pilgrim Press
- 6) Öztürk, A., 2007, "American Board'un Kuruluşu, Teşkilatlanması ve Osmanlı Devleti'nde kurduğu Misyonlar", Erciyes Üniversitesi Sosyal Bilimler Enstitüsü Dergisi, nr.:23, p.63-74
- 7) Baytop, T., 2008, Antep'in Öncü Hekimleri: Merkezi Türkiye Koleji Tip Bölümü ve Antep Amerikan Hastanesi, İstanbul, SEV Publications
- Taşkın, F., 2007, "Amerikan Misyoner Okullarından Merkezi Türkiye Koleji, 1876-1924", unpublished Masters Thesis, Mersin, Mersin University

- Doğanay, R., 2009, "Amerikalıların Antep Misyonunun Kuruluş ve Faaliyetleri Hakkında Bir Deneme", History Studies, Vol.1/1, p.17-34
- Çukurova, B., 2007, "XIX. Yüzyılda Anadolu'da Aile ve Toplumda Kadının Statüsü (Antep İli Örneği)", Gaziantep Üniversitesi Sosyal Bilimler Dergisi, 6(2), p.128-133
- 11) Mazıcıoğlu, M., Üstünbaş, H., 2010, "Gaziantep'te American Board Tarafından Yürütülen Birinci Basamak Sağlık Hizmetlerinin Aile Hekimliği Açısından Değerlendirilmesi", *TJFMPC*, Nr. 2, p.8-11
- Johnson, B., 2008, Şifahane, The House of Healing, İstanbul, SEV American Hospital Publication
- Bradsby, H.C., 1891, http://www.joycetice.com/bradsby/bio1195. htm, checked in: 26.11.2012
- 14) Shepard Riggs, M.A., 1920, Shepard of Aintab, NewYork, Interchurch Press
- 15) Mazıcıoğlu, M., Hatipoğlu, N., Ustünbaş, H., 2009, "1890'ların Başında Kayseri Amerikan Hastanesi'nin Faaliyetleri", Türk Aile Hekimliği Dergisi, 13 (2), , p.101-110
- 16) Baytop, A., 2003, Türkiye'de Botanik Tarihi Araştırmaları, Akademik Dizi 3, Ankara, TÜBİTAK Yayınları, p.492-501
- 17) "Obituary to Lorrin Shepard", The New York Times Newspaper, July 21, 1983, http://www.nytimes.com/1983/07/21/obituaries/lorrin-a-shepard-missionary-in-turkey-till-57-dies-at-93.html?scp=1&sq=lor rin+shepard&st=nyt, checked in: 24.11.2012
- 18) Barlas, U, 1971, *Gaziantep Tıp Okulu Tarihi ve Azınlık Okulları*, Karabük, Gaziantep Kültür Derneği Publications
- 19) Meyer, E., 1917, Medical Education and Medical Practice in Turkey, Report presented to the Rockefeller Foundation's International Health Board by the ABCFM, unpublished typewritten manuscript
- 20) Gaziantep Amerikan Hastanesi'ni Yaşatma ve Sağlık Personelini Yetiştirme Derneği'nin Kuruluşu Münasebetiyle Yapılan Toplantıda Sunulan Rapor, 1964, Gaziantep Kültür Dergisi: 7/Nr. 42, p.42
- 21) Sarı, Nil, 1998, "Osmanlı Sağlık Hayatında Kadının Yeri", in: Yıldırım, N.ed., Sağlık Alanında Türk Kadını: Cumhuriyet'in ve Tıp Fakültesi'ne Kız Öğrenci Kabulünün 75. Yılı, İstanbul, Novartis
- 22) Çeviker, G., 2012, Amiral Bristol Hemşirelik Okulu Tarihi, İstanbul, Koç University Publications
- 23) SEV Antep American Hospital's website, http://www.amerikan-hastanesi.com/Default.asp?GB=2&GD=13&Param=, checked in: 20.10.2011 re Muslims (7).

## Hijamah (Cupping): A Graeco-Islamic Perspective Therapy

M. Manzar ALAM,\* A. MANNAN,\* Misbahuddin SIDDIQUE\*, Ahsan ILAHI\*\*

e-mail: manzar.medicine@gmail.com

#### Summary

Cupping is a practice of applying a cup to the skin from which air can be exhausted by heat or by a special suction apparatus, which causes swelling of the tissue beneath it and an increase in the flow of blood in that area. This is thought to draw out the detrimental excessive blood from diseased organs nearby and thus promotes healing. The present paper describes different aspects of cupping in perspective of Graeco-Islamic Medicine.

Key Words: Hijamah, Cupping, History of Medicine

#### Introduction

Hijamah is an Arabic word which has different meanings such as process of scalp hair removal or application of cups (Seenghi). The process of Hijamah is also locally know as applying seenghi because in the ancient period hijamah was done by using cow horns (seengh) or other hollow animal horns. The apparatus for hijamah was termed as Mahjama which was either of horn-shaped or cup-shaped (Aab-khorah) or pumpkin shaped (Qara) [1]. In present paper we have discuses details under the heading like history of cupping and its definitions by ancient Graeco-Arabic scholars, importance of cupping mirrored by Ahadith-e-Nabvi, classification of cupping, few specific rules for voluntary cupping, methods of Application of the cups (Mahjama), various sites for cupping application, basic principles of cupping, contraindications of cupping, precautions after cupping induction and finally conclusion.

## History of Cupping and its definitions by ancient Graeco-Arabic Scholars

Hijamah dates back thousands of years for the treatment of diseases and pain. The ancient *Unani* physicians were the first to use *hijamah* systemically. Eberus Papyrus, thought to be the oldest medical textbook, written in approximately 1550 BC in Egypt, mentions bleeding by *hijamah* in order to remove the foreign matter from the body.

Initially, hollow animal horns were used for the purpose of *hijamah*, which further evolved into bamboo cups, which were eventually replaced by glass or plastic cups. The ancient cultures including the early Greeks and Egyptians embraced the therapeutic value of *Hijamah*. Initially its applications were primarily for the treatment of diseases and pain, but clinical experience over the years has advanced its application to many chronic ailments [2].

Several scholars of the *Unani* medicine have defined *Hijamah* (*cupping*) as follows:

- 1. Razi states that *Hijamah* is a process by which bleeding is oozing through the superficial small vessels located in muscles to get rid of the problem of local congestion (imtala) in the body [3].
- 2. Shaikh Ibne Sina has described the process of making incision (*Pachhna*) is known as *Hijamah* which is more useful to excrete the noxious matter, accumulated close to the skin [4].
- Jurjani clarifies that *Hijamah* is a process by which superficial bleeding is initiated from the smaller vessels or their branches, situated within the muscles to lower down the local congestion without producing weakness in the power of the vital organs [5].
- 4. Ibn-e Hubal Baghdadi has defined *Hijamah* as a process which helps in *istifragh-e-dam* from the small vessels of the skin & muscles and reduce the congestion at the part applied or the surrounding areas [6].

<sup>\*</sup>Dept. of Moalijat, Ajmal Khan Tibbiya College, AMU, Aligarh. India

<sup>\*\*</sup> Ahsan Herbal Care, Venous Tower, Near Jamia Urdu, Medical Road, Aligarh

5. Allama Kabeer-Uddin says that *Hijamah* at lower extremities, especially at ankle joints is similar to the *fasd* (venesection) because normally blood and noxious matter move in the downward direction and *hijamah* also attracts them, so when *hijamah* bil-shurt is indicated at ankle joints the oozing of the blood is higher than in venesection [7].

## Importance of Cupping mirrored by Ahadith-e-Nabvi

Following Ahadith-e-Nabvi from *Al-Kitub-al-sittah* (encyclopedia, assemblage of six great texts of *Ahadith-e-Nabvi i.e. Bukhari Sharif, Muslim Sharif etc.*)[8] reflect the importance of cupping.

نب ناورم انشدح عینم نب دمحاً انشدح نیسحلا ینشدح (1 نب ناورم انشدح عاجش نبا نع ریبج نب دیعس نع سطفالا ملاس انشدح عاجش هبرش هشالث یف ءافشلا لاق امهن علی الله یک عضر سابع عفر یک الله عنه الله عنه الله عنه ناو ران هیگو مجم هطرشو لسع نع سابع نبا نع دهاجم نع شیل نع یمقلا هاورو شیدحلا مجحلاو لسعلا یف ملسو هیلع ملل ایل سیال ا

مصاع نع ليس غلان نب نمحرل ا دبع اندح ميعن وبأ اندح (2 ملى يوسر ملل ادبع نب رباج تعمس لاق قداتق نب رمع نب ن لوقي ملسو هيل على على على عبنال التعمس لاق امن عمل مكتيودا نم عيش يف نوكي وأمكتيودا نم عيش يف ناك قفاوت رانب ةعذل وألسع قبرشوا مجحم قطرش يفف ريخ قفاوت رانب المعند وألسع قبرشوا مجحم قطرش يفف ريخ

Narrated by Jabir bin Abdullah: I heard the Prophet saying, «If there is any healing in your medicines, then it is in cupping, a gulp of honey or branding with fire (cauterization) that suits the ailment, but I don't like to be (cauterized) branded with fire".

ديمح انربخا هلها دبع انربخا لتاقم نب دمحم انشدح (3 ماجحلا رجاً نع لئس مناً منع هلها عضر سناً نع لئوطلا وبأ ممجح ملسو هيلع هلها علص هلها لوسر مجتحا لاقف منع اوففخف عيلاوم ملكو ماعطن منعاوس هاطعاو تبيط

Narrated Anas bin Malik: When Abu Taiba cupped the Prophet and the Prophet صلى هي العالم الله ميل ordered that he be paid one or two Sas of foodstuff and he interceded with his masters to reduce his taxes.

نع مَهركع نع بوياً نع بيهو انشدح دساً نب علىم انشدح (4 هيلع ملكا على عبينا نأ المونع ملكا عضر سابع نبا مياص وهو مجتحاو مرحم وهو مجتحا ملسو

Narrated Ibn Abbas: The Prophet was cupped while he was in the state of lhram, and also while he was observing a fast).

قمركع نع بوي أن شدح شراول دبع انشدح رم عم وب أنشدح (5) على عبين المجتح الله المونع ملل عضر سابع نبا نع المال عبين المال مجتح الله المالية الم

Narrated Ibn 'Abbas: The Prophet ملس وي العام الحاس ميل مالك العالم ملس ميل مالك العالم المالك العالم المالك العالم العا

Narrated Thabit Al-Bunani: Anas bin Malik was asked whether they disliked the cupping for a fasting person. He replied in the negative and said, Only if it causes weakness.

نع ماشه نع یدع یباً نبا انشدح راشب نب دمحم ینشدح (7 ملسو هیلع ملل ایلص یبنل مجتح اسابع نبا نع قمر کع لمج یحل مل لاقی ءامب مب ناك عجو نم مرحم و مو مسأر یف

ه الله على الله على الله على الله على الله على الله على الله على الله على الله على الله على الله على الله الله was cupped on his head for an ailment he was suffering from while he was in a state of Ihram. At a water place called Lahl Jamal.

نبا نع سواط نبا نع بيهو انشدح دساً نب على عم انشدح (8 ملسو ميلع مللا علص يبنال نع امهنع مللا يضرر سابع طعتساو مرجاً ماجحل ا عطعاو مجتحا

امويل عول على الله على الله الله الله الله على الله على الله على الله على الله على الله على الله على الله على ا was cupped and he paid the wages to the one who had cupped him and then took Su ut (Medicine sniffed by nose).

عمس منا مهقالع نع نام يالس ينشدح لاق ليعامس! انشدح (9 شدحي مني جب نبا مللا دبع عمس منا جرعالا نمحرلا دبع نم لمج يحلب مجتحا ملسو ميلع ملك على الوسر نا مسار طسو يف مرحم ومو ماكم قيرط

Narrated Ibn Buhaina: The Prophet ميل على العالم while in the state of Ihram, was cupped at the middle of his head at Liha-Jamal.

Narrated by Jabir bin 'Abdullah: that he paid Al-Muqanna a visit during his illness and said, I will not leave till he gets cupped, for I heard Allah's Apostle saying, "There is healing in cupping.

نع ورمع نب دمحم نع دامح انشدح ليعمس! نب يسوم انشدح (11 هيلع على على المال الموسر نأ قريره يبأ نع قلس يبأ مياح الله ميال الموسر نأ قريره يبأ ناك اذا لاق ملسو . تماجح الف ريخ مب متيوادت الم عيش يف ناك اذا لاق ملسو

ا على الله الله Narrated Abu Hurayrah: The Prophet هيلع الله على

نبا ينعي ييحي انشدح يقشمدلا ريزولا نب دمحم انشدح (12 دياف انشدح يالوملا يبا نب نمحرلا دبع انشدح ناسح دياف انشدح عالوم نع عفار يبا نب يلع نب طلا ديبع علوم لوسر مداخ عملس متدج نع عفار يبا نب يلع نب طلا علي يكتشي دحا ناك ام تلاق ملسو ميلع مللا علص طلا لاق الله مسار يف اعجو ملسو ميلع طلا علص حللا لوسر امها على المهد على العجو الله العلام العجو الله العلام العجو الله العلام العجو الله العلام العجو الله العلام العجو الله العلام العجو الله العلام العلام العلام العلام العلام العلام العلام العلام العلام العلام العلام العلام الله معلى المحلول الله معلى المحلول الله معلى المحلول الله معلى الله معلى المحلول الله معلى ال

Narrated Salmah: The maid-servant of the Apostle of Allah ملسو هيلع الحال على said: No one complained to the Apostle of Allah ملسو هيلع الملاء of a headache but he told him to get himself cupped, or of a pain in his legs but he told him to dye them with henna.

ديبع نب ريشك و يوقش مدل امي هارب إنب نمحرل ادبع انشدح (13 فشبك يبأ نع ميباً نع نابوث نب انع ديلول انشدح الى قشبك يبأ نع ميبن ان المشدح من الريشك لى الى يراسن ألى انم لوقي و مو ميفتك نيبو متماه على مجتحي ناك ملسو . عيشل عيشب عوادتي الى نا مرضي الى عامدل امذه نم قارها

Narrated Abu-Kabshah al-Ansari: The Apostle of Allah على العلى العلى used to have himself cupped on the top of his head and between his shoulders, and that he used to say: If anyone pours out any of his blood, he will not suffer if he applies no medical treatment for anything.

دبع نب ديعس انشدح عفان نب عيبرل الابوت وبأ انشدح (14 لاق للق قريره يبأ نع ميبا نع ليهس نع يحمجلا نمحرلا مرشع عبسب مجتحا نم ملسو ميلع مللا علص مللا لوسر عاد لك نم ءافش ناك نيرشع و عدجاو قرشع عستو

Narrated Abu Hurayrah: The Prophet (ملسو ميل عال على على) said: If anyone has himself cupped on the 17th, 19th and 21st it will be a remedy for every disease.

نب راكب قركب وبا عنربخ لي عمس ان يسوم انشدح (15 لاق و قركب عسوم انشدح (15 لاق و قركب عبداً تنب قسيك يتمع عن تربخ أزيز على الدبع مله أعين ناك اهاباً نا قركب عبداً تنب قسيك عسوم ريغ ملى الوسر نع معزي و اشال الموي قم اجلال ان على الوسر وي اشال الشل الموي قام حلى العربي النا قوي نا ملس و على على القري النا قاس ويف و مدل الموي واشال الموي نا ملس و ويلع

Narrated Kabshah daughter of Abu Bakrah: (The narrator other than Musa said that Kayyisah daughter of Abu Bakrah) She said that her father used to forbid his family to have themselves cupped on a Tuesday, and used to assert on the authority of the Apostle of Allah (ملاسود عول عالم عليه) that Tuesday is the day of blood in which there is an hour when it does not stop.

نع رمعم انربخ أق ازرل الله دبع انشدح لبن عنب دمح أنشدح (61 مجت المسرو ويلع ولما على الموسر نأ سن أن عقدات مجت المسرو وولا عجو نم مدقل ار وطع على عرجم ووو

ا Narrated Anas ibn Malik: The Apostle of Allah (علص عول عالم) had himself cupped on the dorsum surface

of his foot because of a pain in it while he was in the sacred state (wearing Ihram).

Ibn Buhaina reported that the Apostle of Allah علص got himself cupped in the middle of his head on his way to Mecca.

#### Classification of cupping

Depending upon the method of the application of *hija-mah* it is classified into two types such as:-

- A. Hijamah-Bila-shurt (Non-invasive cupping or Dry cupping)
- *B. Hijamah-Bil-Shurt* (invasive cupping or wet cupping or cupping with scarification) [6,9-11].

Non invasive cupping is characterized by application of cups without making an incision (*Pachhna*). Invasive cupping is indicated after making an incision on the included area.

Both of these types are further classified into two types:-

- i. Mahjama Nari (Cupping with fire)
- ii. Mahjama Ghair Nari (Cupping without fire) [11-14]

Such type of cupping in which any inflammable thing is placed in the cup to produce fire which creates negative pressure and thus helps in attachment of the cups at the surface of the included area is known as *Mahjama Nari*. In *Mahjama Ghair Nari* flame is not used to create the negative pressure, i.e. vacuum is created by any means other than flame (mostly by vacuum pressure pumps) [1,6,9-11,13-14].

The following two types of *Hijamah-Bil-Shurt* were also described by some Unani scholars [10,14]:

- a) Zaroori Hijamah (Essential Cupping)
- b) lkhtyari Hijamah (Voluntary cupping)

#### Few specific rules for voluntary cupping

1. It should be done in the middle of the *Qamri* (Lunar) month. Again few Ahadith-e-Nabvi from *Al-Kutub-al-Sittah* [8] reemphasized here that, The Prophet (صاب هي العام العام العام ) said: If anyone has himself cupped on the 17th, 19th and 21st it will be a remedy for every disease.

- 3. It should be done in the summer season because due to the heat harmful matters tend to be in their more dilute form.
- It should be applied to such persons who have more dilute blood.
- 5. They should be advised some digestive & anti suppurative syrup before the induction of voluntary cupping.
- 6. The application should be avoided in weak persons.
- 7. It is contraindicated in person less than two and above sixty years of age.
- 8. It should not be done just after *hammam* except in persons who have viscous blood.
- 9. Also cupping should not be done after a heavy work load or a strenuous exercise [10,14].

#### Methods of Application of the cups (Mahjama)

#### 1. Hijamah-bila-Shurt (Non invasive cupping)

In ancient periods the application of *Mahjamah* or cups on the specific areas was achieved by holding a small flame inside the cup, to create vacuum pressure, the cups were then placed quickly on the skin over the area to be treated and were allowed to be in the place for ten to fifteen minutes. The strength of vacuum pressure was modulated by the size of the flame, the time of exposure to the flame and how quickly the cup was placed on the affected area. Observance of safety precautions is necessary while using a naked flame and glass around the patients. John Brazier, principal of the college of Oriental Body Balance based in Lythem, St. Annes has described the following rules for safety precautions during the induction of *mahjama-nari*:

- 1. Parts preparation should be done prior to application of *mahjama nari*.
- 2. The Cup size should be selected according to the site of cupping.
- 3. Cups (*mahjama*) should be clean and should not have any chips and cracks.

- 4. Before the induction of *mahjama nari*, the temperature of the cup-edge should be checked properly, by applying it on one's own hand.
- 5. For appropriate vacuum strength, there should be a wait for sufficient time for appropriate intensity size of flame [15].

Nowadays *mahjama-nari* is replaced by vacuum pumpcups which can be used more easily by simply putting the cup on the selected part and then attaching a pump to the nipple of the cup to evacuate the air from the cup, due to which a negative pressure is developed. It is easy to adjust the amount of suction required, with the help of these pumps, by releasing the nipple lock. The strong vacuum created by the cupping can leave the patient with minor bruises which usually disappear in a few days. Occasionally moving cups are applied after lubricating the skin with a thin layer of oil which allows the cups to slide over the skin, applying suction to a larger area. This is known as cupping massage.

#### 2. Hijamah-bil-Shurt (Invasive cupping)

Before the induction of invasive cupping gross general and systemic examinations were done and maintained the pre-operative criteria of the patients i.e. assessment of hemoglobin level, bleeding time, clotting time, blood sugar level, aseptic measures and patient consent. After that cups are placed on the affected area in the same way as is done in non- invasive cupping and moderate vacuum pressure is created for a short duration. This method should be done repeatedly until the affected area becomes reddish & swollen. Then shurt (incision) is done carefully, if the patient is weak only one shurt is sufficient but it should be wider and deeper. If blood is thick (concentrated), then *shurt* is done for two times- one, for diluting blood flow and the other for concentrating blood flow. If blood has some impurities then one more shurt may be done to purify it. Only one incision (shurt) is sufficient if less amount of bleeding is required, while in case of heavy bleeding requirement many incisions may be given [13].

#### Various sites for cupping application

Different eminent Unani scholars have described following areas for the induction of *hijamah*.

a) Hijamah Qamahduwa and Yafookh: Hijamah-e-Qa-mahduwa is done on the protuberance behind the ear and the Hijamah-e-Yafookh is done on the middle and crown of the head. According to some Unani physicians these types of hijamah is beneficial in case of confusion,

- anxiety and migraines while some others say that it is beneficial for eye diseases [1].
- **b) Hijamah Naqrah:** It means cupping at the back or neck, which is beneficial in various ophthalmic and nervous problems [4].
- c) Hijamah Manakib: It means cupping on shoulder joints. Cupping on the right shoulder is beneficial in liver diseases and on left shoulders in spleen diseases and quartan fever [1].
- d) Hijamah -Kawahil: It is done at inter-scapular region especially in cases of palpitation, neck pain & shoulder joint pain etc [5]. Narrated Abu-Kabshah al-Ansari: The Prophet Muhammad (ماسو مول عال عال عال ) used to have himself cupped on the top of his head and between his shoulders, and that he used to say: If anyone pours out any of his blood, he will not suffer if he applies no medical treatment for anything [8].
- e) Hijamah Akhda-ain: It is done on either of the Akhda (right and left carotid) or the lateral side of the neck. It is effective in *amraz-e-raas* (the diseases of the head e.g. diseases of the ear, nose, throat and teeth etc.) and other vital organ disorders [1].
- **f) Hijamah-Tahtul-Zaqan:** It is done on the chin and is beneficial the recurrent attack of stomatitis and other problems of gums and cheeks [3].
- **g) Hijamah Maq'ad:** It is cupping on the anal area and is effective in case of anal-fistula [1].
- h) Hijamah Rusug: It is done on wrist joints and is much beneficial in scabies, itching & ulceration of hands [1].
- i) **Hijamah Uzn:** When cupping is done on the tragus of ears, it is beneficial in heaviness and pain in the eyelids [1,16].
- j) **Hijamah-Qutun:** It is done on the folds of thighs (loin) and is effective in gout, hemorrhoids, elephantiasis, urinary bladder diseases and uterine diseases etc. arrated Jabir ibn Abdullah: The Prophet Muhammad (مالسو مول ع المال عليه) had himself cupped above the thigh for a contusion from which he suffered [8].
- k) Hijamah Fakhzaain: It is done on the thighs. Cupping on the anterior aspect of thigh is beneficial for orchitis and the lower limb abscess, while cupping on the posterior aspect of thighs is beneficial in coxalgia, hemorrhoids and anal fissure etc [1].
- I) Hijamah Tahtul Rakbain: When Hijamah is done at the lower aspect of the knee joints. It is beneficial in the knee joint pain which is due to accumulation of the noxious matter (Akhlat-e-fasidah). It is also beneficial in the abscess and chronic ulcers of lower limbs [1,16].

- m) Hijamah Ka'abaain: It is done on ankle joints and it is beneficial in case of sciatica, gout & early menopause etc [1].
- **n) Hijamah Pistaan:** Cupping at breast, which is effective in epistaxis and menstrual problems [1,16].
- o) Hijamah Warikaain: It means cupping on hips or buttocks. It is beneficial in the management of piles, proctitis, haematurea, epistaxis, burning micturation and other diseases of the kidney and the urinary bladder [1].

#### Basic principles of cupping

Hijamah may be done after two years of age and up to sixty years of age only. Hijamah Nagrah should be done after completion of istifragh of the whole body. Hijamah Kawahil should be done slightly above the exact part because if it is done at the lower side it produces weakness of stomach and heart. It is instructed that the patient should take water in excessive quantity on the day of cupping. In Balghami and Saudawi temperaments Tiryaq-e-Farooq or Dawa-ul-Misk or any other hot drugs should be used before cupping to liquefy the blood. Mugawwi-e-meda drugs (digestive tonics) such as Sharbat Anar, Sharbat Bahi etc. should be given to the patient before cupping. Hijamah should be done specially in such type of patients who have relatively diluted blood. If cupping is required in those patients who have more concentrated blood then it should be done after Hammam. If there is excessive accumulation of morbid matter then hijamah should be done after induction of venesection. If accumulated morbid matter is more concentrated then heavy massage should be done prior to non- invasive cupping induction. In the case of invasive cupping, an incision should be made according to quantity and thickness of accumulated matter, e.g. deep incision is done if morbid matter is thick [5,13-14].

#### Contraindications of cupping

The following are the contraindications for *hijamah* as described by various eminent scholars of the Unani system of medicine:-

- 1. Before two years and after 60 years of age.
- 2. Just after *hammam* except if the blood is more viscous.
- 3. More obese patients.
- 4. In excessive accumulation of morbid matter.
- 5. In patients having weaker muscles tone.
- 6. Just after sexual intercourse and some heavy exercise [5, 13-14].

#### Precautions after cupping induction

- 1. One should not take eggs just after cupping.
- 2. Heavy meal intake should be avoided just after cupping.
- 3. If the patient is weak and of hot temperament then after *hijamah*, the types of drugs which empower the vital organs should be used e.g: *Tiryaq-e-Farooq* and *Dawa-ul-Misk* etc.
- 4. If the patient is of cold temperament then chicken curry or pigeon curry should be advised after cupping.
- 5. It is better to use sour things for eating after cupping.
- 6. Patients should be advised to take *Arq Ghulab*, *Arq Kas- ni* and *Sharabat Anar* etc in case of choleric temperament.
- 7. *Hammam* may be advised after 2 hours of invasive cupping 5,13-14].

#### Hijamah-bila-Shurt (Non invasive cupping)

Application of *Mahjama* (cups) without making an incision (*shurt*) is known as *hijamah-bila-shurt*. It is applied on affected areas by creating negative pressure inside the cups either by holding a small flame inside the cups (*Mahjama-Nari*) or by using vacuum pump (*Mahjama-Ghair-Nari*). It is specially indicated when absorption is required without induction of *istifragh-e-dam*. *Mahjama-Nari* is more beneficial when morbid matter is relatively thicker [4,10].

There are following conditions in which non invasive cupping is useful [1,5,6, 13,14].

- 1. When transfer of matter is needed from one part to other part of the body then *mahjama* should be applied at the same part where the transfer is needed e.g. *hijamah-e-pistaan* is recommended in excessive menstrual bleeding conditions.
- 2. When natural absorption or retention is needed e.g. cupping is done at the epigastric region to control vomiting.
- 3. When all therapeutic measures fail to treat swelling in deeper parts then *hijamah-bila-shurt* should be done on the affected area, which makes swelling appear on the surface and thus it may be treated by local application of specific drugs.
- 4. In case of deep pustulated wounds, it is difficult to clean them hence; non invasive cupping is done to draw the pus easily.
- 5. In the case of the inflammation of a vital organ, cupping should be done over the surface area of a minor organ in order to transfer the morbid material (Imtilae-mawad) from the vital organ.

- 6. To warm any organ affected by excessive cold, *mahjama*, especially *mahjama nari* is applied which provides warmness by increasing flow of the blood.
- 7. Hijamah-bila-shurt, especially Non invasive cupping with fire (mahajjama-nari) is more effective for softening the excessive air perfusion (ghalba-e-riyah) in the conditions such as Qoolanj-e-reehi etc.
- 8. *Hijamah-bila-shurt* is also beneficial for lessening the dislocations of the organs, e.g. cervical vertebral dislocation and fractured ribs dislocations.
- 9. Hijamah provides instant relief from severe pain by dissolution of the causative matter or transfer of the causative matter towards the less sensitive area and increased the muscles strength, e.g. in *Irq-un-Nisa* (sciatica) pain is relived by induction of non-invasive cupping on the medial or lateral aspect of the thigh, low back ache, fibrofaceaitis, muscular strain, frozen shoulder, lumbo-sacral and cervical spondolitis.
- 10. When it is needed to increase the size of any organs then *hijamah-bila-shurt* should be directed on that organ.
- 11. Hijamah-bila-shurt is also effective for reduction of size of any organ, in this situation *mahjama* (cup) should be applied around that specific organ.
- 12. Abul *Qasim Zahrawi* has described that *hijamah-bila-shurt* should be advised especially for such type of areas where *shurt* (incision) cannot be tolerated, such as the surface areas of liver, spleen, breast, kidney, umbilicus etc.
- 13. According to *Ibn-e-Hubal* Baghdadi, *Hijamah-bila-shurt* is also effective in inguinal hernia, when *mahja-ma* is applied at the lower abdomen to pull the intestine above from the scrotum.
- 14. Jurjani has described following six major advantages of the *hijamah-bila-shurt* (non-invasive cupping). It plays an effective role in changing the direction of the matter e.g. *Hijamah-e-pistaan* is beneficial in excessive menstruation; similarly *hijamah* should be done on the abdominal area to check the epistaxis.
- 15. It is beneficial to return the displaced organ to its normal position, e.g. in shoulder dislocation the application of *mahjama* can reduce it easily, it is also useful in inguinal hernia to return the herniated contents to their normal position. One specific advantage of non-invasive cupping is that it causes the deep seated problems to become prominent, e.g. in the case of internal piles, *hijamah-e-maq'ad* is very much effective to make it prominent so that it should be treated properly. *Hijamah-bila-shurt*

shows dramatic effects when it is applied on such type of organs or areas which has lost their sensation and movements. It is beneficial in the drainage of pus from any deep abscess. Non-invasive cupping plays an important role in the pain relief in different ailments.

#### Conclusion

In this paper, we discussed various dimensions of cupping from which one can fully understand the technique and can be able to perform it nicely.

#### - REFERENCES -

- Kabeer Uddin. Kulliyat-e-Advia. Part-1, Matba Daftar-Al-Maseeh, Hvaderabad Deccan; 1951.
- 2. -www.electronicmedicine@emed.htm
- 3. Zakariya Rhazi. kitab-AI-Mansoori. CCRUM, New Delhi; 1991.
- Ibn Sina .Al-Qanoon Part-1 urdu translation by Syed Ghulam Hussain, Matba Munshi Naval Kishor, Lucknow;1930.
- Jurjaani Ahmad-ul-Hassan. Zakhira Khwarzam Shahi Vol-1. Urdu translation by Hadi Hussain Khan, Matba Nami Munshi Nawal Kishore, Lucknow 1920.
- Ibn-Habal, Abul Hasan Ali Bin Ahmad Baghdadi. Kitab-ul- Mukhataraat Fil-Tib. Vol-1; CCRUM, New Delhi.

- Hkm Kabir-Uddin. Kulliyat-e-Nafisi, Vol-I. Matba Daftar-Al-Maseeh Bazal Noor Al-Amar, Hyedrabad Deccan, 1954.
- Al-Kutub-al-sittah (Encyclopedia of Hadith, Sahih-Al-Bukhari, Sahih Muslim, Sunan Abudaood, Jame-Al-Tirmezi, Sunan-An-Nasai,Sunan-Ibn-e-Majah), 3<sup>rd</sup> edition. Darussalam-lil-Nasar wa Tarzia, Makka, Saudi Arabia, 2000: Ahadith no. 1837, 1938-1940, 2886, 3848, 3857-3859, 3861-3862, 3864, 5680, 5683, 5691, 5696-5698, 5700, 5742.
- Chandpuri Kausar. Mujiz-Al-Qanoon. Matba Taraqqi Urdu Beauru, New Delhi; 1984:170.
- Gazrooni, Sadeed Uddin. Kulliyat-e-Sadeedi. (Urdu translation by Syed Abid Hussain), Matba Munshi Naval Kishor, Lucknow; 1911:182-183.
- Ibn Sina. Kulliyat-e-Qanoon. (Urdu translation by Khwaja Rizwan), Matba Khwaja Barqi press, Delhi.
- Kabeer-Uddin M. Ifaada-e-Kabeer Mufassal. Qaumi council baraye-Farogh Urdu, New Delhi; 2001:24.
- Zahrawi, Abul Qasim, Jarahiyat-e-Zahrawiyah. (Urdu translation by Nisar Ahmad Alvi), Matba Dar-ul-Isha'at Kanpur.
- Abul farj Ibn-ul-Kaf Al-Maseehi. Kitab-ul-Umdah Fil Jaraha. Part-I. CCRUM, Govt. of India.
- 15. www.jbrazier@prientalmed.fsnet.co. uk
- Arish Sherwani, A.N. Ansari, Ansari Shabnam, Shagufta Nikhat. Hijamat: The Renaissance Masterpiece of Medical Sciences in Unani System, JISHIM, Vol.8-9 No.15-16-17-18 April / October 2009-2010: 38-41.

## The Relation between Times Progression to Human Health in the Arabic Islamic Heritage

CHALHOUB Sami \*, OMRAN Taleb \*\*, ALI Rula \*\*\*

- \* Prof .Dr. ,The History of Basic Science Dept. Institute for the History of Arabic Science - Aleppo University e-mail :samch47@gmail.com
- \*\* Prof .Dr. Dept. of Basic Science ., Faculty of Civil Engineering Damascus University e-mail: talebomran@yahoo.com
- \*\*\* Rula Ali : Postgraduate Student (Ph.D), The History of Basic Science Dept. Institute for the History of Arabic Science - Aleppo University e-mail: afraa78@scs-net.org

#### - Summary –

The Translation, that started by the beginning of Almansour Caliphate (136- 158 Hijri/754-775 AD), of various ancient civilizations languages into Arabic language had an important role in the introduction and development of Astrology (Ahkam al-nujum), as ancient astrological books were common within the various scientific Islamic media. Natural Astrology, that belonged to the Al-Anwā' Science (meteorology) and was based on observing the effects of planets in the natural elements, had acquired a great popularity in the Islamic World. It avoided some traditional objections against Astrology, because being able to forecast about future meant that there was nothing to be done to improve human life, and consequently astrology would be worthless. In addition, both astrology branches: Choices (ikhtiarat) and Matters (masael) such as choosing the good days and periods and avoiding bad unlucky times for performing various tasks, or identifying various conditions to find lost things, gave a practical significance for Astrology.

Therefore, it is not uncommon for Muslim Arab physicians to have interests in astronomical sciences in general, and astrology in particular since choosing the appropriate time to give a patient a proper remedy was more vital than the remedy itself. They considered it was impossible to choose the suitable time to take medications or to perform bloodletting (fsd) without physicians' having some astronomical knowledge. Many of these physicians, such as at-Tabarī, ar-Rāzī, al-Hasan b. )al)-Bahlūl (1), ¹ allocated chapters with astronomical titles in their medical manuscripts that contributed to give their medical sciences wider scientific prospects.

The importance of this study is in focusing on the subject of "Times" (Azmina) as an important practical aspect of the practical astronomy that helps to offer a clear idea for integration of sciences in the Islamic era, by studying the relation between Times Progression to the Human Health.

Key Words: Times Azmina, human health, illness, hours, seasons alternations.

#### 1. Introduction:

Islamic astronomers allocated a large portion for the Time and Timing in their books, and they tried to interpret and clarify the reason behind its progression, and explained the difference in the time concepts between Arabs and other nations in the Islamic state.

Azmina books emerged from the development of specialized Arabic Al-Anwā' books that were ranked highly in the Arabic Islamic heritage, as a result to the extension of the state after Islam contributed in involvement of the scholars to compile them to prevent their loss within the educational and civilized diversity.

Four Times (*Al-Azmina al-arbaa*') were studied extensively in some of them, and so were the twelve months in both of solar and lunar years in other books.

One Of the clues about the importance of *Azmina* is that it is found within most of the astronomical issues that attracted the attention of the Arab Muslim physicians who studied the subject matter from the translation of "Hippocrates" who associated the knowledge of changes of *Azmina's* states with the knowledge of illnesses' causes .

We studied some aspects of the relation between the progression of times "*Taa'qub al-azmina*" and the human health in the Arabic Islamic heritage, because "*Azmina*" were in the focus of the Arabic astronomers, scholars and physicians.

#### 2. Times in the Arabic Islamic Heritage:

Al-Marzūqī (died in 5<sup>th</sup> Hijri century/11<sup>th</sup> AD) gave in his book "Times and Places (*Al-Azmina wa al-amkina*), the definition of time under the title "A Chapter about Essence

 $<sup>^{\</sup>mathrm{1}}$  The distinguished personalities names in research are written as Fuat Sezgin wrote them.

of Time (Fasl in mahyeat al-zaman)", by writing, "some ancient scholars said that time is the revolution of planets"; Platon said, "it is a moving image of the world similar to the planets"; another said, "it is the movement of the sun in the ecliptic ", and al-Nawbaĝtī reported all that was mentioned, and these sayings are similar".[1] We conclude from the definition that the exact understanding of the Time (Azmina) concept is not linked especially to astronomy, but to the understanding of the ancient scholars' opinions about this concept in the ancient civilizations too. Some of the important Arabic and Islamic manuscripts (books) that included "Time" topic within their contexts are:

1. Al-Birūnī 's Illustration for the Pioneers in Astrology (kitab al-tafhim li-awa'il sina'at al-tanjim) (362-440 h/973-1084 AD): it identified most parts of Time within the astronomy art, which is the third in the book. These definitions were an aid for Astrology (Ahkam al-nujum) which is the last art in the book. It is impossible to understand this science without forming a general idea about time from an astronomical point of view. He said about hours: "hours are of two kinds, equal and unequal. The former, mustawiyyah, are each the twenty -fourth part of the civil day, and are all equal in length. The unequal 'crooked', mu'wajjah, hours are in each case the twelfth part of the day or night, each of them is a half sixth of the day and night".[2] Then he differentiated between the natural and the conventional month by saying, "The month is of two kinds, natural and conventional. The natural month is that period of time required by the moon, situated at a particular distance from the sun east or west, to travel until it reaches the same distance.

As the shape of the illuminated part of the moon corresponds to its distance from the sun, starting with the crescent because it is the starting and final form of the shapes and between them 29½ days and a fraction, but since half a day is not possible, they considered both months as 59 days, is divided into periods of 30 and 29 days according to the course of the sun and the moon. But, this determination is based on the mean progress of the sun and moon or by their corrected rates of movement, for it agrees with the determination of the months by the visibility of the new moon, whether there be a succession of two or three months greater or less than the average or no. The conventional or technical month, however, is the twelfth part of a natural year as near as possible "[2]

And accordingly he differentiated between the natural year and the conventional one:

"The natural year is defined as that period of time during which the four seasons (hot and cold seasons, harvest

and seed time) are completed once. It is measured by the return of the sun to a particular point of the ecliptic from which it set out: it is therefore called a solar year. Its extent is 365 days and a fraction of less than a quarter of a day as we have found, but more than a quarter according to our predecessors have found. This is the natural year, and its months, which are the twelve equal parts into which it is divided, are the solar or conventional months not the natural ones. On the other hand the conventional year is composed of twelve natural months, their length is 354 days and 11/30th of days; such a year is styled lunar. [2]

We notice the ease of liking the natural year with the conventional month, and liking the conventional year with the natural month which reflects the Islamic era understanding of times concept and most aspects of the economic and social life.

- 2. Al-Mughni fi ahkam al-nujum for Ahmad Ibn Jusuf Ibn ad-Daya known as Ibn Hibintā, an astrologer, a physician and an engineer (3<sup>rd</sup> 4<sup>th</sup> Hijri century, 9<sup>th</sup> 10<sup>th</sup> AD): he linked between the hours of the day and night and planets directly, the concept of time in this manuscript reflected the view of astrology (Ahkam al-nujum) to it, he said, "each planet has a day of the week which is concerned of its first hour, and the next planet is concerned with the second hour and so on till they revolve one after another in most hours of the day, the sun has Sunday, and he is the Lord of the first hour of it, the second is for Venus, the twelfth is for Saturn. Jupiter is the Lord of Monday night, and its first hour, then the plants follow to the Monday midday, the Moon is The Lord of Monday, and its first hour, and so on..."[3]
- 3. "Times and Places (*al-Azmina wa al Amkina*) for al-Marzūqī. It is a very important document for times and more developed than the first books about *Anwā*' that mentioned the Arabic Peninsula knowledge about *Al-Anwā*' . one of the distinguished ideas in this book is the use of lunar places (*Manāzil*) to identify the year seasons. It said that, "the astrologers identify the year season by rising the sun in one of the 28 stars, and they give for every of the four times seven stars of them.

They start by the spring season which is summers in Arabs, the stars of this season are al-Shartân, al-Batin, al-Şeria, al-Debarân, al-Haka't, al-Hana't, and al-Zerâa'..."[1]

The difference in astronomical cognizance heritage is simply evident about identifying the beginning of time for old nations. The Arabs, in contradiction to all nations, started by winter. Al-Marzūqī said, "Arabs divide the year into two halves: winter and summer. They start in winter as if they predict the principles and food in the world from it".[1]

## 3. The Relation Between Time Progression and Human Health in Arabic Heritage:

The astrological books that were related to Hippocrates (5<sup>th</sup> century BC.) gave him a reputation that he was an astrologer even though he was a physician, he had acquired both sciences as it could be understood from his speech that was reported in the book "The Objective of the Wise and the Best Result to be Introduced (*Ghayet al-Hakeem and ahaq al-natejateen in at-taqdeem*) for Abu l-Qāsim al-Maǧrīṭī (338-398 H/950- 1007 AD), "Hippocrates concise words are: If Jupiter controlled the sun at the time of solar year change (*tahwil*) the diseases are less and health is plentiful in this year and pregnancy and child bearing is recommended".[4]

The most important that the Arabs had acquired from Hippocrates books is the book of "Knowing the Seasons", that studies meteorology, al-anwā', astronomy and astrology. He explained in it the study of time change in knowing the causes of illnesses, so it was an important source for most of the Arab physicians. The wise Hippocrates said, "The soul inside us was that attracts air to us, and wind changed lives from an aspect to another and changed it from cold into heat, and dryness into moisture, and from happiness into sadness, they changed houses contents of karn (2), or asab (3) silver or drinks or honey or fats and so they heated them once and cooled them once and solidified them a third time because the sun and planets changed the air by their movements and if the air changes, everything would change consequently, and he who knew the times' issues and their aspects knew the greatest cause of the illnesses and causes of keeping Human health".[5]

## 3.1. The relation between hours progression and Human health:

Ibn Hibintā offered rare and distinguished lines that link between hours and human life reported from Abi Ma' šar who reported them from Hermes in the section of Lords of days and hours in the Astrology (ahkam alnujum): "Abi Ma' šar reported from Hermes that of their confidential secrets was that they looked to the Lord of the hour in which the infant was born that made his ascendant (at-tali') for the first year of his birth and inferred of its aspects about his health and illness, and the Lord of the second hour of it was for the treasury in origin and for the body in the second year of the age, ...etc.".[3]

Ibn Hibintā discussed the issue of illness and health within many issues of human life, so they were results for linking the hours with horoscope and planets, and he said, "who was born in Taurus, and it was at night in the hour of the sun, and the moon was in Sagittarius he was feeble and poor".[3]

Ibn Hibintā reported from Indian scholars in the Astrology (*ahkam al-nujum*), the way of judging on the health status of the sick and prognosis. He said, "we found in some of that was reported from Indian scholars when asking about the prognosis of a patient, they set the ascending and calculate from the Lord of the hour to the sum, take a grade and shed three, if you had one or two emaining he would heal by God's will. If three remained he would not, and God knows".[3]

## 3.2. The relation between days progression and Human health:

The Scholar and physician al-Hasan b. (al)-Bahlūl (lived in the seconf half of the 4<sup>th</sup> H. century/10<sup>th</sup> AD.) had reported in his important book "the Clues" (*al-Daláèl*) which is the most comprehensive book about the clues ever known. He reported physicians' sayings such as Demokrit, Hippocrates, Galen, Hunain b. Ishaq and other scholars about *al-anwā*', such as Ibn Outaiba.

In the chapter about meteorology, there was a section about the clues related to the lunar months in which he dealt with the clues of illnesses of every day of the lunar month which made it a reference for the clues of upper traces and illnesses in addition to other benefits. He said, "they mentioned the clues that know from the lunar month, not any specific month, and a clue for ailments in every day of the lunar month: the first night, if he became ill and didn't heal would stay ill the while month, the second night, remains ill, the third night, he was worried about, the fourth, he heals with the help of the physicians... the twenty ninth he heals, and the thirtieth, if he didn't heal, is death was suspected".[7]

Hunain b. Ishaq (194-260 H/ 809- 873 AD) worked with astrology in addition to the upper traces, and in his medical mathematical article "Tide and Ebb", he identified the effect of the moon in its different mansions on tide and ebb and on the secular world and people's health. Some of this article was mentioned in "The Clues"(al-Daláèl). He wrote, "you could know the prognosis of the sick from the rise of the moon and its fall, because those who get sick at the beginning of the month are able to resist illness, and those who get sick by the end of the month are weak to resist illness".[7]

<sup>&</sup>lt;sup>2</sup> Smooth shiny stones that leave no traces.[6]

<sup>&</sup>lt;sup>3</sup> It was suggested that people take the nerves of some un prohibited animals, cut them and change them into beads, and when they are dry, they use it as ornaments.[6]

## 3.3. The relation between seasons progression and Human health:

We notice in studying the relation between seasons progression and human health that the Arab physicians, such as 'Ali b. Rabban at-Tabarī (born in 180 or 185 H./ 796 or 801 AD, and died in about 250 H./ 864 AD), Abu Bakr ar-Rāzī (died in 313 H/925 AD) and al-Hasan b(al)-Bahlūl depended on Hippocrates's book "Knowing the Seasons", that encompassed everything about the progression of the four seasons on health, at-Tabarī reported the relation between a year, wind and health, "If the year had a dry and clear air, and everything appeared in its time illnesses will be little and was a good year..."[5]. And he mentioned the relation between the seasons, wind and health, "if the winter was dry with northern wind, and the spring was rainy with southern wind, the summer would have mildew, fever, ophthalmia, and diarrhea, especially for those who was cold and wet.[5]

We notice that there is a correlation between seasons and wind because times of wind blowing are related with the fall of the fixed stars and their rise. Al-Marzūqī said in mentioning the four winds and their directions, "Southern Direction from the rise of *Souhel* to the rise of Pleiades *al-Şeria*, *Siba*, from the rise of Pleiades *al-Şeria* to Uras Major, and North, from Uras into the fall of Vega, and *Doubour* from the fall of Vega to the rise of *Souhel*.".[1] Because the rise of stars had certain periods in the four seasons of the year.

Ar-Rāzī didn't make reference to Hippocrates only, but also commented on the explanations of Galen, for example, he reported Hippocrates "Fevers follow lack of rain", [8], and mentioned two quotes from Galen, in one of them, he said, "Fever occurs in hot humid, dry air, and infrequently happen in cold air. Notice the temperature of the air, the rain nothingness and whether it was from the North or the South, because it was great". [8]

Then ar-Rāzī commented on the same idea, which prove his mastership of all previous sciences, and having sufficient experience that qualified him to express his view "What Galen had mentioned in explaining this is clear, and he means that joining interference of the wind to the interference of the hot and cold; humid and dry period fostered this and improved its clues.

An example of this is that if the spring was southern the spring illnesses were abundant and stronger. In contrast, with fluctuations of times against each other, illnesses may happen. The change of time from its specific nature would change it, and fluctuations of times against each other gradually in the long run effects health".[8]

#### We conclude the following:

1-The importance of studying the astrological medical manuscripts to cover some aspects of Al- $Anw\bar{a}$ ' science , and the science of astrology.

2-The translation related to astrology books into Arabic played an important role in developing Arabic Islamic Astrology and justified the existence of the theoretical astrology.

#### **REFERENCES** -

- Al-Marzūqī Abu 'Ali Ahmad Ibn al-Hasan, "Times and Places (al-Azmina wa al- Amkina). editor Khalil al-Mansour, Scientific Books Publishers Beirut, 1996, Lebanon, 103, 150, 103, 314.
- Al- Birūnī Abu l-Rayhan Muhammad Ibn Ahmad, "The explanations for the Pioneers in Astrology (kitab al-tafhim li-awa'il sina at al-tanjim), ed. 'Ali Musa, 2003, Ninawa, Damascus, 55, 131, 131-132.
- Ibn Hibintā, 1987, Al-Mughni fi Ahkam al-nujum, 1st Vol. edited by Fuat Sezgin, Institute of History Arabic and Islamic Sciences, Frankfurt, Federal Republic of Germany, 235- 243, 336-350, 342, 337.
- al-Maĝrīţī Abi l-Qāsim Maslama Ibn Ahmad, The Objective of the Wise and the Best Result to be Introduced (*Ghayet al-Hakeem and ahaq al-natejateen in at-taqdeem*), Reviewed H. Reter, 1927, Aukostine ,326.
- at-Tabarī Ăli b. Rabban, The Paradise of Wisdom in Medicine "Firdausu' l-Hikmat",1928, Aftab Publishers, Berlin, 512-513, 514, 514.
- Ibn Manzour Abi al-Fadel Jamal Eddin Muhammad Ibn Makram, Lisan al-Arab, 5<sup>th</sup> ed., Sader Press, 1992, Beirut, Vol. 13/341, Vol. 1/603.
- Ibn (al)-Bahlūl Al-Hasan, Kitab Al-Daláèl, Edited And Commented By Dr. Joseph Habbi, Publications Of Institute Of Arab Manuscripts, Arab League Educational Cultural And Scientific Organization, 1987, Kuwait, 70,82.
- Ar-Rāzī Abū Bakr Muhammad B. Zakarīyyã, Kitābu' l- Hūwī Fi' t-Tibb, 1963, Published By The Dairatu' l-Ma'arifil- Osmania, Hyderabad, India, Ad-dakan, Vol. 15 1st.ed. 158, 158-159.

## **History of Hijamat**

#### Mohd NAYAB<sup>1</sup>, Mohd ANWAR<sup>2</sup>, A.M.K.SHERWANI<sup>3</sup>

- <sup>1</sup> Lecturer, Department of Ilaj-Bit-Tadbeer, H.S.Z.H.Govt./Auto. Unani medical College & Hospital, Bhopal, India.
- <sup>2</sup> Reader, Department of Moalejat, National Institute of Unani Medicine, Bangalore, India
- <sup>3</sup>Lecturer, Department of Hifzane Sehat, National Institute of Unani Medicine, Bangalore, India

e-mail: mohd.nayab@rediffmail.com

#### **Summary**

Hijāmat is a mode of treatment, which is carried out by creating partial vacuum in the cupping glasses, placed on the body surface by mean of fire or suction, in order to evacuate morbid material or to divert the material from the deeper tissues of diseased part, or to return a displaced organ to its normal position or to encourage the blood flow to the site of Hijāmat. Hijāmat was particularly used among the Chinese, Babylonians, Egyptians and Greeks etc. The pottery cups, hollowed out animal horns and bamboo cups were used commonly for the purpose. In Greece (Unan) the use of Hijāmat dates back to that period when most of the physicians were trapped in the superstitious believes. A book has been written by Hippocrates on Hijāmat and Fasd which was later translated by Yuhannā-bin-Māswaih into Arabic and named as Kitāb fil-Fasd wa'al-Hijāmat.

The Muslim physicians during the middle ages used and further developed the Ilāj bil-Hijāmat theoretically as well as practically. The history and Unani medical books reveal that it was among the most popular methods of treatment in all communities of that period. Even a full-fledged book kitāb fil-Hiājmat was written by Rabban Tabari, which is available in the library of Bāsil Halab. In further development of this aspect, there are so many valuable contribution of different physicians of that time as Zakariya Razi, known as Razes in west (850-923 A.D), Ali Ibn Abbās Majūsī, known as Haly Abbās in West (930-994 A.D), Abulqāsim Zahrāwi, known as Abacuses in West (936-1036 A.D), Ibn Sina, known as Avicenna in West (980-1037 A.D), Ismāil Jurjāni (1136 A.D), Ibn Hubal (1213A.D) and Ibn-ul-Quf al-Masēhī (1233-1286 A.D).

Key Words: Hijamat, Vacuum, Cupping Glasses, Bamboo Cups

The word *Hijāmat* has been derived from the Arabic verb *Hajama*. It has different meanings which are mentioned in different dictionaries and texts. One of the meanings of *Hajama* had been adopted by the Arabic physicians.

It literally stands for sucking.

Ibne Manzoor mentioned in Lisan-ul-Arab:

Al-Hajama is to suck. When a baby sucks the breast, it is said that 'hajama al sabyo sadya Ummihi (the baby sucked the breast of his/her mother) and when he/she does not suck, it is called 'ma hajama al sabyo sadya ummihi (the baby did not suck the breast of his/her mother).¹

This meaning is very closed to the technical meaning of *Hijāmat*, because in ancient time and middle ages *Hijāmat-e-Ghair Nariya* was carried out by sucking, through the narrow opening of the hollowed out animal horn, which was placed on the site of *Hijāmat* by the mouth. And still it is in practice in certain rural areas. But nowadays cupping glasses made up of glass or wood are used for sucking purpose and vacuum is created by vacuum pump.

Hijāmat is a mode of treatment, which is carried out by creating partial vacuum in the cupping glasses, placed on the body surface by mean of fire or suction, in order to evacuate morbid material or to divert the material from the deeper tissues of diseased part, or to return a displaced organ to its normal position or to encourage the blood flow to the site of Hijāmat.

#### Synonyms of Hijāmat

Singhi lagana and Pachna lagana – Hindi <sup>2</sup> Cupping – English Jiaofa and Bafuanfa – Chinese <sup>3</sup>

#### Some Old Arabic Terms relevant to Hijāmat

Hijāmat: Some physicians pronounce it as Hajāmat, but the actual pronunciation is Hijāmat, as it has been mentioned in Al-Qāmūs-ul-Muhēt.<sup>4</sup>

"Its occupation is called *Hijāmat* like *Kitābat*" (It is written by giving *Jar/Zer* on its first letter)

In another Arabic dictionary, *Mukhtar-ul-Sehah* it has been mentioned as follows.<sup>5</sup>

The noun is Hijāmat with Kserah.

According to *Kabīruddēn* when the word, *Hijāmat* is merely used, it means *Hijāmat-bil-Shurt*.<sup>6</sup>

- ❖ Ihtijām: This is an infinitive of an Arabic verb 'Ihtaja-ma'. It means to be cupped.
- **❖** *Muhtajim:* this is active particle; derived from the infinitive '*Ihtijām*' which means person to be cupped.
- **❖ Hajjām:** This is an exaggerative noun of verb '*Hajama*', which means Cupping-performer or Cupping-operator.
- ❖ Mihjamah and Mihjam (Pl. Mahājim): The instrument which is used during Hijamat is called Mihjamah.<sup>7</sup>
- ❖ The instrument which is used for the scarification or pricking the skin in case of *Hijāmat-bil-Shart* is also called *Mihjamah*, as it is mentioned in *Lisān-ul-Arab*:

*Al-Mihjam* is the instrument in which blood of *Hijāmat* is collected during suction and the scarificator of cupping performer also is known as *Mihjam*.<sup>1</sup>

- o *Mahjam* (Pl. *Mahaajim*): This is adverb of *Hajama*, denoting the site of *Hijamat*.
- Mishrat (Pl. Mashārit): This is the instrument, which is used for the scarification or pricking the skin (Blade, Scalpel).

#### Some New Arabic Terms relevant to *Hijamat*

- Al-Moālajāt bil-Kāsāt (Cupping Therapy): This word is used to denote the Dry Cupping, in which no blood is sucked out.9
- Al-Moālajāt be-Massin wa-Tasrēb-il-Dam (Blood Letting): this word is used to denote the wet cupping, in which the morbid materials are sucked out from the site of Hijāmat.9
- ➤ *Al-Moālajāt bil-Kāsāt-wa-Mass-il-Dam* (Cupping and Bloodletting): this word is used when we perform dry cupping and wet cupping simultaneously.<sup>9</sup>
- Al-Moālajāt bil-Kāsāt ma' Amle Kudūsin au-Wakhzin (Prick Cupping): this word also indicates the wet cupping.9
- ➤ Al-Hijāmat-ul-Jāffah: It is used for dry cupping.9
- ➤ Al-Hijāmat-ul-Ratabah: It is used for wet cupping.9

#### Hijāmat in ancient period

In history the time span since prehistoric period to the sixth century AD is known as ancient period.<sup>10</sup>

A long duration of early human life and culture is almost obscure and beyond the approach of history, so it is very difficult to say anything exactly about that period. But this fact also may not be denied that the human being, since its existence on this terrestrial globe has been making efforts to get relief from the pain and ailments and also has been trying to develop various new methods of treatment, which can help overcome the health problems. So *Hijāmat* may also be the result of those efforts.

Whatever information is available in the record of history in form of monuments and pictures shows that the *Hijāmat* is an ancient method which was particularly used among the Chinese, Babylonians, Egyptians and Greeks etc. The pottery cups, hollowed out animal horns and bamboo cups were used commonly for the purpose.<sup>11</sup>

Regarding the earliest evidence of use of *Hijāmat* in Egypt a noble writer says "the earliest recorded evidence was discovered in Egypt in a document Eber's Papyrus dating from 1550 BC.<sup>12,13</sup>

In China also *Hijāmat* was used as a treatment for various ailments. Its use among Chinese dates bake about 2000 BC. According to Dr. Ghassan Jafer," the treatment by the air cups in the internal diseases has been mentioned in the book of *Al - Ambratoor al - seeni* about 4000 years' ago.<sup>11</sup>

But another writer Subooti Dhamanenda, Director, Institute of Traditional Medicine, Portland, describing about the Chinese cupping therapy, writes regarding in history in China "the earliest use of cupping is recorded, is from the famous Taoist, alchemist and herbalist, Ge Kong (281-341 AD). The method was described in his book named 'A hand book of prescriptions for emergencies' in which the cups were actually animal horns used for draining pustules." <sup>3</sup>

In **Greece** (*Unan*) the use of *Hijāmat* dates back to that period when most of the physicians were trapped in the superstitious believes. They assumed that diseases were caused by penetrating of devils in to the body of patients. Therefore, they used to perform the *Tagwēr* (trephination) to drive away the devils from the body. Some times Hijāmat was also done to expel out the devils along with the blood. But when Hippocrates (Buqrāt), Father of Medicine, appeared in the medical world, he directed the medicine towards the scientific bases and gave the concept of Akhlāt (humors). He believed that the health is based on the correct balance of four Akhlāt and any imbalance in its quantity or quality may cause the diseases. Thereafter, in the light of this concept, it was hypothesized by the physicians, following Hippocrates, like Galen (Jālīnūs) that the blood letting through this method might maintain that balance of Akhlāt, mentioned by him9. A book also has been written

by *Hippocrates* on *Hijāmat* and *Fasd* which was later translated by *Yuhannā-bin-Māswaih* into Arabic and named as *Kitāb fil-Fasd wa'al-Hijāmat.* <sup>14, 15, 16, 17</sup>

Among the **Indians** mostly horn cups were used for this purpose. <sup>89</sup> Later, the horn was replaced with the bamboo, pottery and glass cups but the previous method is still used in rural areas.

The ancient **Arabs** although were living in desert, but were much developed in culture, literature and various fields of knowledge. They were much familiar with the medical science also, but the medical science was confined only up to the knowledge of *Hijāmat*, *Kayy* (cauterization) and the properties of some herbs and plants. *Hijāmat* was the most popular mode of treatment in comparison to others. It has been reported that its largest use was in *Āshūrī* tribe among the Arabs.<sup>11</sup>

After the migration of Muslim Physicians with their medical literature including Hijamat therapy, introduced to the Europe through Spain.<sup>11</sup>

### Hijāmat during the Days of Holy Prophet (( )

More than sixty Ahādēth (traditions) related to cupping are attributed to the Prophet (26). According to these Ahādēth the Prophet (26) not only confirmed its effectiveness but also advised people to cure themselves through it, he determined its sites on the body and explained the most favorable time for it, indicating the specific day time, week's days and dates of lunar month, and precautions to be taken by the person to be cupped before and after the treatment. Some sayings of the Prophet (26) are mentioned below:

Narrated Jabir bin Abdullah "I heard the Prophet (\*\*) saying, "If there is any healing in your medicines, then it is in cupping, a gulp of honey or branding with fire (cauterization) that suits the ailment, but I don't like to be (cauterized) branded with fire". 18

*Mālik* told me that he was informed that the Prophet ( said, "If any medicine can cure the disease, that is cupping which is very effective". 19

It is narrated by *Anas* that the Prophet (ﷺ) said, "In fact, the best of treatments, which you carry out, is the cupping and marine Saussurea".<sup>20, 21, 22, 23</sup>

The Prophet ( said, "Indeed, the best of the treatments which you carry out are the cupping and Venesection".

It is narrated by *Anas* that the Prophet (PBUH.) got cupped on *Akhd'ain* (both side of the neck) and *Kāhil* (Inter

scapular region), on the  $17^{th}$ ,  $19^{th}$  and  $21^{st}$  day (of a lunar month).<sup>24</sup>

It is narrated by *Abu Hurairah* that the Prophet () said, "If there is any beauty in the treatments, which you carry out, that is cupping". 25, 26

It is narrated *Ibne Abbas* "The Prophet ( ) was cupped while he was in a state of Ihram". 20, 27, 28, 29

It is reported by *Ibne Abbās* that the Prophet (\*\*) got cupping, while he was *Muhrim* and also got cupping, when he was *Sāim* (On fast). <sup>20, 28, 29</sup>

#### Hijamat during middle era: -

The Muslim physicians during the middle ages used and further developed the *Ilāj bil-Hijāmat* theoretically as well as practically. The history and *Unani* medical books reveal that it was among the most popular methods of treatment in all communities of that period. Even a full-fledged book *kitāb fil-Hiājmat* was written by *Rabban Tabari*, which is available in the library of *Bāsil Halab.*<sup>30</sup>

Nearly in all and every medical book of that time, containing the chapter of *Usūl-e-Ilāj Hijāmat* has been mentioned in detail.

In further development of this aspect, there are so many valuable contribution of different physicians of that time as *Zakariya Razi*, known as *Razes* in west (850-923 A.D.), *Ali Ibn Abbās Majūsī*, known as *Haly Abbās* in West (930-994 A.D.), *Abulqāsim Zahrāwi*, known as Abacuses in West (936-1036 A.D.), *Ibn Sina*, known as Avicenna in West (980-1037 A.D.), *Ismāil Jurjāni* (1136 A.D.), *Ibn Hubal* (1213A.D.) and *Ibn-ul-Quf al-Masēhī* (1233-1286 A.D.).

*Rāzi* has described the cure of various diseases by *Hijāmat* in his book *Al Hāwi* and *Al Mansoori*. He writes under the treatment of *Irq-ul-Nisā*' (Sciatica) in *Al Hāwi* "if the thick and hard morbid materials are collected in hip, *Hijāmat* becomes necessary and has a significant role also.<sup>31</sup>

Ali Ibne Abbās Majusi has also described the types, sites, indications, precautions and the most accurate time about Hijāmat, in the second volume of Kamil-ul-Sana'a under the chapter of Ilāj-bil-Yad which is done in muscles.<sup>32</sup>

*Abul Qasim Zahrāwi* has described the *Hijamat* in his book *Al Tasreef*. Apart from its types he has also mentioned the following sites of *Hijamat*.

- ➤ Nuqrah (Nape)
- ➤ *Kāhil* (upper part of the back/inter scapular region)
- ➤ Akhd'ain (both lateral margins of the neck
- Zaqan/Ziqan (chin)

- Katifain (both shoulders)
- ➤ Us'us (coccyx)
- > Zandain /Zindain (both forearms)
- > Sāgain (both shanks)
- ➤ *Urqubain* (both Achilles tendons). <sup>33</sup>

*Ibne Sena* has discussed about *Hijāmat* in the first volume of *Al Qanoon-fil-Tibb*. Along with the description of *Hijamat* in detail he has pointed out certain important aspects as follows:

- (A)For the local evacuation of humors *Hijāmat* is better than *Fasd*.
- (B) *Hijāmat* should be preferred in individuals with diluted blood than in concentrated blood.
- (C) *Hijāmat* is less beneficial in obese individuals having viscid blood, because it is difficult to suck the blood due to its viscosity.<sup>34</sup>

Ismail Jurjāni also described all the aspects of Hijāmat. Apart from this he also mentioned the age limits for Hijamat. According to him, Hijāmat is contraindicated in children below the age of two years and in elderly persons above the age of sixty years.<sup>35</sup> This age limit is particularly to Hijāmat-bil-Shurt.

*Ibne Hubal* also discussed about the *Hijāmat*. He writes in his book *Kitabul Mukhtarāt*, "*Hijāmat* sucks out the blood from those small blood vessels which are scattered in the muscles and skin, so it does not produces weakness as in the case of *Fasd*. It reduces the congestion from the particular organ and the adjacent organs.<sup>36</sup>

*Ibn-ul-Quf* has mentioned the *Hijāmat* vividly in his book *Al-umdah-fil-jarāhat*. He described *Hijāmat-bil-shurt* and *Hijāmat-bilā-shurt* in two separate chapters. Explaining the purpose of *Hijāmat*, he writes: "the sanguineous material which is to be evacuated may be in any of the four sites:

- 1. Superficial part of the body
- 2. Deeper part of the body
- 3. Both deep and superficial parts of the body.
- 4. In between the deeper and superficial part of the body.

In case of the first condition, it will be evacuated by *Hijāmat*, in second and third will be drained by the *Fasd* (venesection) and in fourth by *Tālēq* (leeching).<sup>37</sup>

#### **Conclusion:**

It was a very popular mode of treatment in older time but as the time passed the rules of *Hijāmat* were gradually forgotten due to negligence, dereliction and abstention until those rules were obliterated and lost except few ones. Due to the improper performance by some medical persons it did not achieved the expected results and people started to avoid it. Some physicians did not take care about the indications, contraindications, time and sites of *Hijāmat* so the people did not achieves the promised benefits. Apart from this negligence much emphasis is being given these days.

#### REFERENCES-

- 1. Ibne Manzur. Lisan-ul-Arab. Vol. 7th. Beirut: Dar Sadir; YNM: 332.
- Ferozuddin Maulvi. Feroz-ul-Lughat. Delhi: Kutub Khanah Hamidiah; 1987: 160, 443.
- 3. http://www.itmonline.org/arts/cupping htm
- 4. Ferozabadi. Al Qamus-ul-Muheet. Vol. 1st. YNM: 869, 1410.
- Rāzi. Mukhtar-ul-Sehat. (Edited by Mahmud Khatir). Part 1<sup>st</sup>. Maktaba-e-Lebanon Nashirun; 1994: 53.
- Kabiruddin M. Tarjuma wa Sharh Kulliyat-e-Nafisi. Vol.2<sup>nd</sup>. New Delhi: Idara-e-Kitabul-Shifa; 1954: 453-54.
- Kabēruddēn M. Kulliyāt-e-Qānūn. Pakistan: Sheikh Mohd Basheer and Sons; 1930: 344-350.
- Crouwn JM. Arabic-English Dictionary. New York: Spoken Language Service Inc; 1976: 465.
- 9. Husainī A. *Mu'jizāt-ul-Shifā' bil-Hijāmat wa'l-Kāsāt-il-Hawā*. Cairo: Maktabat-ul-Qur'ān; 2003: 5-10.
- Qadēr A. Tārēkh-e-Tibb wa-Akhlāqiyāt. Delhi: A'immah Publications;
   2001: 19.
- Ghassan J. Tibb-ul-Hijamah. Beirut: Dar-ul-Harf-il-Arabi; 2005: 14, 54-55.
- 12. http:// health. Leaninfinfo.org/alternative-health/cupping.htm#wh.
- 13. http://www.mssussex.com/therapies/cupping.htm.
- Ibne Abi Usaiba. Uyūn-ul-Anbā' fi Tabqāt-il-Atibba. (Urdu Translation by CCRUM). Vol. 1st. Delhi: Ali Corporation of India; 1990: 337.
- Jāfari SAH. Tārēkh-e-Tibb wa Atibbā-e-Qadēm. Lucknow: Nāmi Press; 1975: 39.
- 16. Jēlānī G. Tārēkh-ul-Atibbā. Lahore: Nadēm Yunus Press; YNM: 365.
- Nagrami H. Unani Advia-e-Murakkaba. Lucknow: Khursheed Book Depot; 1995: 283.
- Bukhari Abu Abdullah. As-Sahih Al-Bukhari (Edited by M. Muhsin Khan). 5<sup>th</sup> ed. Vol.7<sup>th</sup>. New Delhi: Nusrat Ali Publication; 1984: 395-453.
- Mālik-bin-Anas *Imām. Moattā Imām Mālik* (Edited by Mohammad Fuwād Abdulbāqī). Vol.2<sup>nd</sup>. Beirut: Idārah Ihyā-ul-Turath-il-Arabī; YNM: 974.
- Bukhāri Abu Abdullah. As-Sahih-Al-Bukhari (Edited by Mustafā Dēb Al-Bughā). Vol.5th. Dār Ibn Kasēr al-Yamāmah; 1987: 2156-2157.
- Muslim-bin-Hajjāj. As-Sahēh-Al-Muslim (Edited by Mohammad Fuwād Abd-ul-Bāqi). Vol.3<sup>rd</sup>. Beirut: Idārah Ihyā'-ul-Turāth-il-Arabi; YNM: 1204-1205.
- Shifā'i Abu Abdullāh. Musnad-ul-Shifā'i. Vol.1st. Beirut: Dār-ul-Kutub-il-Ilmiyah; YNM: 191.
- Abu-Owānah Yāqūb-bin-Is'hāque. Musnad abi Owānah. Vol.13th. Beirut: Dār-ul-Ma'rifah; YNM: 357.

- Tirmizī Abu Īsā. Sunan-ul-Tirmizī. (Edited by Ahmad Mohammad Shākir and others). Vol.4th. Beirut: Idārah Ihyā'-ul-Turath-il-Arabi; YNM: 390-391.
- Qazvaini Abu Abdullāh. Sunan Ibn Mājah (Edited by Mohammad Fuwād Abd-ul-Bāqi). Vol.2<sup>nd</sup>. Beirut: Dār-ul-Fikr; YNM: 1151-54.
- Sajistāni Abu Dāwūd. Sunan Abi Dāwūd. (Edited by Mohammad Mohiyuddēn Abd-ul-Hameed). Vol.4th. Beirut: Dar-ul-Fikr; YNM: 4-5.
- Muslim-bin-Hajjāj. As-Sahēh Al-Muslim (Edited by Mohammad Fuwād Abd-ul-Bāqi). Vol.2<sup>nd</sup>. Beirut: Idarah Ihyā'-ul-Turāth-il-Arabi; YNM: 862
- Sajistani Abu Daud. Sunan Abi Daud (Edited by Mohammad Mohiyudden Abd-ul-Hameed). Vol.2nd. Beirut: Dar-ul-Fikr; YNM: 309.
- 29. Qazvaini Abu Abdullāh. Sunan Ibn Mājah. (Edited by Mohammad Fuwad Abd-ul-Bāqi). Vol.1st. Beirut: Dār-ul-Fikr; YNM: 537.
- Nagrāmi H. Tārēkh-e-Tibb. New Delhi: Qaumi Council Barā'e Faroghe-Urdu Zabān; 1999: 84, 210, 254.

- 31. Rāzi Z. Kitāb-ul-Hawi fil-Tibb. Vol. 11. Hyderabad: Dāerat-ul-Marif; 1962: 101,124,131, 150, 184, 252, 263, 264, 268, 269, 273.
- Majūsī A. Kāmil-ul-Senā'a. (Urdu Translation by Kintūrī). Vol.1st. Lucknow: Munshi Naval Kishore; 1889: 531-534.
- 33. Zahrawi AQ. Al-Zahrawi. Lucknow: Matba' Nāmi; 1908: 180-185.
- 34. Ibne Sena. Al Qānoon fil-Tibb. (English Translation by Jamia Hamdard). Vol.1st. New Delhi: Jamia Hamdard; 1995: 321-323, 287.
- Jurjāni Ismāil. Zakhērah Khawārzam Shāhi. (Urdu translation by Hādi Hasan Khān). 1<sup>st</sup>ed. Vol.3<sup>rd</sup>. Lucknow: Munshi Naval Kishore; 1136: 222-223.
- Ibne Hubal. Kitabul Mukhtarāt fil Tibb. (Urdu translation by CCRUM).
   Vol.1st. New Delhi: Ministry of Health and FW. Govt. of India; 2005: 277-78.
- Ibn-ul-Quf. Kitabul Umda fil Jarahat. (Urdu Translation by CCRUM).
   Vol.1st. New Delhi: Ministry of Health and FW. Govt. of India; 1986:194-200.

## 

#### Attendance:

- 1. Dr Abdulnasser KAADAN
- 2. Dr Nil SARI
- 3. Dr Faisal ALNASİR
- 4. Dr Ayşegül DEMİRHAN
- 5. Dr Mustafa SHEHATA
- 6. Dr Sharif Kaf ALGHAZAL

#### Appology:

- 1. Dr Hajar BİN ALİ
- 2. Dr Hussain NAGAMIA
- 3. Dr Mahdi MOHAGEG

#### Agenda:

- 1. Journal
- 2. Ethical İssues
- 3. Website
- 4. Membership
- 5. Prizes to the best 3 posters
- 6. Group photo and presentations
- 7. Next meeting

#### **Minutes:**

The committee members thanked Dr. Nil SARI for organizing this wonderful conference where 200 participant from around the world in attended this meeting which was held in İstanbul from 26-28 Oct. 2010.

#### 1. Journal

The President thanked Dr. Ayshagul for her continuous support offered to the journal.

Uptill now 18 issues have been published. However Dr. Ayshagul has a debit of \$ US 350. The members promised to settle this amount to her.

Dr. Abu Shawireb from Libya will try to get financial support for the journal from Libya. The president has to write a letter in this issue.

The following was decided:

- Each issue has to be sent to Dr Kaf ALGHAZAL before printing so it would be put in the website.
- A fee of US \$ 35 will be charged from each author for each article that they submit for publication.
- The WHO EMRO Indexing approval has to be written in the journal. Dr Kaadan will follow up this matter.
- Each board member has to review issue 18 and send their comments to Dr Ayshagul by November 2010.
- A "peered reviewed" statement has to be written in the journal.

#### 2. Ethical Issues

Dr. Kaf Al Ghazal said that the society should take care also of ethics beside the historical aspects. It was agreed.

#### 3. Website

- The fee for maintaining the website will be covered from the fee subscriptions. Dr.Kaadan will take care of it.
- All the abstracs from this conference has to be published in the website. Dr Nil will send it to Dr Kaf al Ghazal.
- Dr Faisal suggested that a short CV and photo of each board member has to be published in the ISHIM Website. All agreed and it was decided that all members should send their CVs and photos to Dr Kaadan by November 2010.

#### 4. Membership

- Dr. Faisal suggested to give an offer of fee discount to all new members who apply during the conference. It was agreed.
- Dr. Faisal also suggested that at the end of each 2 years, a list of members names be included in the journal. It was agreed.

Dr. Kaadan will send the old list to Dr Faisal for updating and organization.

- All the Feer for the new members received by Dr. Faisal (3 during this year and few more during the conference) will be handed to Dr.Kaadan.

## MEETING OF THE EXECUTIVE BOARD OF DIRECTORS OF ISHIM TUESDAY 26/10/10 ISTANBUL / TURKEY

- 5. Prizes to be offered for the best 3 posters
  - Dr. Kaadan and Dr. Nil will review the posters to nominate 3.
- 6. Group photo with officials.
- It was agreed to make a trial to meet the Turkish President and the Prime-Minister to introduce ISHIM to them.
- It was agreed to take a group photo with the president of İstanbul University.
- It was agreed that in the opening session of each ISHIM conference, the president will introduce the board members to the audiance.
- 7. Next meetweg and conference The following was agreed:

- The next conferance will be in Tehran Iran in April 2012.
- The President is to write request letter to:
- Iranian officials to ask about the possibility of holding the conference in Iran.
- To the Malaysian officials for conducting the conferance in Malaysia.
- The possibility of holding ISHIM conference with Dr Ayshagul conference in Turkey next year. *The only problem is that there is no enough financial support.*
- Dr. Nil SARI to call Dr Ihsan-Uldeen Uglo to find out the possibility of introducing ISHIM to the Islamic countries.

The meeting was adjourned at the afternoon of same day.

### SCIENTIFIC EVENTS

## 42nd World Congress of the International Society for the History of Medicine

It was held in Cairo in 10-13 October 2010 www.ISHMcongresscairo2010.com

#### **Congress President**

Prof. Dr. Giorgio Zanchin

#### **Contact Address**

Prof. Dr. M. Nasser Kotby

11, El Ansary St., Manshiet El Bakry, E.T.11341 Cairo, Egypt

Tel: (20) 101 150 593 Fax: (20) 22 91 54 34

e-mail: nkotby@cng.com.eg - mnkotby@gmail.com

#### **Address for Abstract:**

abstracts@ISHMcongresscairo2010.com

#### 5<sup>th</sup> International Congress of the International Society for the History of Islamic Medicine

It was held with the collaboration of the International Society for History of Islamic Medicine and Istanbul University in İstanbul, Turkey, during October 26-28, 2010.. Opening Speechs were made by the Congress Presidents ,Prof.Dr.Nil Sarı and Prof.Dr.Şafak Sahir Karamehmetoğlu and ISHIM President Prof.Dr.Abdul Nasser Kaadan .Many scientific papers were present in this meeting.This congress continued 4 days and congress members visited many historical places of Istanbul.

## Istanbul 2010- Health in Istanbul – From the Past to Present

It was held in İstanbul in Turkey during 3-6 November 2010

#### **Congress Presidents:**

Prof. Dr. İbrahim Başağaoğlu

Prof. Dr. Ayşegül Demirhan Erdemir

#### Contact

Dr. Hakan Ertin

e-mail:ertin@gmail.com

#### Heilbad Kultur in Europa

This meeting was held in Duszniki Zdroj in Poland during 19-20 May 2011.It was about Hot Springs and He-

aling Waters. It was organized by Prof.Dr.Bozena Plonka –Syroka from Wroclaw ,Poland .Prof.Dr.Ayşegül Demirhan Erdemir,Prof.Dr.Arın Namal and Assist Prof. Dr.Mahmut Gürgan gave original and valuable papers in this congress .

## 3. International Congress for Medical Ethics and Law(Ethics Committees)

This international Congress was held in Mannheim in Germany during 28-30 May 2011 by Institut für Deutsches, Europäisches und Internationales Medizinrecht, Gesundheitsrecht from Germany und Bioethik der Universitäten Heidelberg und Mannheim- IMGB from Germany and Society for Medical Ethics and Law from Turkey. President of this meeting was Prof.Dr.Jochen Taupitz.Its topics was Ethical Boards.I6 papers of Turkish and German scholars were present in this congress.

## The History of Geology and Medicine -An International Conference

1-2 November 2011-London

It was held in London and Prof.Dr.Aysegul Demirhan Erdemir from Turkey gave a paper on Turkish Hot Springs.

#### **Contact:**

Prof.Dr.Richard Moody:

e-mail:rtj.moody@virgin.net

## 5<sup>th</sup> Balkan Congress on the History& Ethics of Medicine

It was held in Istanbul during 11-15 October 2011. It was organized by the Turkish Society for the History of Medicine, the Balkan Association for the History & Philosophy of Medicine and the Society for Medical Ethics and Law. In this congress, many original papers were present and the Congress Book was published.

#### Symposium on Culture of Health Cures in Europe-II Bursa (Turkey), 7-8 June 2012

It was held by Uludag University, Medical School, Department of History of Medicine and Ethics and Istanbul University Medical School, Department of History of Medicine and Ethics in Bursa in Turkey. Congress presidents were Prof. Dr. Ayşegül Demirhan Erdemir and Prof. Dr. Arın

Namal. This congress was made with the Cooperation of Turkey and Poland .

## 43rd Congress of the International Society for the History of Medicine-Padua-Abano Terme (Italy)

It was held in Padua in Italy during 12-16 September 2012

#### **Contact:**

www.ishm-congress2012.org

"Health, Culture and the Human Body"

It was made in Istanbul during 13-15 September 2012

Contact:

Assoc. Prof. Dr. Hakan Ertin e-mail: hakanertin@gmail.com

2 nd International Congress on the Turkish History of Medicine

 $12^{\mathrm{th}}$  National Congress on the Turkish History of Medicine

## 2nd Symposium of the Turkish History of Dentistry with International Participation

It was held in Istanbul in 10-13 December 2012. Many scientific scholars were present in these meetings. Congress presidents were Prof.Dr.Aysegül Demirhan Erdemir, Prof. Dr.Öztan Usmanbas and Prof.Dr.Arın Namal. These meetings continued 4 days.



Prof.Dr.Nil Sarı in the Congress of ISHIM in Istanbul in 2010



Prof.Dr.Abdul Nasser Kaadan in the Congress of ISHIM in Istanbul in 2010  $\,$ 



ISHIM Executive Committee Members' Meeting in Istanbul Congress of ISHIM in 2010.




Participants in Balkan Congress in Istanbul in 2011



Prof.Dr.Jochen Taupitz in Mannheim Congress



Prof.Dr.Arın Namal and Prof.Dr.Ingrid Kastner in Spa Culture Congress in Poland in 2011



Prof. Dr. Aysegul Demirhan Erdemir and Dr.Richard Moody in London Congress in 2011



Prof.Dr.Aysegul Demirhan Erdemir in the Congress  $\,$  in Istanbul in 2012

# الجمعية الدولية لتأريخ الطب الاسلامي International Society for the History of Islamic Medicine

# (ISHIM) <u>طلب التحــاق</u> Application for Membership

ية قطري) (Regular member (\$25 or QR 95) Student member (\$10 or QR36.50) قطري) Name :	
Occupation/work :	المهنة:
Postal Address :	العنوان البريدي:
Tel: Fax: E-Mail:	الهاتف : الفاكس : العنوان الإلكتروني :
Personal Data : (Attachment of a short CV copy is preferred)	معلومات ذاتيسة: (بسنحسن ارفاق نسخة من السيرة الذاتية مع الطلب)
Signature:	الإمضاء : طريقة الدفع :
☐ Credit Card number : ☐ Master card	Exp. Date
☐ Draft/Money order (payable to the: International Society for Bank details: QNB – Doha/Qatar (US\$ Acct # 0055	History of Islamic Medicine - ISHIM) 5-068990-060 - QR Acct # 0055-068990-001)
For Official Use :	للإستعمال الرسمي :
Date :	التاريخ:
Please send this application to:	الرجاء إرسال الطلب إلى:
Dr.H.A.Hajar Al Bin Ali	د.حجر أحمد حجر البنعلي ص.ب : 5666
P.O.Box : 5666	ص.ب : 5000 الدوحية قطر
Doha – Qatar	فاكس : 4443447 (974)

Fax: (974) 4443447